

NORTH DAKOTA AGING SERVICES

LUNCH MENUS

February 2024





Table of Contents

INTRODUCTION	3
MENU OVERVIEW	4
MENU BEST PRACTICE GUIDE	5
PRINTING RECOMMENDATIONS	6
MENU PACKET	7
WEEKATAGLANCE	8
RECIPES PER MENU ORDER	13
NUTRIENT ANALYSIS	229
MONTHLY NUTRIENT ANALYSIS	
DAILY NUTRIENT ANALYSIS	231
ALTERNATE MEALS AND RECIPES	252
FALL WINTER ALTERNATE MEALS	253
FALL WINTER ALTERNATE MEAL RECIPES	255
SPRING SUMMER ALTERNATE MEALS	
SPRING SUMMERALTERNATE MEAL RECIPES	342
APPENDICIES	
	101

MEAL PATTERNS	
CARBOHYDRATE CONTENT	
MILK ALTERNATIVES	
SUBSTITUTION LISTS	
PRODUCTION GUIDES	446

PLEASE NOTE THAT ALL RECIPES PAGES HAVE THEIR OWN NUMBERING





INTRODUCTION

This menu resource was developed by Dietary Solutions for the North Dakota Department of Health and Human Services, Adult and Aging Services Section under guidelines established by the Older Americans Act (OAA) Nutrition Programs. These menus are designed to be utilized by congregate and home-delivered nutrition program providers to support the goal of reducing hunger and food insecurity, promoting socialization, promoting health and well-being, and delaying adverse health conditions.

Meals approved for this menu provide at least one-third of the recommended Dietary Reference Intakes established by the Food and Nutrition Board of the Institute of Medicine of the National Academy of Sciences and adhere to the 2020-2025 Dietary Guidelines for Americans, issued by the Secretaries of the Departments of Health and Human Services and Agriculture. Adhering to these criteria ensures the meals provided promote good health and meet nutritional needs of the older adults served. Meals are planned to offer a greater variety of vegetables and fruit, whole grains, lean meats/meat alternatives, and low-fat and fat-free dairy while minimizing added sugar and saturated fat. These menus have been created and approved by registered dietitians. Computerbased nutrient analysis has been used to ensure these menus meet nutrient requirements.


These menus are designed to honor preferences of the participants based on feedback solicited from both home-based and congregate meal recipients. Menus are intended to meet ethnic, cultural and food preferences of participants with a focus on the younger 60 plus American while allowing choice in meals served.

Providing healthy meals that are enjoyed and well accepted by the population served are key components of safe and productive living for the Older Americans we serve.

We welcome any feedback including questions, concerns or additional menu and recipe related needs. Contact <u>NDsupport@dietarysolutions.net</u> if we can assist in any way.







MENU OVERVIEW

These menus are based on the 2020-2025 Dietary Guidelines for Americans and Older Americans Act nutrition requirements. Each meal is designed to provide the required 1/3 of the Dietary Reference Intakes (DRIs). This guide details best practices for food purchasing and preparation to ensure the guidelines are met.





Menus Best Practice Guide

Standard Meal Patterns ALL MEALS HAVE BEEN EVALUATED NUTRITIONALLY AND MEET REQUIREMENTS OF OAA NUTRITION GUIDELINES

Meals may be re-ordered as desired throughout the menu cycles

Substitutions must be a like for like item (ex 1oz WG bread for 1oz WG pasta)

Desserts are not on the menu frequently. If you choose to provide a small dessert on occasion it is an optional item and above the nutritional requirements for a reimbursable meal

Beverages				
All meals should offer	8oz milk- to be low-fat (1%) or fat free unflavored			
	8oz Coffee or Tea			
	8oz Water			
Breakfast to include	4oz 100% juice			
	Fruits			
Canned	Purchase in water or juice (preferred), extra light syrup, or			
	light syrup			
Fresh	Fresh fruit may be substituted in place of canned fruit, whole			
	fruit may be used in place of sliced or cubed fruit			
Blends	Fruit cups may be substituted for single fruit (Fresh or canned)			
	Vegetables			
Canned	Purchase with no added salt			
Fresh	Local and seasonal fresh vegetables are preferred and may			
	be used in place of canned or frozen			
Frozen	Preferred over canned			
Blends	Vegetable blends may be substituted for single vegetable or			
	for another vegetable blend			
Salads	Should be made with dark green lettuce selections such as			
	romain, kale, spinach and spring mix. Reduced calorie			
	dressings are preferred			
	Grains			
Portion size	2oz whole grain serving per meal			
Products	Bread, cereal, and pasta served should be whole grain			
	Desserts may not be counted toward a grain serving			
	Meats			
Product	Purchase whole muscle or low-fat products			
	Purchase low sodium processed meat (ex ham, bacon)			
Portion Size	3oz serving size once cooked; may serve over 3oz if needed			
	(example: 4oz chicken breast)			
	Condiments			
Dressings	Serve reduced calorie			
Ketchup, Mustard, etc.	Industry standard products recommended			
Mayo, sour cream	Reduced fat is recommended			





PRINTING RECOMMENDATIONS


This menu document has been put together in a way that eliminates the need for reprinting standard guidelines and resources.

It is recommended that the introduction, menu overview, and menu packet are printed with each menu. This will provide the week at a glance menu, recipes, and nutritional analysis for the menu to be used by staff preparing and serving the menus.

The alternative menu and appendices should be printed at least once and our recommendation is these are kept in one menu manual for staff use at each location. These items will not change with each new menu distributed. This will eliminate the need to print these sections with each new menu.







MENU PACKET

The Menu Packet contains menus, recipes, and nutrient analysis for the menu. Each meal is planned to meet 1/3 of the DRI's and follow guidelines set by the 2020-2025 Dietary Guidelines for Americans.

The menus and recipes should be printed and used by staff preparing and serving the meals.







1% Milk

8 fl. oz

MONDAY	TUESDAY	WEDNESDAY	THURSDAY	FRIDAY	
		LUNCH			
			Ranchers Chicken	3 Oz Beef & Cabbage Bake	1 Cup
			Ginger Whipped Sweet Potatoes	1/2 Cup Wax Beans & Red Peppers	1/2 Cup
January 29th January 30th	January 30th	January 31st	Baby Lima Beans	1/2 Cup Wheat Dinner Roll	1 each
		,	Wheat Bread	2 slice Soft Margarine Cup	1 each
			Soft Margarine Cup	1 each Fruity Tapioca Pudding	1/2 Cup
			Fruit Salad	4 Oz 1% Milk	8 fl. oz

Month Menu February Lunch 2024 - Week 2



MONDAY	TUESDAY	WEDNESDAY	THURSDAY	FRIDAY	
		LUNCH			
Chicken Drumsticks	2 each Eggs Benedict Casserole	1/2 Cup Mexican Meatballs	3 each Tangy Meatloaf	3 Oz LS Vegetable Egg Roll	1 each
Scalloped Potatoes	1/2 Cup Hollandaise Sauce	1 fl. oz Mashed Potatoes	1/2 Cup Potatoes & Onions	1/2 Cup Orange Chicken	3 Oz
Seasoned Green Peas	1/2 Cup Rosemary Potatoes	1/2 Cup Southwest Corn	1/2 Cup Brussels Sprouts	1/2 Cup Garlic Noodles	1/2 Cup
Chilled Mandarin Oranges	1/2 Cup Lemon Walnut Broccoli	1/2 Cup Corn Muffin	1 each Wheat Bread	2 slice Oriental Blend Vegetables	1 Cup
Whole Grain Biscuit	1 each Soft Margarine Cup	1 each Soft Margarine Cup	1 each Soft Margarine Cup	1 each Soft Margarine Cup	1 each
Soft Margarine Cup	1 each Peach Crisp	1/2 Cup Banana	1 each Fresh Whole Pear	1 each Oranges In Whipped Topping	1/2 Cup
1% Milk	8 fl. oz 1% Milk	8 fl. oz 1% Milk	8 fl. oz 1% Milk	8 fl. oz 1% Milk	8 fl. oz



MONDAY	TUESDAY WEDNESDAY THURSDAY		TUESDAY WEDN			FRIDAY			
				PROVIDER CHOICE					
Cheeseburger	1 each	Orange & Avocado Salad	1/2 Cup	Filet Mignon	3 Oz	Herb & Mustard Crusted Pork Loin	3 Oz	House Salad	1 Cup
Dijon Red Potatoes	1/2 Cup	Hawaiian Chicken	3 Oz	Baked Potato	1 each	Potatoes & Onions	1/2 Cup	Supreme Pizza Casserole	1 (3x3)
Squash Medley	1/2 Cup	Lemon Rice Pilaf	1/2 Cup	Asparagus Almondine	1/2 Cup	Brussels Sprouts with Bacon	1/2 Cup	Green Beans Oregano	1/2 Cup
Soft Margarine Cup	1 each	Seasoned Broccoli Florets	1/2 Cup	Garlic Toast	2 slice	Wheat Bread	2 slice	Whole Grain Breadstick	1 each
Fresh Whole Pear	1 each	Soft Margarine Cup	1 each	Soft Margarine Cup	1 each	Soft Margarine Cup	1 each	Choice of Dressing	1 each
1% Milk	8 fl. oz	Chilled Pineapple	1/2 Cup	Sour Cream	1 each	Mandarin Orange	1 each	Soft Margarine Cup	1 each
		1% Milk	8 fl. oz	Cheddar Cheese	2 Oz	1% Milk	8 fl. oz	Apple Whole Fresh	1 each
				Strawberry Cheesecake	1 (2x3)			1% Milk	8 fl. oz
				1% Milk	8 fl. oz				

*Meals labeled as "Provider Choice" are intended to be served on a one time per month basis. Only one labeled meal may be used per month as they vary from the standard

nutritional requirements.

*Meals >/=1400mg Sodium are considered "Provider Choice"

Month Menu February Lunch 2024 - Week 4



MONDAY	TUESDAY	WEDNESDAY	THURSDAY	FRIDAY	
		LUNCH			
Roast Turkey	3 Oz Beef Pie w/Biscuit Topping	1 Cup Tomato Florentine Soup	6 fl. oz Baked Cod w/Garlic Butter	3 Oz BBQ Pork on Bun	1 each
Poultry Gravy	2 fl. oz Escalloped Tomatoes	1/2 Cup Turkey & Swiss Sandwich	1 each Lemon Dill Orzo	1/2 Cup Sweet Potato Waffle Fries	1/2 Cup
Mashed Potatoes	1/2 Cup Whole Grain Breadstick	1 each Broccoli Salad	1/2 Cup Seasoned Zucchini	1 Cup Succotash in Garlic Butter	1/2 Cup
Herbed Green Beans	1/2 Cup Soft Margarine Cup	1 each Lettuce Tomato Onion	1 each Wheat Dinner Roll	1 each Ketchup Packet	1 each
Wheat Bread	2 slice Banana	1 each Saltine Crackers	1 each Soft Margarine Cup	1 each Soft Margarine Cup	1 each
Soft Margarine Cup	1 each 1% Milk	8 fl. oz Chilled Diced Pears	1/2 Cup Fresh Whole Orange	1 whole Heavenly Hash	1/2 Cup
Blushing Pineapple	1/2 Cup	1% Milk	8 fl. oz 1% Milk	8 fl. oz 1% Milk	8 fl. oz
1% Milk	8 fl. oz				

Month Menu February Lunch 2024 - Week 5



MONDAY		TUESDAY		WEDNESDAY		THURSDAY		FRIDAY
				LUNCH		• •		
House Salad	1 Cup	Spinach Cheese Salad	1 Cup	Fried Chicken	3 Oz	Black Bean Cilantro Soup	6 fl. oz	March 1st
Chicken Spaghetti	1 Cup	Beef Stroganoff	3/4 Cup	Parslied Potatoes	1/2 Cup	Crispy Beef Tacos	2 each	March Ist
Italian Vegetable Blend	1/2 Cup	Parslied Noodles	1/2 Cup	Mixed Vegetables	1/2 Cup	Cilantro Rice	1/2 Cup	
Whole Grain Breadstick	1 each	Savory Carrots	1/2 Cup	Wheat Bread	2 slice	Fat Free Sour Cream	1 each	
Soft Margarine Cup	1 each	Wheat Dinner Roll	1 each	Soft Margarine Cup	1 each	Soft Margarine Cup	1 each	
Choice of Dressing	1 each	Choice of Dressing	1 each	Baked Apple	1 each	Saltine Crackers	1 each	
Peach Crisp	1/2 Cup	Soft Margarine Cup	1 each	1% Milk	8 fl. oz	Fresh Grapes	1/2 Cup	
1% Milk	8 fl. oz	Blushing Pineapple	1/2 Cup			1% Milk	8 fl. oz	
		1% Milk	8 fl. oz					





Please note that minor recipe adjustments may need to be made to accommodate individual site production and operational needs. Recipe instructions do not account for flash freezing and use of blast chillers will impact food storage practices. Internal policies and procedures should be followed for flash freezing and blast chiller use.





TABLE OF CONTENTS

Chicken Ranchers Thighs & Drum Bnls (Ranchers Chicken)	10
Potato Sweet Whipped Ginger (Ginger Whipped Sweet Potatoes)	11
Beans Lima Baby f/Frz (Baby Lima Beans)	13
Bread Wheat (Wheat Bread)	14
Margarine Spread Cup PC (Soft Margarine Cup)	15
Salad Fruit RTS (Fruit Salad)	16
Milk 1% 8 flz PC (1% Milk)	17
Beef Cabbage Rice Casserole f/Grd (Beef & Cabbage Bake)	18
Beans Wax w/Red Peppers f/Frz (Wax Beans & Red Peppers)	20
Roll Wheat f/RTB Dough (Wheat Dinner Roll)	21
Margarine Spread Cup PC (Soft Margarine Cup)	22
Pudding Tapioca & Fruit Cocktail (Fruity Tapioca Pudding)	23
Pudding Tapioca f/Inst (Tapioca Pudding)	24
Milk 1% 8 flz PC (1% Milk)	25
Chicken Drumsticks Baked (Chicken Drumsticks)	26
Potato Scalloped Mix w/Sauce (Scalloped Potatoes)	27
Peas Green w/Paprika f/Frz (Seasoned Green Peas)	28

Oranges Mandarin Chilled JcPk Cnd (Chilled Mandarin Oranges)	29
Biscuit Whole Grain Medium RTB (Whole Grain Biscuit)	
Margarine Spread Cup PC (Soft Margarine Cup)	
Milk 1% 8 flz PC (1% Milk)	
Egg Benedict Casserole (Eggs Benedict Casserole)	33
Muffin English WW RTS (WW English Muffin)	35
Sauce Hollandaise Hmd (Hollandaise Sauce)	36
Broccoli Lemon Walnut (Lemon Walnut Broccoli)	38
Potato Wedges Rosemary f/Fresh (Rosemary Potatoes)	40
Margarine Spread Cup PC (Soft Margarine Cup)	42
Crisp Peach Hmd (Peach Crisp)	43
Milk 1% 8 flz PC (1% Milk)	45
Meatballs Mexican w/Sauce (Mexican Meatballs)	46
Potato Mashed Herbed f/Inst (Mashed Potatoes)	48
Corn Southwest * (Southwest Corn)	50
Muffin Corn f/Corn Muffin Mix (Corn Muffin)	
Margarine Spread Cup PC (Soft Margarine Cup)	
Banana Whole Fresh (Banana)	

Milk 1% 8 flz PC (1% Milk)	
Tangy Meatloaf * (Tangy Meatloaf)	
Potato & Onions f/Fresh (Potatoes & Onions)	58
Brussels Sprouts f/Frz (Brussels Sprouts)	
Bread Wheat (Wheat Bread)	61
Margarine Spread Cup PC (Soft Margarine Cup)	
Pear Whole Fresh (Fresh Whole Pear)	63
Milk 1% 8 flz PC (1% Milk)	
Chicken Orange Breast (Orange Chicken)	
Juice Orange f/BIB 6 flz (Orange Juice)	
Noodles Garlic (Garlic Noodles)	68
Vegetable Mix Oriental Blend (Oriental Blend Vegetables)	
Margarine Spread Cup PC (Soft Margarine Cup)	
Oranges Mandarin JcPk w/Whip Topping (Oranges In Whipped Topping)	
Milk 1% 8 flz PC (1% Milk)	
Beef Burger w/Cheese on Bun WW * (Cheeseburger)	
Bun Hamburger White Wheat RTS (Hamburger Bun)	
Potato Red Roasted Dijon f/Fresh (Dijon Red Potatoes)	

Zucchini & Squash Yellow Seasoned f/Frz (Squash Medley)	78
Margarine Spread Cup PC (Soft Margarine Cup)	80
Pear Whole Fresh (Fresh Whole Pear)	81
Milk 1% 8 flz PC (1% Milk)	82
Avocado & Orange Salad w/Dressing (Orange & Avocado Salad)	83
Chicken Hawaiian Thighs (Hawaiian Chicken)	84
Juice Orange f/BIB 6 flz (Orange Juice)	86
Rice Pilaf Lemon w/Ckn Base (Lemon Rice Pilaf)	87
Broccoli f/Fresh (Seasoned Broccoli Florets)	
Margarine Spread Cup PC (Soft Margarine Cup)	90
Pineapple Chunks Chilled JcPk Cnd (Chilled Pineapple)	91
Milk 1% 8 flz PC (1% Milk)	92
Steak Filet Mignon (Filet Mignon)	93
Potato Bkd f/Fresh (Baked Potato)	94
Asparagus Almondine f/Frz (Asparagus Almondine)	95
Garnish Cheese Cheddar (Cheddar Cheese)	97
Margarine Spread Cup PC (Soft Margarine Cup)	98
Cheesecake/Strawberries f/Mix (Strawberry Cheesecake)	99

Milk 1% 8 flz PC (1% Milk)	101
Pork Loin Herb Mustard (Herb & Mustard Crusted Pork Loin)	102
Potato & Onions f/Fresh (Potatoes & Onions)	104
Brussels Sprouts w/Bacon f/Frz (Brussels Sprouts with Bacon)	106
Bread Wheat (Wheat Bread)	107
Margarine Spread Cup PC (Soft Margarine Cup)	108
Orange Mandarin Fresh (Mandarin Orange)	109
Milk 1% 8 flz PC (1% Milk)	110
House Salad * (House Salad)	
Pizza Casserole Supreme (Supreme Pizza Casserole)	112
Sauce Pizza Hmd (Pizza Sauce)	
Green Beans Oregano Frz * (Green Beans Oregano)	
Dressing Italian LoCal PC (LoCal Italian Dressing)	
Margarine Spread Cup PC (Soft Margarine Cup)	
Apple Whole Fresh (Apple Whole Fresh)	119
Milk 1% 8 flz PC (1% Milk)	
Turkey Roast f/Whole BI (Roast Turkey)	
Gravy Poultry Hmd (Poultry Gravy)	122

Potato Mashed Herbed f/Inst (Mashed Potatoes)	124
Green Beans Herb Frz * (Herbed Green Beans)	126
Bread Wheat (Wheat Bread)	128
Margarine Spread Cup PC (Soft Margarine Cup)	129
Pineapple Blushing Chunks f/Cnd (Blushing Pineapple)	130
Milk 1% 8 flz PC (1% Milk)	131
Beef Pie f/Grd w/Biscuit Topping (Beef Pie w/Biscuit Topping)	132
Tomato Escalloped f/Cnd (Escalloped Tomatoes)	134
Margarine Spread Cup PC (Soft Margarine Cup)	136
Banana Whole Fresh (Banana)	137
Milk 1% 8 flz PC (1% Milk)	138
Soup Tomato Florentine Hmd (Tomato Florentine Soup)	139
Seasoning Mix Italian LS Hmd (Italian Seasoning)	141
Turkey Cheese Swiss Sndw Wheat (Turkey & Swiss Sandwich)	142
Bread Wheat (Wheat Bread)	143
Broccoli f/Fresh Salad (Broccoli Salad)	144
Crackers Saltine 2-ct Pkg (Saltine Crackers)	146
Garnish Lettuce Tomato Onion (Lettuce Tomato Onion)	147

Pears Diced f/Cnd (Chilled Diced Pears)	
Milk 1% 8 flz PC (1% Milk)	
Fish Cod w/Garlic Butter Sauce (Baked Cod w/Garlic Butter)	150
Pasta Orzo Lemon Dill (Lemon Dill Orzo)	152
Soup Broth Chicken f/Base (Chicken Broth)	154
Zucchini Seasoned f/Frz (Seasoned Zucchini)	155
Roll Wheat f/RTB Dough (Wheat Dinner Roll)	156
Margarine Spread Cup PC (Soft Margarine Cup)	157
Orange Fresh Whole (Fresh Whole Orange)	158
Milk 1% 8 flz PC (1% Milk)	159
*BBQ Pork on WW Bun (BBQ Pork on Bun)	160
Bun Hamburger White Wheat RTS (Hamburger Bun)	
Potato Sweet Fries Waffle f/Frz (Sweet Potato Waffle Fries)	162
Succotash Sauteed w/Garlic Butter (Succotash in Garlic Butter)	163
Spread Garlic Butter (Garlic Butter Spread)	165
Ketchup PC (Ketchup Packet)	166
Margarine Spread Cup PC (Soft Margarine Cup)	
Fruit Heavenly Hash (Heavenly Hash)	168

Banana Whole Fresh (Banana)	169
Milk 1% 8 flz PC (1% Milk)	170
House Salad * (House Salad)	171
Chicken Spaghetti f/Pulled (Chicken Spaghetti)	172
Vegetable Mix Italian Blend f/Frz (Italian Vegetable Blend)	174
Dressing Italian LoCal PC (LoCal Italian Dressing)	175
Margarine Spread Cup PC (Soft Margarine Cup)	176
Crisp Peach Hmd (Peach Crisp)	177
Milk 1% 8 flz PC (1% Milk)	179
Spinach Salad w/Cheese No Dressing (Spinach Cheese Salad)	180
Egg Boiled Hard Whole RTS (Hard Boiled Egg)	181
Beef Stroganoff f/Cubes (Beef Stroganoff)	182
Noodles Parslied (Parslied Noodles)	184
Carrot Savory f/Frz (Savory Carrots)	186
Roll Wheat f/RTB Dough (Wheat Dinner Roll)	188
Dressing Italian LoCal PC (LoCal Italian Dressing)	189
Margarine Spread Cup PC (Soft Margarine Cup)	190
Pineapple Blushing Chunks f/Cnd (Blushing Pineapple)	191

Milk 1% 8 flz PC (1% Milk)	192
Chicken Pieces Brd Fried RTB Frz (Fried Chicken)	. 193
Potato Sliced Parslied f/Fresh (Parslied Potatoes)	194
Vegetable Mix 4 Blend (Mixed Vegetables)	196
Bread Wheat (Wheat Bread)	197
Margarine Spread Cup PC (Soft Margarine Cup)	198
Apple Baked f/Fresh (Baked Apple)	199
Milk 1% 8 flz PC (1% Milk)	201
Soup Bean Black Cilantro Hmd (Black Bean Cilantro Soup)	202
Beef Taco Crispy (Crispy Beef Tacos)	204
Rice Cilantro No Base (Cilantro Rice)	206
Crackers Saltine 2-ct Pkg (Saltine Crackers)	208
Margarine Spread Cup PC (Soft Margarine Cup)	209
Sour Cream Fat Free PC (Fat Free Sour Cream)	210
Grapes Fresh (Fresh Grapes)	211
Milk 1% 8 flz PC (1% Milk)	212



COOK TIME	СООК ТЕМР	COOK METHOD	SERVING SIZE	ALLERGENS						
40 Min	350.0 °F	Bake	3 Oz	Contains: Chicken, Corn, Garlic, AllergenSulphites, AllergenMilk, AllergenWheat, AllergenEggs, Onion						
NUTRIENTS PER SERVING										
CALC	DRIES	CAR	BOHYDRATES	PROTEIN	TOTAL FAT	CALCIUM	SODIUM			
260	kcal		5 g	20 g	18 g	20 mg	400 mg			

	INGREDIENTS	SERVINGS 10	SERVINGS 25	SERVINGS 50	SERVINGS 100	PREPARATION STEP
1	Chicken, Thigh Bnls Sknls	2 lb 0 Oz	5 lb 1 Oz	10 lb 2 Oz	20 lb 4 Oz	WASH HANDS before beginning preparation. SANITIZE surfaces & equipment. Bake Chicken until tender, for about 10 min. Remove Chicken from oven. Drain off any drinnings and discard
	Chicken, Drumstick Bnls Raw	15 Oz	2 lb 5 Oz	4 lb 11 Oz	drippings and discard. 9 lb 5 Oz	
2	Dressing, Ranch Bulk	Ranch Bulk 1 1/3 Cup 3 1/4 Cup 1 3/4 Qt 3 1/4 Qt Coat Chicken with Dressing. Sprinkle C	Coat Chicken with Dressing. Sprinkle Corn Flake Crumbs over Chicken.			
2	Cereal, Corn Flakes Bulk	1 1/3 Cup	3 1/3 Cup	1 3/4 Qt	3 1/4 Qt	
3						Place back into oven and bake until lightly brown & to *internal temp >165F/74C held for 15 sec.
4						CCP Maintain >140F/60C for only 4 hrs. CCP Cool: Product must reach 140F/60C to 70F/21C within 2 hrs and 70F/21C to 40F/4C within 4 hrs. CCP Reheat: To internal temp of 165F/74C held 15 sec within 1 hr - one time only.

Be Legendary.

Page 1 of 2

solutions

Potato Sweet Whipped Ginger (Ginger Whipped Sweet Potatoes

COOK TIME	COOK METHOD	SERVING SIZE		ALLERGENS							
20 Min	Boil	1/2 Cup	G Contains: Onion, AllergenMilk, Potatoes, Sweet, AllergenSulphites, Garlic, Apples, AllergenSoy								
	NUTRIENTS PER SERVING										
CALOR	CALORIES CARBOHYDRATES			PROTEIN	TOTAL FAT	CALCIUM	SODIUM				
140 ko	cal	27 g		3 g	3 g	50 mg	180 mg				

	INGREDIENTS	SERVINGS 10	SERVINGS 25	SERVINGS 50	SERVINGS 100	INGREDIENT PREP	PREPARATION STEP
1							WASH HANDS before beginning preparation & SANITIZE surfaces & equipment.
2	Potato, Sweet Fresh	2 lb 13 Oz	7 lb	14 lb	28 lb	Peeled & Cubed	Place potatoes in a large pot with enough water to cover them, and bring to a boil. Reduce heat to medium-low, cover, and simmer 15-20 minutes until potatoes are fork tender, or to desired consistency. Drain potatoes, reserving some of the cooking water and set aside.
	Margarine, Solids	2 Tbsp 3 tsp	1/2 Cup	1.0 Cup	1 3/4 Cup		In a large saucepan over medium heat, melt margarine and saute onions until soft, 3-4 minutes. Stir in garlic and ginger, and cook additional 1-2 minutes until fragrant. Remove from heat.
	Onion, Yellow	2 Oz	5 Oz	10 Oz	1 lb 4 Oz	Diced	
3	Garlic, Whole Fresh	1 1/2 tsp	1 Tbsp 1 tsp	2 Tbsp 2 tsp	1/3 Cup	Minced	
	Ginger, Ground	1 1/4 tsp	1 Tbsp	2 Tbsp	1/4 Cup		
4	Salt, lodized	1/4 tsp	1.0 tsp	1 3/4 tsp	1 Tbsp		In a blender or food processor, carefully add cooked potatoes and onion mixture. Blend or process until smooth, adding some of the reserved potato water as needed to help thin the mixture. Season the mixture with the salt, pepper, and vinegar. Process for additional 10 seconds, and serve.

 ∇r

Dakota Potato Sweet Whipped Ginger (Ginger Whipped Sweet Potatoes

	INGREDIENTS	SERVINGS 10	SERVINGS 25	SERVINGS 50	SERVINGS 100	INGREDIENT PREP	PREPARATION STEP
	Pepper, Black Ground	1/4 tsp	1.0 tsp	1 3/4 tsp	1 Tbsp		
	Vinegar, Cider Apple	1 1/2 tsp	1 Tbsp 1 tsp	2 Tbsp 2 tsp	1/3 Cup		
5							CCP Maintain: Product held at >135F/57C Temperature should be taken every 2 hours during holding. *Maintaining at the proper temperature will present no food safety issue; long hot holding times can affect food quality.
6							CCP Cool: Product must reach 135F/57C to 70F/21C within 2 hrs and 70F/21C to 40F/4C within 4 hrs.
7							CCP Reheat: To internal temperature of 165F/74C held for at least 15 seconds.

NORTH

Be Legendary.



COOK METHOD	SERVING SIZE	ALLERGENS						
Steam	1/2 Cup	Contains: Beans/Legumes, AllergenMilk, AllergenSoy						
NUTRIENTS PER SERVING								
CALORIES	CARBOHYDRATES	PROTEIN	TOTAL FAT	CALCIUM	SODIUM			
140 kcal	23 g	7 g	2 g	40 mg	65 mg			

	INGREDIENTS	SERVINGS 10	SERVINGS 25	SERVINGS 50	SERVINGS 100	PREPARATION STEP
	Beans, Lima Baby Frz	2 lb	5 lb	10 lb	20 lb	WASH HANDS before beginning preparation. SANITIZE surfaces & equipment. Steam or boil Vegetables until tender. Add Seasoning and mix well.
1	Margarine, Solids	1 Tbsp 2 tsp	1/4 Cup	1/2 Cup	1 Cup	Steam of boil vegetables until tender. Add Seasoning and mix well.
	Paprika	1/4 tsp	1/2 tsp	1 tsp	2 tsp	
2						CCP Maintain >140F for only 4 hr.
3						CCPCool: Product must reach 140F to 70F within 2 hrs and 70F to 40F within 4 hrs.
4						CCPReheat: To internal temp of 165F held 15 sec within 1 hr - one time only.



SERVIN	NG SIZE	ALLERGENS						
2 sl	lice	GContains: AllergenWheat						
		NUTRIENTS PER SERV	ING					
CALORIES	CARBOHYDRATES	PROTEIN	TOTAL FAT	CALCIUM	SODIUM			
140 kcal	24 g	6 g	2.5 g	75 mg	240 mg			

	INGREDIENTS	SERVINGS 10	SERVINGS 25	SERVINGS 50	SERVINGS 100	PREPARATION STEP
1						WASH HANDS before beginning preparation & SANITIZE surfaces & equipment.
2						Portion according to serving size.



SEF	RVING SIZE	ALLERGENS						
	1 each	Contains: AllergenMilk						
		NUTRIENTS PER SERV	NG					
CALORIES	CARBOHYDRATES	PROTEIN	TOTAL FAT	CALCIUM	SODIUM			
25 kcal	0 g	0 g	3 g	0 mg	35 mg			

	INGREDIENTS	SERVINGS 10	SERVINGS 25	SERVINGS 50	SERVINGS 100	PREPARATION STEP
1						WASH HANDS before beginning preparation & SANITIZE surfaces & equipment.
2						Portion according to serving size.



c	COOK METHOD	SERVING	SIZE	ALLERGENS		
	Chill	4 Oz		None		
		NUTRIENTS PER SERVI	NG			
CALORIES	CARBOHYDRATES	PROTEIN	TOTAL FAT	CALCIUM	SODIUM	
60 kcal	16 g	0 g	0 g	0 mg	15 mg	

	INGREDIENTS	SERVINGS 10	SERVINGS 25	SERVINGS 50	SERVINGS 100	PREPARATION STEP
1						*WASH HANDS before beginning preparation & SANITIZE surfaces & equipment.
2						Serve as desired.
2						CCP - Maintain <40F/4C.



SERVI	NG SIZE	ALLERGENS						
8 f	il. oz	GContains: AllergenMilk						
		NUTRIENTS PER SERV	ING					
CALORIES	CARBOHYDRATES	PROTEIN	TOTAL FAT	CALCIUM	SODIUM			
100 kcal	13 g	9 g	2.5 g	350 mg	110 mg			

	INGREDIENTS	SERVINGS 10	SERVINGS 25	SERVINGS 50	SERVINGS 100	PREPARATION STEP
1						WASH HANDS before beginning preparation & SANITIZE surfaces & equipment.
2						Portion according to serving size.
3						CCP Maintain <40F/4C.



COOK TIME	COOK TEMP	COOK METHOD	SERVING SIZE	ALLERGENS
120 Min	350.0 °F	Bake	1 Cup	Contains: Mushroom, AllergenMilk, Tomato, Beef, Onion, AllergenEggs, AllergenWheat, Rice, Cabbage, AllergenSoy
				NUTRIENTS PER SERVING

		NOTRIENTSTERSERVI			
CALORIES	CARBOHYDRATES	PROTEIN	TOTAL FAT	CALCIUM	SODIUM
300 kcal	20 g	17 g	17 g	75 mg	520 mg

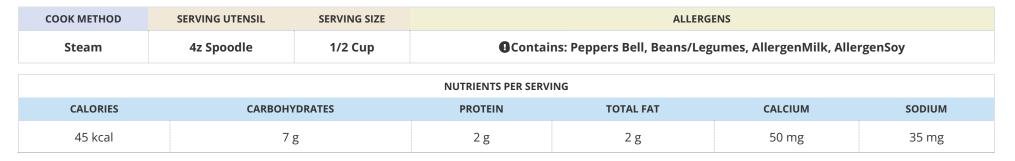
	INGREDIENTS	SERVINGS 10	SERVINGS 25	SERVINGS 50	SERVINGS 100	INGREDIENT PREP	PREPARATION STEP
	Beef, Ground 80- 85/20-15 Raw	2 lb 6 Oz	6 lb	12 lb	24 lb		WASH HANDS before beginning preparation. SANITIZE surfaces & equipment. Mix together Beef, Onions, Rice, Eggs, Salt, Pepper and Water.
	Onion, Yellow	3 Tbsp 1 tsp	1/2 Cup	1 Cup	2 Cup	Minced	
	Rice, White Parboiled	3/4 Cup	2 Cup	1 Qt	2 Qt		
1	Egg, Liquid	3 Tbsp 1 tsp	1/2 Cup	1 Cup	2 Cup		
	Salt, lodized	1.0 tsp	2 tsp	1 Tbsp 2 tsp	3 Tbsp		
	Pepper, Black Ground	1/4 tsp	1/2 tsp	2 tsp 1 tsp 2 tsp			
	Water, Tap	1 1/3 Cup	3 1/4 Cup	1 3/4 Qt	3 1/4 Qt		
2	Cabbage, Green Fresh	1 lb 10 Oz	4 lb	8 lb	16 lb	Shredded	Place 1/2 Cabbage on bottom of steam table pan. Put Meat mixture on top of Cabbage. Put remaining Cabbage on top of Meat mixture.



Beef Cabbage Rice Casserole f/Grd (Beef & Cabbage Bake)

	INGREDIENTS	SERVINGS 10	SERVINGS 25	SERVINGS 50	SERVINGS 100	INGREDIENT PREP	PREPARATION STEP
	Basil, Dried Leaves	1/4 tsp	1/2 tsp	1 tsp	2 tsp		Mix together Tomato Sauce, Mushroom Soup, and Spices. Pour mixture on top of layered Cabbage.
	Oregano, Dry	1/4 tsp	1/2 tsp	1 tsp	2 tsp		top of layered Cabbage.
3	Tomato Sauce, Cnd	3/4 Cup	2 Cup	1 Qt	2 Qt		
	Soup, Cream of Mushroom Cnd Cond	3/4 Cup	2 Cup	1 Qt	2 Qt		
4							Bake 2 hrs to *internal temp 165F/74C for 15 sec.
5							CCP Maintain >140F/60C for only 4 hrs. CCP Cool: Product must reach 140F/60C to 70F/21C within 2 hrs and 70F/21C to 40F/4C within 4 hrs. CCP Reheat: To internal temp of 165F/74C held 15 sec within 1 hr - one time only.





	INGREDIENTS	SERVINGS SERVINGS SERVINGS 10 25 50		SERVINGS 100	PREPARATION STEP						
1						WASH HANDS before beginning preparation & SANITIZE surfaces & equipment.					
	Beans, Wax Frz	2 lb	5 lb	10 lb	20 lb	Steam or boil vegetables until tender. Add seasoning and mix well. NOTE: May substitute 2 #10 cans of Wax Beans for 10# Frozen					
2	Pepper, Red Diced Cnd	1.5 Oz	4 Oz	8 Oz	1 lb	NOTE. May Substitute 2 #10 Cans of Wax Beans for 10# Frozen					
2	Margarine, Solids	1 Tbsp 2 tsp	1/4 Cup	1/2 Cup	1 Cup						
	Paprika	1/4 tsp	1/2 tsp	1 tsp	2 tsp						
3						CCP Maintain >140F/60C; discard unused product.					
4						CCP Cool: Product must reach 140F/60C to 70F/21C within 2 hrs and 70F/21C to 40F/4C within 4 hrs.					
5						CCP Reheat: To internal temperature of 165F/74C held for at least 15 seconds.					

Roll Wheat f/RTB Dough (Wheat Dinner Roll)



СООК ТІМЕ	СООК ТЕМР	COOK-END TEMP	COOK METHOD	METHOD SERVING SIZE		ALLERGENS			
20 Min	350.0 °F	145 °F	Bake	1 each	9	Contains: AllergenWheat, AllergenSoy			
			NUTRIENTS PE	ER SERVING					
CALORIES CARBOHYDRATES P		PROTEIN	τοτΑ	L FAT	CALCIUM	SODIUM			
110 kcal		22 g	4 g	2	g	50 mg	230 mg		

	INGREDIENTS	SERVINGS 10	SERVINGS 25	SERVINGS 50	SERVINGS 100	PREPARATION STEP
1						WASH HANDS before beginning preparation & SANITIZE surfaces & equipment.
2						Prepare product as per package instructions.
3	Roll Dough, Whole Wheat	10 each	25 each	50 each	100 each	Place rolls 2 inches apart on baking sheet and bake at 350F/177C until golden brown.
4						For Milk & Cheese or non-hazardous items: Cook to internal temp of 145F/62C held for 15 sec.
5						CCP Maintain <40F/4C.



SE	RVING SIZE	ALLERGENS						
	1 each	GContains: AllergenMilk						
		NUTRIENTS PER SERV	ING					
CALORIES	CARBOHYDRATES	PROTEIN	TOTAL FAT	CALCIUM	SODIUM			
25 kcal	0 g	0 g	3 g	0 mg	35 mg			

	INGREDIENTS	SERVINGS 10	SERVINGS 25	SERVINGS 50	SERVINGS 100	PREPARATION STEP
1						WASH HANDS before beginning preparation & SANITIZE surfaces & equipment.
2						Portion according to serving size.



COOK METHOD	SERVING SIZE	ALLERGENS						
Chill 1/2 Cup		GContains: Pineapple, AllergenMilk, Peach, Cherry, Pear						
		NUTRIENTS PER SERVI	NG					
CALORIES	CARBOHYDRATES	PROTEIN	TOTAL FAT	CALCIUM	SODIUM			
130 kcal	29 g	3 g 1 g		100 mg	105 mg			

	INGREDIENTS	SERVINGS 10	SERVINGS 25	SERVINGS 50	SERVINGS 100	PREPARATION STEP
1						WASH HANDS before beginning preparation & SANITIZE surfaces & equipment.
2	Fruit Cocktail, JcPk	0.33 no. 10 can	0.83 no. 10 can	1.66 no. 10 can	3.32 no. 10 can	Drain fruit. Put in large bowl.
2	Pudding Tapioca f/Inst	2 1/2 Cup	1 1/2 Qt	3 1/8 Qt	1 Gal 4 Cup	
3						Gently mix pudding with fruit. Refrigerate until time of service.
4						CCP Maintain <40F/4C



СООК МЕТНО	D SERVI	NG SIZE	ALLERGENS			
Mix & Chill	I 1/2	2 Cup	Contains: AllergenMilk			
		NUTRIENTS PER SERV	/ING			
CALORIES	CARBOHYDRATES	PROTEIN	TOTAL FAT	CALCIUM	SODIUM	
170 kcal	33 g	5 g	2.5 g	150 mg	200 mg	

	INGREDIENTS	ITS SERVINGS SERVINGS 10 25		SERVINGS 50	SERVINGS 100	PREPARATION STEP	
1						WASH HANDS before beginning preparation & SANITIZE surfaces & equipment.	
2	Pudding Mix, Tapioca Inst	10 Oz	1 lb 9 Oz	3 lb 2 Oz	6 lb 4 Oz	Pour pudding mix into large mixing bowl.	
3	Milk, 2% Bulk	1 1/4 Qt	3 1/8 Qt	1 Gal 4 Cup	3 Gal 1 Cup	Add milk and mix until thoroughly blended.	
4						Portion 1/2 Cup into individual serving dishes. Chill <40F/4C until set.	
5						CCP Maintain <40F/4C	



SERVI	NG SIZE	ALLERGENS					
8 f	l. oz	GContains: AllergenMilk					
		NUTRIENTS PER SERVI	NG				
CALORIES	CARBOHYDRATES	PROTEIN TOTA		CALCIUM	SODIUM		
100 kcal	13 g	9 g	2.5 g	350 mg	110 mg		

	INGREDIENTS	SERVINGS 10	SERVINGS 25	SERVINGS 50	SERVINGS 100	PREPARATION STEP
1						WASH HANDS before beginning preparation & SANITIZE surfaces & equipment.
2						Portion according to serving size.
3						CCP Maintain <40F/4C.

Chicken Drumsticks Baked (Chicken Drumsticks)

СООК ТІМЕ	СООК ТЕМР	COOK-END TEMP	P COOK METHOD		SERVING SIZE		ALLERGENS	
35 Min	350.0 °F 165 °F		Bake	Bake 2		Cont	tains: Chicken	
			NUTRIENTS PER SERV	ING				
CALORIES	CARBC	OHYDRATES	PROTEIN	TOTAL FAT		CALCIUM	SODIUM	
140 kcal		0 g		4.5 g		20 mg	140 mg	

	INGREDIENTS	SERVINGS 10	SERVINGS 25	SERVINGS 50	SERVINGS 100	PREPARATION STEP
1						WASH HANDS before beginning preparation & SANITIZE surfaces & equipment.
2	Chicken, Drumstick Bnls Raw	20 each	50 each	100 each	200 each	Place chicken on baking sheet, skin side up.
	Paprika	1 1/4 tsp	1 Tbsp	2 Tbsp	1/4 Cup	Sprinkle chicken with spices and bake uncovered, approximately 35 min.
3	Pepper, Black Ground	1 1/4 tsp	1 Tbsp	2 Tbsp	1/4 Cup	
4						For Whole, Cut, or Ground Poultry (e.g., Chicken, Turkey, Duck): Cook to internal temp of 165F/74C held for 15 sec.
5						CCP Maintain: Product held at >135F/57C Temperature should be taken every 2 hours during holding. *Maintaining at the proper temperature will present no food safety issue; long hot holding times can affect food quality.
6						CCP Cool: Product must reach 135F/57C to 70F/21C within 2 hrs and 70F/21C to 40F/4C within 4 hrs.
7						CCP Reheat: To internal temperature of 165F/74C held for at least 15 seconds.

Potato Scalloped Mix w/Sauce (Scalloped Potatoes)

COOK METHOD	COOK METHOD SERVING SIZE		ALLERGENS						
Bake	1/2 Cup	Contains: AllergenMilk, AllergenWheat, Potatoes							
		NUTRIENTS PER SERV	ING						
CALORIES	CARBOHYDRATES	PROTEIN TOTAL FAT		CALCIUM	SODIUM				
90 kcal	20 g	3 g 1 g		20 mg	420 mg				

	INGREDIENTS	SERVINGS 10	SERVINGS 25	SERVINGS 50	SERVINGS 100	PREPARATION STEP
1	Potato, Scalloped Mix w/Sauce	9.5 Oz	1 lb 7 Oz	2 lb 14 Oz	5 lb 12 Oz	WASH HANDS before beginning preparation. SANITIZE surfaces & equipment. Prepare according to package directions. Bake to *internal temp 165F/74C for 15 sec.
2						CCP Maintain >135F/57C. Temperature should be taken every 2 hours during holding.
3						NOTE:*Maintaining at the proper temperature will present no food safety issue; long hot holding times can affect food quality. Refer to local or regional public health regulations for specific times.
4						CCP Cool: Product must reach 140F/60C to 70F/21C within 2 hrs and 70F/21C to 40F/4C within 4 hrs.
5						CCP Reheat: To internal temp of 165F/74C held 15 sec within 2 hrs - one time only.

Peas Green w/Paprika f/Frz (Seasoned Green Peas)



COOK TIME	COOK METHOD	SERVING SIZE	ALLERGENS					
6 Min	Steam	1/2 Cup	Contains: Peas, AllergenMilk, AllergenSoy					
		NUTRIEN	ITS PER SERVING					
CALORIES	CARBOHYDRATE	S PROT	EIN T	OTAL FAT	CALCIUM	SODIUM		
90 kcal	13 g	5 ફ	5	2 g	30 mg	115 mg		

	INGREDIENTS	SERVINGS 10	SERVINGS 25	SERVINGS 50	SERVINGS 100	PREPARATION STEP
1						WASH HANDS before beginning preparation & SANITIZE surfaces & equipment.
	Peas, Green Frz	2 lb	5 lb	10 lb	20 lb	Steam or boil peas until tender. Add seasonings and mix well.
2	Margarine, Solids	1 Tbsp 2 tsp	1/4 Cup	1/2 Cup	1 Cup	
	Paprika	1/2 tsp	1 tsp	2 tsp	1 Tbsp 1 tsp	
3						CCP Maintain: Product held at >135F/57C Temperature should be taken every 2 hours during holding. *Maintaining at the proper temperature will present no food safety issue; long hot holding times can affect food quality.
4						CCP Cool: Product must reach 135F/57C to 70F/21C within 2 hrs and 70F/21C to 40F/4C within 4 hrs.
5						CCP Reheat: To internal temperature of 165F/74C held for at least 15 seconds.

Oranges Mandarin Chilled JcPk Cnd (Chilled Mandarin Oranges)

СООК МЕТНОД	SERVING	UTENSIL	SERVING SIZE	ALLERGENS				
Chill	4z Spo	oodle	1/2 Cup	Contains: Citrus				
	NUTRIENTS PER SERVING							
CALORIES	CARBOHYDRATES	PROTEIN	TOTAL FAT	CALCIUM	SODIUM			
45 kcal	12 g	1 g	0 g	20 mg	10 mg			

Dakota |

Be Legendary.

dietar

solutions

v

Health & Human Services

	INGREDIENTS	SERVINGS 10	SERVINGS 25	SERVINGS 50	SERVINGS 100	INGREDIENT PREP	PREPARATION STEP
1							WASH HANDS before beginning preparation & SANITIZE surfaces & equipment.
2	Orange, Mandarin JcPk	1 1/4 Qt	3 1/8 Qt	1 Gal 4 Cup	3 Gal 1 Cup	Drained	Serve according to portion size.
3							CCP Maintain <40F/4C



COOK-END TEMP	SERVING SIZE	ALLERGENS							
145 °F	1 each	Contains: AllergenMilk, AllergenWheat, AllergenSoy							
		NUTRIENTS PER SERVI	NG						
CALORIES	CARBOHYDRATES	PROTEIN	TOTAL FAT	CALCIUM	SODIUM				
200 kcal	25 g	4 g	9 g	150 mg	330 mg				

	INGREDIENTS	SERVINGS 10	SERVINGS 25	SERVINGS 50	SERVINGS 100	PREPARATION STEP
1						WASH HANDS before beginning preparation & SANITIZE surfaces & equipment.
2						Prepare according to package instruction.
3						CPP-Cook to internal temp of 145F/62C held for 15 sec.
4						Portion according to serving size.



	SERVING SIZE		ALLERGENS			
	1 each			None		
		NUTRIENTS PER SERVI	NG			
CALORIES	CARBOHYDRATES	PROTEIN	TOTAL FAT	CALCIUM	SODIUM	
15 kcal	2 g	0 g	1 g	0 mg	135 mg	

	INGREDIENTS	SERVINGS 10	SERVINGS 25	SERVINGS 50	SERVINGS 100	PREPARATION STEP
1						WASH HANDS before beginning preparation & SANITIZE surfaces & equipment.
2						Portion according to serving size.



SE	RVING SIZE	ALLERGENS					
	1 each	Contains: AllergenMilk					
		NUTRIENTS PER SERV	ING				
CALORIES	CARBOHYDRATES	PROTEIN	TOTAL FAT	CALCIUM	SODIUM		
25 kcal	0 g	0 g	3 g	0 mg	35 mg		

	INGREDIENTS	SERVINGS 10	SERVINGS 25	SERVINGS 50	SERVINGS 100	PREPARATION STEP
1						WASH HANDS before beginning preparation & SANITIZE surfaces & equipment.
2						Portion according to serving size.



SERVI	NG SIZE	ALLERGENS						
8 f	l. oz	GContains: AllergenMilk						
		NUTRIENTS PER SERVI	NG					
CALORIES	CARBOHYDRATES	PROTEIN	TOTAL FAT	CALCIUM	SODIUM			
100 kcal	13 g	9 g	2.5 g	350 mg	110 mg			

	INGREDIENTS	SERVINGS 10	SERVINGS 25	SERVINGS 50	SERVINGS 100	PREPARATION STEP
1						WASH HANDS before beginning preparation & SANITIZE surfaces & equipment.
2						Portion according to serving size.
3						CCP Maintain <40F/4C.

solutions

Dakota |

Be Legendary.

Egg Benedict Casserole (Eggs Benedict Casserole)

COOK	COOK	COOK-END	COOK	SERVING	ALLERGENS
TIME	TEMP	TEMP	METHOD	SIZE	
50 Min	375.0 °F	165 °F	Bake	1/2 Cup	Contains: AllergenWheat, Pork & Products, AllergenMilk, Onion, AllergenSoy, AllergenEggs

		NUTRIENTS PER SERVI	NG		
CALORIES	CARBOHYDRATES	PROTEIN	TOTAL FAT	CALCIUM	SODIUM
150 kcal	14 g	12 g	6 g	150 mg	430 mg

	INGREDIENTS	SERVINGS 10	SERVINGS 25	SERVINGS 50	SERVINGS 100	INGREDIENT PREP	PREPARATION STEP
1							WASH HANDS before beginning preparation & SANITIZE surfaces & equipment.
	Muffin English WW RTS	English WW 5 each 12.5 each 25 each 50 each chopped Canadian bacon. Whisk eggs, m	Split english muffins and cut into 1 inch cubes. Layer on bottom of baking pan. Cover with chopped Canadian bacon. Whisk eggs, milk, and seasonings. Pour egg mixture over english muffins and Canadian bacon. Cover and refrigerate overnight.				
	Bacon, Canadian Ckd	8 Oz	1 lb 4 Oz	2 lb 8 Oz	5 lb	Chopped	
	Egg, Liquid	1 1/3 Cup	3 1/2 Cup	1 3/4 Qt	3 1/2 Qt	Thawed	
2	Milk, 2% Bulk	1 1/4 Cup	3 Cup	1 1/2 Qt	3 Qt		
	Onion, Powder	1/2 tsp	1 1/2 tsp	1 Tbsp	2 Tbsp		
	Paprika	1/4 tsp	1/2 tsp	1 tsp	2 tsp		
	Salt, lodized	1/4 tsp	1/2 tsp	1 tsp	2 tsp		

Egg Benedict Casserole (Eggs Benedict Casserole)

	INGREDIENTS	SERVINGS 10	SERVINGS 25	SERVINGS 50	SERVINGS 100	INGREDIENT PREP	PREPARATION STEP
	Pepper, Black Ground	1/2 tsp	1 tsp	2 tsp	1 Tbsp 1 tsp		
3							Bake casserole covered with foil at 375F/190C for 35 minutes. Remove foil and bake uncovered for additional 15 minutes until center is set.
4							Casseroles & Reheated Leftovers: Cook to internal temp of 165F/74C held for 15 sec.
5							CCP Maintain: Product held at >135F/57C Temperature should be taken every 2 hours during holding. *Maintaining at the proper temperature will present no food safety issue; long hot holding times can affect food quality.
6							CCP Cool: Product must reach 135F/57C to 70F/21C within 2 hrs and 70F/21C to 40F/4C within 4 hrs.
7							CCP Reheat: To internal temperature of 165F/74C held for at least 15 seconds.



COOK METHOD	SERVING SIZE	G SIZE ALLERGENS									
Thaw	1 each		Contains: AllergenSoy, AllergenWheat								
	NUTRIENTS PER SERVING										
CALORIES	CARBOHYDRATES	PROTEIN	TOTAL FAT	CALCIUM	SODIUM						
120 kcal	23 g	5 g	1 g	175 mg	210 mg						

	INGREDIENTS	SERVINGS 10	SERVINGS 25	SERVINGS 50	SERVINGS 100	PREPARATION STEP
1						*WASH HANDS before beginning preparation & SANITIZE surfaces & equipment.
2						Portion according to serving size.



COOK METHOD	SERVING SIZE		ALLERGENS									
Heat	1 fl. oz	Contains: AllergenEggs, AllergenMilk, Citrus, AllergenSoy										
	NUTRIENTS PER SERVING											
CALORIES	CARBOHYDRATES	PROTEIN	TOTAL FAT	CALCIUM	SODIUM							
100 kcal	0 g	3 g	10 g	20 mg	115 mg							

	INGREDIENTS	SERVINGS 10	SERVINGS 25	SERVINGS 50	SERVINGS 100	INGREDIENT PREP	PREPARATION STEP
1							WASH HANDS before beginning preparation & SANITIZE surfaces & equipment.
	Margarine, Solids	1.5 Oz	3 Oz	6.5 Oz	12.5 Oz		Preprep: Separate egg. Reserve the yolks and save whites for another use. Combine margarine, lemon juice and egg yolk. Cook over low flame in double boiler, beating constantly. Do not boil.
2	Juice, Lemon RTS	3 tsp	2 Tbsp 1 tsp	1/3 Cup	2/3 Cup		
	Egg, Shell Large	3.75 each	9.38 each	18.75 each	37.5 each	Separated	
3	Margarine, Solids	1.5 Oz	3 Oz	6.5 Oz	12.5 Oz		When first portion of margarine is melted, add second amount. Continue cooking and beating until mixture is almost the consistency of thick cream sauce.
	Margarine, Solids	1.5 Oz	3 Oz	6.5 Oz	12.5 Oz		Add remaining margarine and heat only until it is melted. Remove from heat. Carefully add salt and cayenne.
4	Salt, Iodized	1/8 tsp	1/4 tsp	1/2 tsp	3/4 tsp		
	Pepper, Cayenne	1/8 tsp	1/4 tsp	1/2 tsp	3/4 tsp		



Sauce Hollandaise Hmd (Hollandaise Sauce)

	INGREDIENTS	SERVINGS 10	SERVINGS 25	SERVINGS 50	SERVINGS 100	INGREDIENT PREP	PREPARATION STEP
5							Note: If mixture curdles, add a Tsp of ice water at a time, beating constantly. If more than one cup is made, the danger of curdling is greater.
6							CCP Maintain: Product held at >135F/57C Temperature should be taken every 2 hours during holding. *Maintaining at the proper temperature will present no food safety issue; long hot holding times can affect food quality.
7							CCP Cool: Product must reach 135F/57C to 70F/21C within 2 hrs and 70F/21C to 40F/4C within 4 hrs.
8							CCP Reheat: To internal temperature of 165F/74C held for at least 15 seconds.

Broccoli Lemon Walnut (Lemon Walnut Broccoli)

СООК ТЕМР	COOK METHOD	SERVING SIZE	ALLERGENS									
0.0 °F	°F Steam 1/2 Cup		Contains: Broccoli, AllergenTreeNuts, AllergenMilk, Citrus, AllergenSoy									
	NUTRIENTS PER SERVING											
CALORIES	CALORIES CARBOHYDRATES PROTEIN TOTAL FAT CALCIUM SODIUM											
90 kcal		10 g	5 g	4.5 g	75 mg	160 mg						

	INGREDIENTS	SERVINGS 10	SERVINGS 25	SERVINGS 50	SERVINGS 100	INGREDIENT PREP	PREPARATION STEP
1							WASH HANDS before beginning preparation & SANITIZE surfaces & equipment.
2	Margarine, Solids	1 Tbsp 2 tsp	1/4 Cup	1/2 Cup	1 Cup		Heat margarine until melted. Add nuts and cook, stirring constantly, until margarine turns brown, about 1-2 minutes.
	Nuts, Walnuts	1/3 Cup	3/4 Cup	1 2/3 Cup	3 1/4 Cup		
	Lemon, Zest	2 tsp	2 Tbsp	1/4 Cup	up 1/2 Cup Grated Stir in seasonings,	Stir in seasonings, lemon zest and juice.	
	Juice, Lemon RTS	1/4 Cup	2/3 Cup	1 1/3 Cup	2 3/4 Cup		
3	Salt, lodized	1/2 tsp	1 tsp	2 tsp	1 Tbsp 1 tsp		
	Pepper, Black Ground	1/2 tsp	1 tsp	2 tsp	1 Tbsp 1 tsp		
4	Broccoli, Florets Fresh	2 lb 13 Oz	7 lb 1 Oz	14 lb 2 Oz	28 lb 4 Oz		Steam broccoli until tender. Toss in nut mixture until evenly coated.



Broccoli Lemon Walnut (Lemon Walnut Broccoli)

	INGREDIENTS	SERVINGS 10	SERVINGS 25	SERVINGS 50	SERVINGS 100	INGREDIENT PREP	PREPARATION STEP
5							CCP Maintain: Product held at >135F/57C Temperature should be taken every 2 hours during holding. *Maintaining at the proper temperature will present no food safety issue; long hot holding times can affect food quality.
6							CCP Cool: Product must reach 135F/57C to 70F/21C within 2 hrs and 70F/21C to 40F/4C within 4 hrs.
7							CCP Reheat: To internal temperature of 165F/74C held for at least 15 seconds.

solutions

Potato Wedges Rosemary f/Fresh (Rosemary Potatoes)

COOK TIME	СООК ТЕМР	COOK TEMP COOK METHOD		SIL SERVING SI	ZE A	LLERGENS					
35 Min	400.0 °F	Roast	4z Spoodle	1/2 Cup	Cont	tains: Potatoes					
	NUTRIENTS PER SERVING										
CALORIES	CALORIES CARBOHYDRATES PROTEIN TOTAL FAT CALCIUM SODIUM										
170 kcal		30 g	3 g	4.5 g	20 mg	150 mg					

NORTH Dakota

Be Legendary.

Health & Human Services

	INGREDIENTS	SERVINGS 10	SERVINGS 25	SERVINGS 50	SERVINGS 100	INGREDIENT PREP	PREPARATION STEP
1	Potato, Russet/Baking Fresh	3 lb	7 lb 8 Oz	15 lb	30 lb	Cut into Wedges	WASH HANDS before beginning preparation & SANITIZE surfaces & equipment.
2	Oil, Vegetable	3 Tbsp 1 tsp	1/2 Cup	1 Cup	2 Cup		Wash & peel potatoes. Cut into pieces approximately 2 inches in size. (Pre-peeled and wedged potatoes may also be used.) Place potatoes in bowl.
	Salt, Iodized	1/2 tsp	1 1/2 tsp	1 Tbsp	2 Tbsp		Pour oil over potatoes. Stir to coat. Drain excess oil from potatoes.
3	Pepper, Black Ground	1/2 tsp	1 1/2 tsp	1 Tbsp	2 Tbsp		
	Rosemary, Dried Whole	2 tsp	2 Tbsp	1/4 Cup	1/2 Cup		
4							Spread potatoes in a single layer on oiled baking sheets. Combine salt, pepper and rosemary. Sprinkle a light coat of mixture over potatoes. Roast potatoes until tender & golden brown.
5							CCP Maintain: Product held at >135F/57C Temperature should be taken every 2 hours during holding. *Maintaining at the proper temperature will present no food safety issue; long hot holding times can affect food quality.





		within 4 hrs.
		CCP Reheat: To internal temperature of 165F/74C held for at least 15 seconds.

INGREDIENTS

6

7

11

e

solutions



SE	RVING SIZE	ALLERGENS					
	1 each	Contains: AllergenMilk					
		NUTRIENTS PER SERV	ING				
CALORIES	CARBOHYDRATES	PROTEIN	TOTAL FAT	CALCIUM	SODIUM		
25 kcal	0 g	0 g	3 g	0 mg	35 mg		

	INGREDIENTS	SERVINGS 10	SERVINGS 25	SERVINGS 50	SERVINGS 100	PREPARATION STEP
1						WASH HANDS before beginning preparation & SANITIZE surfaces & equipment.
2						Portion according to serving size.



COOK TIME	COOK TEMP	COOK METHOD	SERVING SIZE	ALLERGENS						
45 Min	350.0 °F	Bake	1/2 Cup	Contains: AllergenWheat, Corn, Citrus, AllergenMilk, Peach, AllergenSoy, Cinnamon						
				NUTRIENTS PER SERV	ING					
CALOR	CALORIES		DRATES	PROTEIN	TOTAL FAT	CALCIUM	SODIUM			
240 k	240 kcal 47 g		g	3 g	6 g	30 mg	60 mg			

	INGREDIENTS	SERVINGS 10	SERVINGS 25	SERVINGS 50	SERVINGS 100	INGREDIENT PREP	PREPARATION STEP
1							WASH HANDS before beginning preparation & SANITIZE surfaces & equipment.
2	Juice, Lemon RTS	1 3/4 tsp	1 Tbsp 2 tsp	3 Tbsp	1/3 Cup		Preprep: Drain fruit, reserving juice. Heat juices to boiling.
2	Peaches, Sliced JcPk	1 1/2 Qt	3 3/4 Qt	1 Gal 5 Cup	3 Gal 5 Cup	Drained	
3	Cornstarch	3 Tbsp 2 tsp	1/2 Cup	1 1/8 Cup	2 1/4 Cup		Mix cornstarch and water until smooth. Add to hot juice while stirring briskly with a wire whip. Cook until thickened.
	Water, Tap	1/3 Cup	3/4 Cup	1 1/2 Cup	3 Cup		
4	Sugar, Granulated Bulk	2/3 Cup	1 1/2 Cup	3 1/8 Cup	1 1/2 Qt		Add sugar. Bring to boiling point.
5							Add drained fruit. Mix carefully. Cool. Pour into greased baking pan(s).
6	Margarine, Solids	1/3 Cup	3/4 Cup	1 1/2 Cup	3 1/8 Cup		Combine remaining ingredients in a bowl and mix until crumbly. Spread evenly over fruit.

Page 2 of 2 dietary NORTH Dakota Health & Human Services Be Legendary solutions

Crisp Peach Hmd (Peach Crisp)

	INGREDIENTS	SERVINGS 10	SERVINGS 25	SERVINGS 50	SERVINGS 100	INGREDIENT PREP	PREPARATION STEP
	Flour, All Purpose	1/3 Cup	3/4 Cup	1 1/2 Cup	3 1/8 Cup		
	Sugar, Brown Light	1/3 Cup	3/4 Cup	1 1/2 Cup	3 1/8 Cup		
	Cinnamon, Ground	1 1/2 tsp	1 Tbsp 1 tsp	2 Tbsp 2 tsp	1/3 Cup		
	Cereal, Oatmeal Quick	2/3 Cup	1 1/2 Cup	3 1/8 Cup	1 1/2 Qt		
7							Bake at 350F/177C for 45 mins, checking periodically to avoid excess browning.
8							CCP Maintain: Product held at >135F/57C Temperature should be taken every 2 hours during holding. *Maintaining at the proper temperature will present no food safety issue; long hot holding times can affect food quality.
9							CCP Cool: Product must reach 135F/57C to 70F/21C within 2 hrs and 70F/21C to 40F/4C within 4 hrs.
10							CCP Reheat: To internal temperature of 165F/74C held for at least 15 seconds.



SERVI	NG SIZE	ALLERGENS							
8 f	il. oz	GContains: AllergenMilk							
		NUTRIENTS PER SERVI	NG						
CALORIES	CARBOHYDRATES	PROTEIN	TOTAL FAT	CALCIUM	SODIUM				
100 kcal	13 g	9 g	2.5 g	350 mg	110 mg				

	INGREDIENTS	SERVINGS 10	SERVINGS 25	SERVINGS 50	SERVINGS 100	PREPARATION STEP
1						WASH HANDS before beginning preparation & SANITIZE surfaces & equipment.
2						Portion according to serving size.
3						CCP Maintain <40F/4C.

COOK	COOK	COOK	SERVING	ALLERGENS
TIME	TEMP	METHOD	SIZE	
90 Min	300.0 °F	Bake	3 each	Contains: Peppers Bell, Tomato, Beef, Onion, AllergenEggs, AllergenMilk, AllergenSoy, AllergenWheat, Garlic

		NUTRIENTS PER SERVI	NG		
CALORIES	CARBOHYDRATES	PROTEIN	TOTAL FAT	CALCIUM	SODIUM
230 kcal	9 g	15 g	15 g	75 mg	350 mg

	INGREDIENTS	SERVINGS 10	SERVINGS 25	SERVINGS 50	SERVINGS 100	INGREDIENT PREP	PREPARATION STEP
	Beef, Ground 80- 85/20-15 Raw	2 lb	5 lb	10 lb	20 lb		WASH HANDS before beginning preparation. SANITIZE surfaces & equipment. Preprep: Mince first portion Onion. Mix together ground Beef, Bread Crumbs, Milk, Onions and seasonings until well blended. Do not overmix.
	Bread Crumbs, Plain	2/3 Cup	1 1/2 Cup	3 Cup	1 1/2 Qt		Shape into 1 1/2 oz balls using a level #24 scoop. Place on sheet pan and bake. Bake 325F to *internal temp >165F for 15 sec.
	Milk, 2% Bulk	3/4 Cup	2 Cup	1 Qt	2 Qt		
1	Egg, Liquid	4.8 fl. oz	12 fl. oz	24 fl. oz	48 fl. oz		
	Salt, lodized	1/2 tsp	1 1/2 tsp	1 Tbsp	2 Tbsp		
	Onion, Yellow	3 Tbsp 1 tsp	1/2 Cup	1 Cup	2 Cup	Chopped Fine	
	Pepper, Black Ground	1/4 tsp	1/2 tsp	1 tsp	2 tsp		
2	Pepper, Green Diced Cnd		1/2 Cup	1 Cup	2 Cup	Chopped	Combine Onion, Peppers,Tomatoes and spices in blender; blend until smooth. Add water. Heat to 165F held 15 secs. Add Meat Balls to Sauce. Serve Meatballs with sauce.
2	Tomato, Diced Cnd	3/4 Cup	2 Cup	1 Qt	2 Qt		



Meatballs Mexican w/Sauce (Mexican Meatballs)

	INGREDIENTS	SERVINGS 10	SERVINGS 25	SERVINGS 50	SERVINGS 100	INGREDIENT PREP	PREPARATION STEP
	Cumin, Ground	1/4 tsp	1/2 tsp	1 tsp	2 tsp		
	Garlic, Powder	1/8 tsp	1/4 tsp	1/2 tsp	1 tsp		
	Chili Powder, Mild	1/8 tsp	1/4 tsp	1/2 tsp	1 tsp		
	Water, Tap	1/3 Cup	3/4 Cup	1 1/2 Cup	3 Cup		
	Onion, Yellow	1 each	2.5 each	5 each	10 each	Chopped	
3							CCP Maintain: >140F or higher for only 4 hrs.
4							CCP Cool: Product must reach 140F to 70F within 2 hrs and 70F to 40F within 4 hrs.
5							CCP Reheat: To internal temp of >165F for at least 15 sec within 1 hr - one time only.



Potato Mashed Herbed f/Inst (Mashed Potatoes)

	СООК МЕТНОД	SERVING	SIZE				ALLERGENS						
	Make	1/2 Cu	qr		Contains: Potatoes, AllergenSoy, AllergenMilk, Garlic								
					NUTRIENTS PER SERVING								
	CALORIES	CARBO	HYDRATES	PROTEIN			TOTAL FAT	CALCIUM	SODIUM				
	110 kcal	al 24 g			3 ٤	5	1.5 g	20 mg	125 mg				
	INGREDIENTS	SERVINGS 10	SERVINGS 25	SERVINGS 50	SERVINGS 100	INGREDIENT PREP	PREPARATION STEP						
1	Water, Tap	3.0 Cup	1 3/4 Qt	3 1/2 Qt	1 Gal 5 Cup	Boiled	WASH HANDS before beg equipment. Heat Water to boil.	ginning preparation. SANIT	IZE surfaces &				
2	Potato, Mashed Granules Milk Free	9.5 Oz	1 lb 8 Oz	3 lb	6 lb		Add Potato Flakes. Stir co	onstantly using wire whip.					
	Margarine, Solids	0.5 Oz	1.5 Oz	2.5 Oz	5 Oz		Add Seasonings.						
	Salt, lodized	1/2 tsp	1 tsp	2 tsp	1 Tbsp 1 tsp								
3	Garlic, Powder	1/2 tsp	1 1/2 tsp	1 Tbsp	2 Tbsp								
	Rosemary, Dried Whole	1 1/4 tsp	1 Tbsp	2 Tbsp	1/4 Cup								
	Thyme, Dried Leaves	1/2 tsp	1 tsp	2 tsp	1 Tbsp 1 tsp								
4							CCP Maintain >140F fo	r only 4 hrs.					
5							.CCP Cool: Product mus within 4 hrs.	st reach 140F to 70F withir	1 2 hrs and 70F to 40F				



Potato Mashed Herbed f/Inst (Mashed Potatoes)

	INGREDIENTS	SERVINGS 10	SERVINGS 25	SERVINGS 50	SERVINGS 100	INGREDIENT PREP	PREPARATION STEP
6							CCP Reheat: To internal temp of 165F held 15 sec within 1 hr - one time only.



COOK TIME	COOK METHOD	SERVING UTENSIL	SERVING SIZE	ALLERGENS								
8 Min	Steam	4z Spoodle	1/2 Cup	Contains: Peppers Bell, Corn, AllergenSoy, AllergenMilk								
	NUTRIENTS PER SERVING											
CALORIES	CALORIES CARBOHYDRATES			TOTAL FAT	CALCIUM	SODIUM						
90 kcal	90 kcal 19 g			2.5 g	0 mg	35 mg						

	INGREDIENTS	SERVINGS 10	SERVINGS 25	SERVINGS 50	SERVINGS 100	INGREDIENT PREP	PREPARATION STEP
1							WASH HANDS before beginning preparation & SANITIZE surfaces & equipment.
	Pepper, Red Roasted	1/3 Cup	3/4 Cup	1 1/2 Cup	3 Cup	Minced	Steam or boil vegetables until tender. (Approximately 8-10 minutes) Add margarine and seasonings. *Maintain >135F/57C.
	Corn, Whole Kernel Frz	2 lb	5 lb	10 lb	20 lb		
2	Pepper, Green Fresh	1/3 Cup	1 Cup	2 Cup	1 Qt	Minced	
	Margarine, Solids	1 Tbsp 2 tsp	1/4 Cup	1/2 Cup	1 Cup		
	Chili Powder, Mild	1/4 tsp	1/2 tsp	1 tsp	2 tsp		
	Cumin, Ground	1/8 tsp	1/4 tsp	1/2 tsp	1 tsp		



	INGREDIENTS	SERVINGS 10	SERVINGS 25	SERVINGS 50	SERVINGS 100	INGREDIENT PREP	PREPARATION STEP
3							CCP Maintain: Product held at >135F/57C Temperature should be taken every 2 hours during holding. *Maintaining at the proper temperature will present no food safety issue; long hot holding times can affect food quality.
4							CCP Cool: Product must reach 135F/57C to 70F/21C within 2 hrs and 70F/21C to 40F/4C within 4 hrs.
5							CCP Reheat: To internal temperature of 165F/74C held for at least 15 seconds.



COOK-END TEMP	COOK METHOD	SERVING SIZE	ALLERGENS							
145 °F	Bake	1 each	Contains: AllergenWheat, Corn, AllergenSoy							
NUTRIENTS PER SERVING										
CALORIES	CARBOHYDRATES	PROTEIN	I TOTAL FAT	CALCIUM	SODIUM					
180 kcal	30 g	4 g	5 g	30 mg	360 mg					

	INGREDIENTS	SERVINGS 10	SERVINGS 25	SERVINGS 50	SERVINGS 100	PREPARATION STEP
1						WASH HANDS before beginning preparation & SANITIZE surfaces & equipment.
2	Baking Mix, Corn Muffin	0 lb 15 Oz	2 lb 6 Oz	4 lb 12 Oz	9 lb 8 Oz	Prepare product as per package instructions.
_	Water, Tap	1 1/8 Cup	2 3/4 Cup	1 1/2 Qt	2 3/4 Qt	
3						For Milk & Cheese or non-hazardous items: Cook to internal temp of 145F/62C held for 15 sec.



SE	RVING SIZE	ALLERGENS								
	1 each	Contains: AllergenMilk								
NUTRIENTS PER SERVING										
CALORIES	CARBOHYDRATES	PROTEIN	TOTAL FAT	CALCIUM	SODIUM					
25 kcal	0 g	0 g	3 g	0 mg	35 mg					

	INGREDIENTS	SERVINGS 10	SERVINGS 25	SERVINGS 50	SERVINGS 100	PREPARATION STEP
1						WASH HANDS before beginning preparation & SANITIZE surfaces & equipment.
2						Portion according to serving size.



	SERVING SIZE	ALLERGENS								
	1 each	Q Contains: Bananas								
NUTRIENTS PER SERVING										
CALORIES	CARBOHYDRATES	PROTEIN	TOTAL FAT	CALCIUM	SODIUM					
100 kcal	26 g	2 g	0 g	10 mg	5 mg					

	INGREDIENTS	SERVINGS 10	SERVINGS 25	SERVINGS 50	SERVINGS 100	PREPARATION STEP
1						WASH HANDS before beginning preparation & SANITIZE surfaces & equipment.
2						Portion according to serving size.



SERVI	NG SIZE	ALLERGENS								
8 f	l. oz	GContains: AllergenMilk								
NUTRIENTS PER SERVING										
CALORIES	CARBOHYDRATES	PROTEIN	TOTAL FAT	CALCIUM	SODIUM					
100 kcal	13 g	9 g	2.5 g	350 mg	110 mg					

	INGREDIENTS	SERVINGS 10	SERVINGS 25	SERVINGS 50	SERVINGS 100	PREPARATION STEP
1						WASH HANDS before beginning preparation & SANITIZE surfaces & equipment.
2						Portion according to serving size.
3						CCP Maintain <40F/4C.



Tangy Meatloaf (Tangy Meatloaf)

СООК ТЕМР	COOK-END TEMP	COOK METHOD	SERVING SIZE	ALLERGENS							
325.0 °F	155 °F	Bake	3 Oz	Contains: AllergenMilk, AllergenEggs, Tomato, Beef, Onion, AllergenWheat							
	NUTRIENTS PER SERVING										
CALORIE	CALORIES CARBOHYDRATES			PROTEIN	TOTAL FAT	CALCIUM	SODIUM				
320 kca	320 kcal 12 g			21 g	21 g	75 mg	480 mg				

	INGREDIENTS	SERVINGS 10	SERVINGS 25	SERVINGS 50	SERVINGS 100	INGREDIENT PREP	PREPARATION STEP			
1							WASH HANDS before beginning preparation & SANITIZE surfaces & equipment.			
	Tomato Paste, Cnd	1 Oz	3 Oz	6 Oz	12 Oz		Combine all ingredients in step #2 in bowl and gently mix. Do not over mix.			
	Bread Crumbs, Italian	1 1/4 Cup	3 Cup	1 1/2 Qt	3 Qt		1111.7.			
	Soup Mix, French Onion	0.5 Oz	1 Oz	2 Oz	4 Oz					
2	Onion, Yellow	1 Tbsp 2 tsp	1/4 Cup	1/2 Cup	1 Cup	Chopped Fine				
	Beef, Ground 80-85/20-15 Raw	3 lb	7 lb 8 Oz	15 lb	30 lb					
	Egg, Liquid	1/3 Cup	1 Cup	2 Cup	1 Qt					
	Milk, 2% Bulk	1/3 Cup	1 Cup	2 Cup	1 Qt					



Tangy Meatloaf (Tangy Meatloaf)

	INGREDIENTS	SERVINGS 10	SERVINGS 25	SERVINGS 50	SERVINGS 100	INGREDIENT PREP	PREPARATION STEP
3							Press mixture into loaf pans or form loaves on 18 x 26" baking sheet 22" long and 4" wide. Bake at 325F for 1 1/2 hrs ; For glaze; cook onions in oil until transparent. Add remaining ingredients, mix well and heat until 170F. Serve 2oz over cooked meatloaf.
4							For Ground Meat (Beef, Pork, Veal, Lamb, Fish) and Eggs: Cook to internal temp of 155F/68C held for 17 seconds.
5							Drain fat. Let stand minutes before slicing. Portion into 3 oz slices. Top with 2 oz tangy sauce.
6							CCP Maintain: Product held at >135F/57C Temperature should be taken every 2 hours during holding. *Maintaining at the proper temperature will present no food safety issue; long hot holding times can affect food quality.
7							CCP Cool: Product must reach 135F/57C to 70F/21C within 2 hrs and 70F/21C to 40F/4C within 4 hrs.
8							CCP Reheat: To internal temperature of 165F/74C held for at least 15 seconds.



COOK METHOD	SERVING UTENSIL	SERVING SIZE	ALLERGENS						
Boil	4z Spoodle	1/2 Cup		Contains: Potatoes, AllergenMilk, AllergenSoy, Onion					
		l	NUTRIENTS PER SERV	ING					
CALORIES	CARBOHYDRATE	S	PROTEIN	TOTAL FAT	CALCIUM	SODIUM			
110 kcal	22 g		2 g	2 g	20 mg	170 mg			

	INGREDIENTS	SERVINGS 10	SERVINGS 25	SERVINGS 50	SERVINGS 100	INGREDIENT PREP	PREPARATION STEP	
1							WASH HANDS before beginning preparation & SANITIZE surfaces & equipment.	
2	Potato, Russet/Baking Fresh	2 lb	5 lb	10 lb	20 lb	Peeled & Sliced	Cook potatoes in boiling water until tender. (Pre-peeled and sliced potatoes may be used)	
	Water, Tap	1 1/2 Qt	1 Gal	2 Gal	4 Gal	Boiled		
3	Onion, Yellow	6.5 Oz	1 lb	2 lb	4 lb	Chopped	Cook onions in margarine until tender, without browning.	
	Margarine, Solids	1 Tbsp 2 tsp	1/4 Cup	1/2 Cup	1 Cup	Melted		
	Salt, lodized	1/2 tsp	1 1/2 tsp	1 Tbsp	2 Tbsp		Add cooked potatoes, salt, & pepper to onions. Cook until browned.	
4	Pepper, Black Ground	1/4 tsp	1/2 tsp	1 tsp	2 tsp			
5							CCP Maintain >135F/57C. Temperature should be taken every 2 hours during holding. NOTE: *Maintaining at the proper temperature will present no food safety issue; long hot holding times can affect food quality. Refer to local or regional public health regulations for specific times.	



Potato & Onions f/Fresh (Potatoes & Onions)

	INGREDIENTS	SERVINGS 10	SERVINGS 25	SERVINGS 50	SERVINGS 100	INGREDIENT PREP	PREPARATION STEP
6							CCP Cool: Product must reach 135F/57C to 70F/21C within 2 hrs and 70F/21C to 40F/4C within 4 hrs.
7							CCP Reheat: To internal temp of 165F/74C held 15 sec within 2 hrs - one time only.



COOK TIME	СООК ТЕМР	COOK METHOD	SERVING SIZE	NG SIZE ALLERGENS			
8 Min	0.0 °F	Steam	1/2 Cup	Cont	Contains: AllergenMilk, AllergenSoy		
			NUTRIENTS PER SERVING	G			
CALORIES	CALORIES CARBOHYDRATES			TOTAL FAT	CALCIUM	SODIUM	
50 kcal 8 g		8 g	4 g	2 g	30 mg	30 mg	

	INGREDIENTS	SERVINGS 10	SERVINGS 25	SERVINGS 50	SERVINGS 100	PREPARATION STEP
1						WASH HANDS before beginning preparation & SANITIZE surfaces & equipment.
	Brussels Sprouts, Frz	2 lb	5 lb	10 lb	20 lb	Steam or boil vegetables until tender, approximately 8-10 minutes. Add seasoning and mix well.
2	Margarine, Solids	1 Tbsp 2 tsp	1/4 Cup	1/2 Cup	1 Cup	
	Paprika	1/2 tsp	1 tsp	2 tsp	1 Tbsp 1 tsp	
3						CCP Maintain: Product held at >135F/57C Temperature should be taken every 2 hours during holding. *Maintaining at the proper temperature will present no food safety issue; long hot holding times can affect food quality.
4						CCP Cool: Product must reach 135F/57C to 70F/21C within 2 hrs and 70F/21C to 40F/4C within 4 hrs.
5						CCP Reheat: To internal temperature of 165F/74C held for at least 15 seconds.



SERVIN	IG SIZE	ALLERGENS						
2 sl	lice	Contains: AllergenWheat						
		NUTRIENTS PER SERV	ING					
CALORIES	CARBOHYDRATES	PROTEIN	TOTAL FAT	CALCIUM	SODIUM			
140 kcal	24 g	6 g	2.5 g	75 mg	240 mg			

	INGREDIENTS	SERVINGS 10	SERVINGS 25	SERVINGS 50	SERVINGS 100	PREPARATION STEP
1						WASH HANDS before beginning preparation & SANITIZE surfaces & equipment.
2						Portion according to serving size.



SE	RVING SIZE	ALLERGENS						
	1 each	GContains: AllergenMilk						
		NUTRIENTS PER SERVI	NG					
CALORIES	CARBOHYDRATES	PROTEIN	TOTAL FAT	CALCIUM	SODIUM			
25 kcal	0 g	0 g	3 g	0 mg	35 mg			

	INGREDIENTS	SERVINGS 10	SERVINGS 25	SERVINGS 50	SERVINGS 100	PREPARATION STEP
1						WASH HANDS before beginning preparation & SANITIZE surfaces & equipment.
2						Portion according to serving size.



	SERVING SIZE		ALLERGENS				
	1 each		Contains: Pear				
		NUTRIENTS PER SERV	ING				
CALORIES	CARBOHYDRATES	PROTEIN	TOTAL FAT	CALCIUM	SODIUM		
90 kcal	24 g	1 g	0 g	20 mg	5 mg		

	INGREDIENTS	SERVINGS 10	SERVINGS 25	SERVINGS 50	SERVINGS 100	PREPARATION STEP
1						WASH HANDS before beginning preparation & SANITIZE surfaces & equipment.
2						Portion according to serving size.



SERVI	NG SIZE	ALLERGENS						
8 f	il. oz	Contains: AllergenMilk						
		NUTRIENTS PER SERVI	NG					
CALORIES	CARBOHYDRATES	PROTEIN	TOTAL FAT	CALCIUM	SODIUM			
100 kcal	13 g	9 g	2.5 g	350 mg	110 mg			

	INGREDIENTS	SERVINGS 10	SERVINGS 25	SERVINGS 50	SERVINGS 100	PREPARATION STEP
1						WASH HANDS before beginning preparation & SANITIZE surfaces & equipment.
2						Portion according to serving size.
3						CCP Maintain <40F/4C.



COOK TIME	COOK TIME COOK TEMP COOK METHOD				ALLERGENS	RGENS		
40 Min	350.0 °F Bake 3 Oz G Contains: Chicken, AllergenMilk, Citrus, Allerg				ergenSoy			
			NUTRIENTS	PER SERVING				
CALORIES		CARBOHYDRATES		N TOTAL FAT	CALCIUM	SODIUM		
130 kcal		3 g		4.5 g	10 mg	60 mg		

	INGREDIENTS	SERVINGS 10	SERVINGS 25	SERVINGS 50	SERVINGS 100	INGREDIENT PREP	PREPARATION STEP	
	Juice, Lemon RTS	2 Tbsp	1/3 Cup	2/3 Cup	1 1/4 Cup		WASH HANDS before beginning preparation & SANITIZE surfaces & equipment.	
1	Juice Orange f/BIB 6 flz	3/4 Cup	2 1/8 Cup	1.0 Qt	2 1/8 Qt	Prepared	Combine juices, rind and spice with margarine; mix well. Pour over	
	Orange, Zest	2 Tbsp	1/3 Cup	2/3 Cup	1 1/4 Cup		chicken.	
'	Nutmeg, Ground	1/8 tsp	1/4 tsp	3/4 tsp	1 1/4 tsp			
	Pepper, Black Ground	1/4 tsp	3/4 tsp	1 1/4 tsp	2 1/2 tsp			
	Margarine, Solids	2 Tbsp	1/3 Cup	2/3 Cup	1 1/4 Cup			
2	Chicken, Breast Bnls Sknls Large	2 lb 10 Oz	6 lb 8 Oz	13 lb	26 lb		Place chicken in greased baking pans. Pour sauce over chicken.	
3							Bake to *internal temp >165F for 15 sec ensuring chicken is cooked throughout.	
4							Serve: Pour 3 Tbsp sauce over chicken.	



	INGREDIENTS	SERVINGS 10	SERVINGS 25	SERVINGS 50	SERVINGS 100	INGREDIENT PREP	PREPARATION STEP
5							CCP Maintain >135F/57C. Temperature should be taken every 2 hours during holding. *Maintaining at the proper temperature will present no food safety issue; long hot holding times can affect food quality. Refer to local or regional public health regulations for specific times. CCP Cool: Product must reach 135F/57C to 70F/21C within 2 hrs and 70F/21C to 40F/4C within 4 hrs. CCP Reheat: To internal temp of 165F/74C held 15 sec within 2 hrs - one time only.



соок м	IETHOD	SERVING SIZE		ALLERGENS		
Ма	ke	6 fl. oz		O Contains: Citrus		
		NUTRIENTS PER SERVI	NG			
CALORIES	CARBOHYDRATES	PROTEIN	TOTAL FAT	CALCIUM	SODIUM	
60 kcal	14 g	1 g	0 g	20 mg	10 mg	

	INGREDIENTS	SERVINGS 10	SERVINGS 25	SERVINGS 50	SERVINGS 100	PREPARATION STEP
1						WASH HANDS before beginning preparation & SANITIZE surfaces & equipment.
2	Water, Tap	1 1/2 Qt	3 3/4 Qt	1 Gal 5 Cup	3 Gal 5 Cup	Prepare product as per package instructions.
_	Juice, Orange Conc BIB 4:1	1 1/2 Cup	3 3/4 Cup	2.0 Qt	3 3/4 Qt	
3						+CCP - Serve Chilled <40F/4C.



COOK TIME	COOK METHOD	SERVING SIZE	ALLERGENS							
15 Min	Boil	1/2 Cup	Contains: AllergenWheat, AllergenEggs, AllergenMilk, Garlic, AllergenSoy							
	NUTRIENTS PER SERVING									
CALORIES	CALORIESCARBOHYDRATES120 kcal20 g		PROTEIN	TOTAL FAT	CALCIUM	SODIUM				
120 kcal			4 g	3 g	20 mg	125 mg				

	INGREDIENTS	SERVINGS 10	SERVINGS 25	SERVINGS 50	SERVINGS 100	PREPARATION STEP				
1						WASH HANDS before beginning preparation & SANITIZE surfaces & equipment.				
2	Water, Tap	2 1/2 Qt	1 Gal 3 Cup	3 Gal	6 Gal	Bring water to boil.				
3	Noodles, Egg Dry	9.5 Oz	1 lb 8 Oz	3 lb	6 lb	Add pasta gradually while stirring. Reheat to boiling. Cook uncovered at a fast boil until tender, about 10 min. Stir occasionally to help prevent sticking. Drain well.				
	Margarine, Solids	1 Tbsp 2 tsp	1/4 Cup	1/2 Cup	1 Cup	Stir in margarine and seasonings.				
	Garlic, Powder	1/4 tsp	1/2 tsp	1 tsp	2 tsp					
4	Parsley, Dried	2 tsp	2 Tbsp	1/4 Cup	1/2 Cup					
	Salt, lodized	1/2 tsp	1 tsp	2 tsp	1 Tbsp 1 tsp					
5						CCP Maintain >135F/57C. Temperature should be taken every 2 hours during holding. CCP Cool: Product must reach 140F/60C to 70F/21C within 2 hrs and 70F/21C to 40F/4C within 4 hrs. CCP Reheat: To internal temp of 165F/74C held 15 sec within 2 hrs - one time only.				



Noodles Garlic (Garlic Noodles)

	INGREDIENTS	SERVINGS 10	SERVINGS 25	SERVINGS 50	SERVINGS 100	PREPARATION STEP
6						CCP Maintain: Product held at >135F/57C Temperature should be taken every 2 hours during holding. *Maintaining at the proper temperature will present no food safety issue; long hot holding times can affect food quality.
7						CCP Cool: Product must reach 135F/57C to 70F/21C within 2 hrs and 70F/21C to 40F/4C within 4 hrs.
8						CCP Reheat: To internal temperature of 165F/74C held for at least 15 seconds.



СООК ТЕМР	COOK METHOD SERVING SIZE		ALLERGENS							
0.0 °F	Steam	1 Cup	Contains: Mushroom, Broccoli, AllergenMilk, Peas, Onion, AllergenSoy							
	NUTRIENTS PER SERVING									
CALORIES	С	ARBOHYDRATES	PROTEIN	TOTAL FAT	CALCIUM	SODIUM				
150 kcal		24 g	6 g	4 g	50 mg	95 mg				

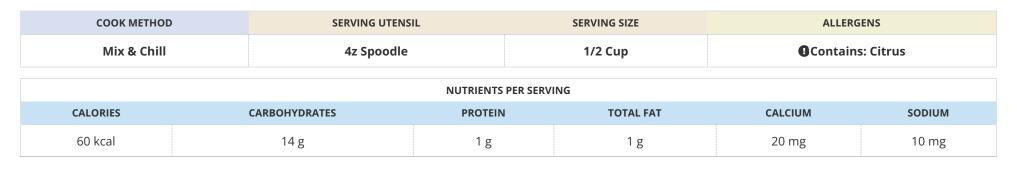
	INGREDIENTS	SERVINGS 10	SERVINGS 25	SERVINGS 50	SERVINGS 100	PREPARATION STEP
1						WASH HANDS before beginning preparation & SANITIZE surfaces & equipment.
	Vegetable Mix, Oriental Frz	4 lb	10 lb	20 lb	40 lb	Steam or boil Vegetables until tender. Add Seasoning and mix well.
2	Margarine, Solids	3 Tbsp 1 tsp	1/2 Cup	1 Cup	2 Cup	
	Ginger, Ground	1/2 tsp	1 tsp	2 tsp	1 Tbsp 1 tsp	
3						CCP Maintain: Product held at >135F/57C Temperature should be taken every 2 hours during holding. *Maintaining at the proper temperature will present no food safety issue; long hot holding times can affect food quality.
4						CCP Cool: Product must reach 135F/57C to 70F/21C within 2 hrs and 70F/21C to 40F/4C within 4 hrs.
5						CCP Reheat: To internal temperature of 165F/74C held for at least 15 seconds.



SE	RVING SIZE	ALLERGENS						
	1 each	GContains: AllergenMilk						
		NUTRIENTS PER SERVI	NG					
CALORIES	CARBOHYDRATES	PROTEIN	TOTAL FAT	CALCIUM	SODIUM			
25 kcal	0 g	0 g	3 g	0 mg	35 mg			

	INGREDIENTS	SERVINGS 10	SERVINGS 25	SERVINGS 50	SERVINGS 100	PREPARATION STEP
1						WASH HANDS before beginning preparation & SANITIZE surfaces & equipment.
2						Portion according to serving size.

Dakota Oranges Mandarin JcPk w/Whip Topping (Oranges In Whipped T



NORTH

Be Legendary.

Health & Human Services

	INGREDIENTS	SERVINGS 10	SERVINGS 25	SERVINGS 50	SERVINGS 100	PREPARATION STEP
1						WASH HANDS before beginning preparation & SANITIZE surfaces & equipment.
2	Orange, Mandarin JcPk	1 1/4 Qt	3 1/4 Qt	1 Gal 4 Cup	3 Gal 2 Cup	Gently fold whipped topping with oranges.
2	Topping, Whip Non-Dairy Bag Frz	2/3 Cup	1 2/3 Cup	3 1/4 Cup	1 3/4 Qt	
3						CCP Maintain <40F/4C



SERVII	NG SIZE	ALLERGENS					
8 f	'l. oz	GContains: AllergenMilk					
		NUTRIENTS PER SERVI	NG				
CALORIES	CARBOHYDRATES	PROTEIN	TOTAL FAT	CALCIUM	SODIUM		
100 kcal	13 g	9 g	2.5 g	350 mg	110 mg		

	INGREDIENTS	SERVINGS 10	SERVINGS 25	SERVINGS 50	SERVINGS 100	PREPARATION STEP
1						WASH HANDS before beginning preparation & SANITIZE surfaces & equipment.
2						Portion according to serving size.
3						CCP Maintain <40F/4C.



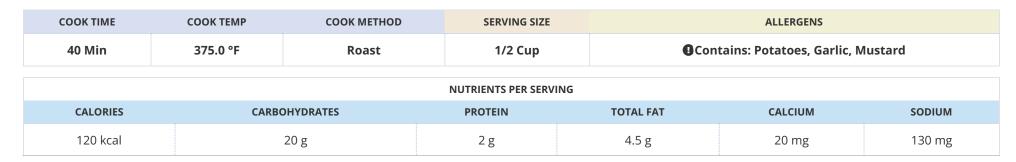
COOK TIME	СООК ТЕМР	COOK METHOD	SERVING SIZE	ALLERGENS							
25 Min	350.0 °F	Bake	1 each	Contains: AllergenWheat, AllergenMilk, Beef							
	NUTRIENTS PER SERVING										
CALORIES	c	ARBOHYDRATES	PROTEIN	TOTAL FAT	CALCIUM	SODIUM					
410 kcal		22 g	24 g	26 g	300 mg	500 mg					

	INGREDIENTS	SERVINGS 10	SERVINGS 25	SERVINGS 50	SERVINGS 100	PREPARATION STEP
1						WASH HANDS before beginning preparation & SANITIZE surfaces & equipment.
2	Beef, Patty 4z Raw	10 each	25 each	50 each	100 each	Place beef patties on sheet pan. Cook to internal temp of 160F/71C held for 15 sec.
(1)	Cheese, American Yellow Sliced	9.5 Oz	1 lb 8 Oz	3 lb	6 lb	Place 1 oz cheese slice on each beef patty and heat only until cheese is melted.
4	Bun Hamburger White Wheat RTS	10 each	25 each	50 each	100 each	Place beef patty with cheese between hamburger bun slices.
5						CCP Maintain: Product held at >135F/57C Temperature should be taken every 2 hours during holding. *Maintaining at the proper temperature will present no food safety issue; long hot holding times can affect food quality.
e						CCP Cool: Product must reach 135F/57C to 70F/21C within 2 hrs and 70F/21C to 40F/4C within 4 hrs.
7						CCP Reheat: To internal temperature of 165F/74C held for at least 15 seconds.



SERV	/ING SIZE	ALLERGENS						
1	each	Contains: AllergenWheat						
		NUTRIENTS PER SERV	ING					
CALORIES	CARBOHYDRATES	PROTEIN	TOTAL FAT	CALCIUM	SODIUM			
120 kcal	19 g	5 g	3 g	75 mg	100 mg			

	INGREDIENTS	SERVINGS 10	SERVINGS 25	SERVINGS 50	SERVINGS 100	PREPARATION STEP
1						*WASH HANDS before beginning preparation & SANITIZE surfaces & equipment.
2						Use as desired.



	INGREDIENTS	SERVINGS 10	SERVINGS 25	SERVINGS 50	SERVINGS 100	INGREDIENT PREP	PREPARATION STEP
	Oil, Olive	3 Tbsp 1 tsp	1/2 Cup	1 Cup	2 Cup		WASH HANDS before beginning preparation & SANITIZE surfaces & equipment.
	Mustard, Dijon	1 Tbsp 2 tsp	1/4 Cup	1/2 Cup	1 Cup		
	Garlic, Whole Fresh	1.0 tsp	3 tsp	1 Tbsp 2 tsp	3 Tbsp 1 tsp	Minced	
1	Thyme, Dried Leaves	3/4 tsp	2 tsp	1 Tbsp 1 tsp	2 Tbsp 2 tsp		
	Rosemary, Dried Whole	1/2 tsp	1 1/8 tsp	2 1/8 tsp	1 Tbsp 1 tsp		
	Salt, lodized	1/2 tsp	1 tsp	2 tsp	1 Tbsp 1 tsp		
	Pepper, Black Ground	3/4 tsp	2 tsp	1 Tbsp 1 tsp	2 Tbsp 2 tsp		

12 Dec 2023 | 3:05 PM



Potato Red Roasted Dijon f/Fresh (Dijon Red Potatoes)

	INGREDIENTS	SERVINGS 10	SERVINGS 25	SERVINGS 50	SERVINGS 100	INGREDIENT PREP	PREPARATION STEP
	Potato, Red Fresh	2 lb 1 Oz	5 lb 3 Oz	10 lb 6 Oz	20 lb 12 Oz	Chopped	
2							In a large bowl, combine oil, mustard, garlic, thyme, rosemary, salt and pepper. Mix thoroughly. Add potatoes and toss to coat. Transfer to roasting pan.
3							Bake at 375F/191C until potatoes are tender.
4							CCP Maintain: Product held at >135F/57C Temperature should be taken every 2 hours during holding. *Maintaining at the proper temperature will present no food safety issue; long hot holding times can affect food quality.
5							CCP Cool: Product must reach 135F/57C to 70F/21C within 2 hrs and 70F/21C to 40F/4C within 4 hrs.
6							CCP Reheat: To internal temperature of 165F/74C held for at least 15 seconds.



COOK METHOD	SERVING SIZE	ALLERGENS								
Steam	1/2 Cup	Contains: Garlic, AllergenMilk, AllergenSoy								
	NUTRIENTS PER SERVING									
CALORIES	CARBOHYDRATES	PROTEIN	TOTAL FAT	CALCIUM	SODIUM					
30 kcal	4 g	2 g	2 g	20 mg	20 mg					

	INGREDIENTS	SERVINGS 10	SERVINGS 25	SERVINGS 50	SERVINGS 100	PREPARATION STEP
1						WASH HANDS before beginning preparation & SANITIZE surfaces & equipment.
2	Squash, Yellow Frz	1 lb	2 lb 8 Oz	5 lb	10 lb	Steam vegetables until tender.
2	Zucchini, Frz	1 lb	2 lb 8 Oz	5 lb	10 lb	
	Margarine, Solids	1 Tbsp 2 tsp	1/4 Cup	1/2 Cup	1 Cup	Pour margarine and seasonings over squash.
3	Oregano, Dry	1/2 tsp	1 tsp	2 tsp	1 Tbsp 1 tsp	
	Garlic, Powder	1/4 tsp	1/2 tsp	1 tsp	2 tsp	
4						CCP Maintain: Product held at >135F/57C Temperature should be taken every 2 hours during holding. *Maintaining at the proper temperature will present no food safety issue; long hot holding times can affect food quality.
5						CCP Cool: Product must reach 135F/57C to 70F/21C within 2 hrs and 70F/21C to 40F/4C within 4 hrs.

Zucchini & Squash Yellow Seasoned f/Frz (Squash Medley)



	INGREDIENTS	SERVINGS 10	SERVINGS 25	SERVINGS 50	SERVINGS 100	PREPARATION STEP
6						CCP Reheat: To internal temperature of 165F/74C held for at least 15 seconds.



SE	RVING SIZE	ALLERGENS						
	1 each	Contains: AllergenMilk						
		NUTRIENTS PER SERVI	NG					
CALORIES	CARBOHYDRATES	PROTEIN	TOTAL FAT	CALCIUM	SODIUM			
25 kcal	0 g	0 g	3 g	0 mg	35 mg			

	INGREDIENTS	SERVINGS 10	SERVINGS 25	SERVINGS 50	SERVINGS 100	PREPARATION STEP
1						WASH HANDS before beginning preparation & SANITIZE surfaces & equipment.
2						Portion according to serving size.



	SERVING SIZE		ALLERGENS					
	1 each		Contains: Pear					
		NUTRIENTS PER SERVI	NG					
CALORIES	CARBOHYDRATES	PROTEIN	TOTAL FAT	CALCIUM	SODIUM			
90 kcal	24 g	1 g	0 g	20 mg	5 mg			

	INGREDIENTS	SERVINGS 10	SERVINGS 25	SERVINGS 50	SERVINGS 100	PREPARATION STEP
1						WASH HANDS before beginning preparation & SANITIZE surfaces & equipment.
2						Portion according to serving size.



SERVI	NG SIZE	ALLERGENS						
8 f	il. oz	Contains: AllergenMilk						
NUTRIENTS PER SERVING								
CALORIES	CARBOHYDRATES	PROTEIN	TOTAL FAT	CALCIUM	SODIUM			
100 kcal	13 g	9 g	2.5 g	350 mg	110 mg			

	INGREDIENTS	SERVINGS 10	SERVINGS 25	SERVINGS 50	SERVINGS 100	PREPARATION STEP
1						WASH HANDS before beginning preparation & SANITIZE surfaces & equipment.
2						Portion according to serving size.
3						CCP Maintain <40F/4C.





	SERVING SIZE		ALLERGENS						
	1/2 Cup		Contains: Citrus						
NUTRIENTS PER SERVING									
CALORIES	CARBOHYDRATES	PROTEIN	TOTAL FAT	CALCIUM	SODIUM				
100 kcal	14 g	2 g	6 g	40 mg	100 mg				

	INGREDIENTS	SERVINGS 10	SERVINGS 25	SERVINGS 50	SERVINGS 100	PREPARATION STEP
1	Lettuce, Iceberg	9.5 Oz	1 lb 8 Oz	3 lb	6 lb	WASH HANDS before beginning preparation. SANITIZE surfaces & equipment. Preprep: Wash and chill Lettuce, separate leaves into liners. Peel and slice Avocado into 10 slices each.
2	Orange Sections Refrigerated	1 lb 5 Oz	3 lb 4 Oz	6 lb 8 Oz	13 lb	Arrange Lettuce Leaves on salad plate. Place 4 Orange sections and 2 Avocado slices on each Lettuce Leaf in attractive manner.
	Avocado, Fresh	2 whole	5 whole	10 whole	20 whole	
3	Dressing, French LoCal Bulk	1/3 Cup	1 Cup	2 Cup	1 Qt	Drizzle 2 Tsp French Dressing on Oranges and Avocados (or serve Dressing in souffle cup on the side). *Maintain <40F.



COOK TIME	COOK TEMP	COOK-END TEMP	COOK METHOD	SERVING UTENSIL	SERVING SIZE		ALLERGENS	
40 Min	350.0 °F	165 °F	Bake	Spatula	3 Oz	Contains: Pineapple, Corn, Alle	Chicken, AllergenMilk, rgenSoy, Citrus	, AllergenWheat,
					NUTRIENTS PE	R SERVING		
CAI	LORIES		CARBOHYDRATES		PROTEIN	TOTAL FAT	CALCIUM	SODIUM

		190 kcal	22 g	17 g	4 g	75 mg	290 mg
--	--	----------	------	------	-----	-------	--------

	INGREDIENTS	SERVINGS 10	SERVINGS 25	SERVINGS 50	SERVINGS 100	INGREDIENT PREP	PREPARATION STEP
1							WASH HANDS before beginning preparation & SANITIZE surfaces & equipment.
	Pineapple, Chunks JcPk	9 Oz	1 lb 6 Oz	2 lb 12 Oz	5 lb 8 Oz		Thaw chicken. Drain approximately half of juice from oranges and pineapple.
2	Orange, Mandarin JcPk	9 Oz	1 lb 6 Oz	2 lb 12 Oz	5 lb 8 Oz		
	Chicken, Thigh Bnls Sknls	10 each	25 each	50 each	100 each		
3	Bread Crumbs, Plain	1 1/3 Cup	3 1/2 Cup	1 3/4 Qt	3 1/2 Qt		Place milk in shallow bowl. Place bread crumbs in another shallow bowl. Dip each chicken piece in milk then in bread crumbs to coat. Place breaded chicken pieces in baking pan. Bake.
	Milk, 2% Bulk	1.0 Cup	2 1/4 Cup	1 1/8 Qt	2 1/4 Qt		
4							For Whole, Cut, or Ground Poultry (e.g., Chicken, Turkey, Duck): Cook to internal temp of 165F/74C held for 15 sec.



Chicken Hawaiian Thighs (Hawaiian Chicken)

	INGREDIENTS	SERVINGS 10	SERVINGS 25	SERVINGS 50	SERVINGS 100	INGREDIENT PREP	PREPARATION STEP
	Basil, Dried Leaves	1/2 tsp	1 1/4 tsp	2 1/2 tsp	1 Tbsp 2 tsp		Prepare Sauce: Stir cornstarch into orange juice and stir until dissolved. Stir in basil. Heat to boiling, then reduce heat and continue cooking for 2 min.
5	Juice Orange f/BIB 6 flz	1 1/3 Cup	3 1/3 Cup	1 3/4 Qt	3 1/4 Qt	Prepared	
	Cornstarch	1 Tbsp 1 tsp	3 Tbsp	1/3 Cup	3/4 Cup		
6	Pepper, Black Ground	1/2 tsp	1 1/4 tsp	2 1/2 tsp	1 Tbsp 2 tsp		Add salt and pepper. Gently stir in oranges and pineapple, including remaining juice. Simmer. Portion 1 piece of chicken with approximately 2 fl oz sauce per serving.
	Salt, Iodized	1/2 tsp	1 tsp	2 tsp	1 Tbsp 1 tsp		
7							CCP Maintain: Product held at >135F/57C Temperature should be taken every 2 hours during holding. *Maintaining at the proper temperature will present no food safety issue; long hot holding times can affect food quality.
8							CCP Cool: Product must reach 135F/57C to 70F/21C within 2 hrs and 70F/21C to 40F/4C within 4 hrs.
9							CCP Reheat: To internal temperature of 165F/74C held for at least 15 seconds.



соок	METHOD	SERVING SIZE		ALLERGENS		
M	ake	6 fl. oz		Contains: Citrus		
		NUTRIENTS PER SE	RVING			
CALORIES	CARBOHYDRATE	S PROTEIN	TOTAL FAT	CALCIUM	SODIUM	
60 kcal	14 g	1 g	0 g	20 mg	10 mg	

	INGREDIENTS	SERVINGS 10	SERVINGS 25	SERVINGS 50	SERVINGS 100	PREPARATION STEP
1						WASH HANDS before beginning preparation & SANITIZE surfaces & equipment.
2	Water, Tap	1 1/2 Qt	3 3/4 Qt	1 Gal 5 Cup	3 Gal 5 Cup	Prepare product as per package instructions.
	Juice, Orange Conc BIB 4:1	1 1/2 Cup	3 3/4 Cup	2.0 Qt	3 3/4 Qt	
3						+CCP - Serve Chilled <40F/4C.



COOK TIME	OOK TIME COOK TEMP COOK METHOD SERVING SIZE		ALLERGENS						
45 Min	350.0 °F	Bake	1/2 Cup	Contains: Garlic, AllergenSoy, AllergenMilk, Chicken, Rice, Citrus, Corn, Onion					
	NUTRIENTS PER SERVING								
CALORI	IES	CARBOHYDR	ATES	PROTEIN	TOTAL FAT	CALCIUM	SODIUM		
140 kc	al	27 g		3 g	2 g	40 mg 60 mg			
							·		

	INGREDIENTS	SERVINGS 10	SERVINGS 25	SERVINGS 50	SERVINGS 100	INGREDIENT PREP	PREPARATION STEP
	Water, Tap	3 1/4 Cup	2 Qt	1 Gal	2 Gal		WASH HANDS before beginning preparation. SANITIZE surfaces & equipment. Combine Water with Base to make Chicken Broth.
1	Base, Chicken Paste LS G-F	2 tsp	1 Tbsp 3 tsp	3 Tbsp 2 tsp	1/2 Cup		Saute Onion in Margarine until Onion begins to soften. Do not brown.
1	Onion, Yellow	2/3 Cup	1 1/2 Cup	3 Cup	1 1/2 Qt	Minced	
	Margarine, Solids	1 Tbsp 2 tsp	1/4 Cup	1/2 Cup	1 Cup		
2	Rice, White Parboiled	1 1/2 Cup	3 3/4 Cup	2.0 Qt	3 3/4 Qt		Add uncooked Rice to Onions and stir over heat until completely coated with the Margarine.
	Pepper, White	1/8 tsp	1/8 tsp	1/4 tsp	1/2 tsp		Add Seasonings, Lemon Zest, Lemon Juice, and prepared Chicken Broth. Stir to combine. Cover tightly.
	Bay Leaf, Whole	0.2 leaf	0.5 leaf	1 leaf	2 leaf		combine. cover lightly.
3	Lemon, Zest	2 Tbsp 1 tsp	1/3 Cup	3/4 Cup	1 1/2 Cup		
	Juice, Lemon RTS	3 Tbsp 1 tsp	1/2 Cup	1 Cup	2 Cup		



Rice Pilaf Lemon w/Ckn Base (Lemon Rice Pilaf)

	INGREDIENTS	SERVINGS 10	SERVINGS 25	SERVINGS 50	SERVINGS 100	INGREDIENT PREP	PREPARATION STEP
4							Bake at 350F for 45 min; or steam uncovered for 30 min. Remove Bay leaf, and stir before serving. *Maintain >140F. Serving 1/2.
5							CCP - Cool: Product must reach 140F to 70F within 2 hrs and 70F to 40F within 4 hrs.
6							CCP - Reheat: To internal temp of 165F held 15 sec within 1 hr - one time only.



COOK TEMP	COOK METHOD	SERVI	NG SIZE	ALLERGENS		
0.0 °F	Blanche	1/2	Сир	Contains: Broccoli		
		NUTRIENTS PER SERV	ING			
CALORIES	CARBOHYDRATES	PROTEIN	TOTAL FAT	CALCIUM	SODIUM	
45 kcal	10 g	4 g	0.5 g	75 mg	150 mg	

	INGREDIENTS	SERVINGS 10	SERVINGS 25	SERVINGS 50	SERVINGS 100	INGREDIENT PREP	PREPARATION STEP
1							WASH HANDS before beginning preparation & SANITIZE surfaces & equipment.
	Water, Tap	1 1/4 Qt	3 Qt	1 Gal 3 Cup	3 Gal		Bring Water to full boil and add Salt. Add Broccoli, cook until soft and tender.
2	Salt, Seasoning	1/2 tsp	1 tsp	2 tsp	1 Tbsp 1 tsp		
	Broccoli, Florets Fresh	3 lb	7 lb 8 Oz	15 lb	30 lb	Chopped	
3							CCP Maintain: Product held at >135F/57C Temperature should be taken every 2 hours during holding. *Maintaining at the proper temperature will present no food safety issue; long hot holding times can affect food quality.
4							CCP Cool: Product must reach 135F/57C to 70F/21C within 2 hrs and 70F/21C to 40F/4C within 4 hrs.
5							CCP Reheat: To internal temperature of 165F/74C held for at least 15 seconds.



SE	RVING SIZE	ALLERGENS						
	1 each	Contains: AllergenMilk						
		NUTRIENTS PER SERV	ING					
CALORIES	CARBOHYDRATES	PROTEIN	TOTAL FAT	CALCIUM	SODIUM			
25 kcal	0 g	0 g	3 g	0 mg	35 mg			

	INGREDIENTS	SERVINGS 10	SERVINGS 25	SERVINGS 50	SERVINGS 100	PREPARATION STEP
1						WASH HANDS before beginning preparation & SANITIZE surfaces & equipment.
2						Portion according to serving size.

Potato Scalloped Mix w/Sauce (Scalloped Potatoes)

COOK METHOD	SERVING SIZE	ALLERGENS						
Bake	1/2 Cup	Contains: AllergenMilk, AllergenWheat, Potatoes						
		NUTRIENTS PER SERV	ING					
CALORIES	CARBOHYDRATES	PROTEIN	TOTAL FAT	CALCIUM	SODIUM			
90 kcal	20 g	3 g	1 g	20 mg	420 mg			

	INGREDIENTS	SERVINGS 10	SERVINGS 25	SERVINGS 50	SERVINGS 100	PREPARATION STEP
1	Potato, Scalloped Mix w/Sauce	9.5 Oz	1 lb 7 Oz	2 lb 14 Oz	5 lb 12 Oz	WASH HANDS before beginning preparation. SANITIZE surfaces & equipment. Prepare according to package directions. Bake to *internal temp 165F/74C for 15 sec.
2						CCP Maintain >135F/57C. Temperature should be taken every 2 hours during holding.
3						NOTE:*Maintaining at the proper temperature will present no food safety issue; long hot holding times can affect food quality. Refer to local or regional public health regulations for specific times.
4						CCP Cool: Product must reach 140F/60C to 70F/21C within 2 hrs and 70F/21C to 40F/4C within 4 hrs.
5						CCP Reheat: To internal temp of 165F/74C held 15 sec within 2 hrs - one time only.



COOK METHOD	SERVING UTENSIL	. SI	RVING SIZE	ALLERGENS	5			
Chill	4z Spoodle		1/2 Cup	Contains: Pineapple				
NUTRIENTS PER SERVING								
CALORIES	CARBOHYDRATES	PROTEIN	TOTAL FAT	CALCIUM	SODIUM			
80 kcal	ical 21 g		0 g	20 mg	5 mg			

	INGREDIENTS	SERVINGS 10	SERVINGS 25	SERVINGS 50	SERVINGS 100	PREPARATION STEP
1						*WASH HANDS before beginning preparation & SANITIZE surfaces & equipment.
2	Pineapple, Chunks JcPk	1 1/4 Qt	3 1/4 Qt	1 Gal 4 Cup	3 Gal 2 Cup	Lightly drain Fruit. Portion using a #10 scoop or 1/2 cup spoodle.
3						Refrigerate until service.
4						CCP Maintain <40F/4C



SERVI	NG SIZE	ALLERGENS					
8 f	il. oz	GContains: AllergenMilk					
NUTRIENTS PER SERVING							
CALORIES	CARBOHYDRATES	PROTEIN	TOTAL FAT	CALCIUM	SODIUM		
100 kcal	13 g	9 g	2.5 g	350 mg	110 mg		

	INGREDIENTS	SERVINGS 10	SERVINGS 25	SERVINGS 50	SERVINGS 100	PREPARATION STEP
1						WASH HANDS before beginning preparation & SANITIZE surfaces & equipment.
2						Portion according to serving size.
3						CCP Maintain <40F/4C.



СООК ТЕМР	COOK METHOD	SERVING SIZE	ALLERGENS				
0.0 °F	Pan Fry	3 Oz	Contains: Beef, AllergenMilk, AllergenSoy				
NUTRIENTS PER SERVING							
CALORIES	CARBOHYDRATES	PROTE	IN TOTAL FAT	CALCIUM	SODIUM		
170 kcal	0 g	26 و	g 7 g	20 mg	190 mg		

	INGREDIENTS	SERVINGS 10	SERVINGS 25	SERVINGS 50	SERVINGS 100	PREPARATION STEP			
	Beef, Steak Filet Mignon	2 lb 6 Oz	5 lb 14 Oz	11 lb 12 Oz	23 lb 8 Oz	WASH HANDS before beginning preparation. SANITIZE surfaces & equipment. Pan Broil: Place Meat on preheated ungreased griddle or heavy fry pan. Cook slowly at moderate temp to *internal temp >155F for 15 sec; turning as necessary. Care should be taken not to puncture Meat. Do no add additional fat or Water. Average cooking time is 12-18 min. Season Meat with Margarine and Spices.			
	Margarine, Solids	1 Tbsp 2 tsp	1/4 Cup	1/2 Cup	1 Cup	Broil: This is a dry heat method, used most successfully for cuts 1-2" thick. Preheat broiler. Place Meat 3-5" from heat. If Meat if frozen, increase distance from heat source. Broil Meat until side closest to heat source is attractively browned and *internal temp >155F for 15 sec is			
1	Pepper, Black Ground	1 1/4 tsp	1 Tbsp	2 Tbsp	1/4 Cup	reached. Turn Meat once during cooking. Season with Margarine and Seasonings.			
	Salt, Iodized	1/2 tsp	1 1/4 tsp	2 1/2 tsp	1 Tbsp 2 tsp				
	Paprika	1/2 tsp	1 1/4 tsp	2 1/2 tsp	1 Tbsp 2 tsp				
2						CCP Maintain >140F for only 4 hrs.			
3						CCP Cool: Product must reach 140F to 70F within 2 hrs and 70F to 40F within 4 hrs.			
4						CCP Reheat: To internal temp of 165F held 15 sec within 1 hr - one time only.			



COOK TIME	СООК ТЕМР	COOK TEMP COOK-END TEMP		IOD SERVING S	IZE A	LLERGENS					
75 Min	375.0 °F	145 °F	Bake	1 each	<pre> !Cont </pre>	ains: Potatoes					
	NUTRIENTS PER SERVING										
CALORIES	CARBO	DHYDRATES	PROTEIN	TOTAL FAT	CALCIUM	SODIUM					
240 kcal		55 g	5 g	1.5 g	20 mg	15 mg					

	INGREDIENTS	SERVINGS 10	SERVINGS 25	SERVINGS 50	SERVINGS 100	PREPARATION STEP
1						WASH HANDS before beginning preparation & SANITIZE surfaces & equipment.
2	Potato, Russet/Baking Fresh	10 each	25 each	50 each	100 each	Scrub potatoes and remove blemishes. Rinse in cold running water.
3	Oil, Vegetable	2 tsp	2 Tbsp	1/4 Cup	1/2 Cup	Rub or brush lightly with oil and place on greased baking pan(s) and bake until tender.
4						For Milk & Cheese or non-hazardous items: Cook to internal temp of 145F/62C held for 15 sec.
5						CCP Maintain: Product held at >135F/57C Temperature should be taken every 2 hours during holding. *Maintaining at the proper temperature will present no food safety issue; long hot holding times can affect food quality.
6						CCP Cool: Product must reach 135F/57C to 70F/21C within 2 hrs and 70F/21C to 40F/4C within 4 hrs.
7						CCP Reheat: To internal temperature of 165F/74C held for at least 15 seconds.



COOK TIME	СООК ТЕМР	COOK METHOD	SERVING SIZE	ALLERGENS								
10 Min	300.0 °F	Steam	1/2 Cup	Con	Contains: Asparagus, AllergenSoy, AllergenMilk, AllergenTreeNuts							
	NUTRIENTS PER SERVING											
CALORIE	CALORIES CARBOHYDRATES				TOTAL FAT	CALCIUM	SODIUM					
60 kcal		3 g		4 g	4.5 g	30 mg	70 mg					

	INGREDIENTS	SERVINGS 10	SERVINGS 25	SERVINGS 50	SERVINGS 100	INGREDIENT PREP	PREPARATION STEP
1							WASH HANDS before beginning preparation & SANITIZE surfaces & equipment.
2	Asparagus, Cuts Frz	2 lb	5 lb	10 lb	20 lb		Steam or boil asparagus until tender and drain.
	Margarine, Solids	1 Tbsp 2 tsp	1/4 Cup	1/2 Cup	1 Cup		Spread nuts on a shallow pan in a thin layer. Bake, stirring occasionally until light brown.
3	Pepper, Black Ground	1/8 tsp	1/4 tsp	1/2 tsp	1 tsp		
	Salt, lodized	1/4 tsp	1/2 tsp	1 tsp	2 tsp		
	Nuts, Almonds Sliced	1.5 Oz	4 Oz	8 Oz	1 lb	Sauteed	
4							Add seasonings and mix lightly. Serve immediately.



	INGREDIENTS	SERVINGS 10	SERVINGS 25	SERVINGS 50	SERVINGS 100	INGREDIENT PREP	PREPARATION STEP
5							CCP Maintain: Product held at >135F/57C Temperature should be taken every 2 hours during holding. *Maintaining at the proper temperature will present no food safety issue; long hot holding times can affect food quality.
6							CCP Cool: Product must reach 135F/57C to 70F/21C within 2 hrs and 70F/21C to 40F/4C within 4 hrs.
7							CCP Reheat: To internal temperature of 165F/74C held for at least 15 seconds.



COOK MET	НОД	SERVING SIZE	ALLERGENS							
Chill		2 Oz	GContains: AllergenMilk							
	NUTRIENTS PER SERVING									
CALORIES	CARBOHYDRATES	PROTEIN	TOTAL FAT	CALCIUM	SODIUM					
230 kcal	2 g	13 g	19 g	450 mg	380 mg					

	INGREDIENTS	SERVINGS 10	SERVINGS 25	SERVINGS 50	SERVINGS 100	INGREDIENT PREP	PREPARATION STEP
1							WASH HANDS before beginning preparation & SANITIZE surfaces & equipment.
2	Cheese, Cheddar Shredded	1 lb 4 Oz	3 lb 2 Oz	6 lb 4 Oz	12 lb 8 Oz	Shredded	Separate cheese into 2oz portions.
(1)							CCP Maintain <40F/4C



SE	RVING SIZE	ALLERGENS							
	1 each	GContains: AllergenMilk							
	NUTRIENTS PER SERVING								
CALORIES	CARBOHYDRATES	PROTEIN	TOTAL FAT	CALCIUM	SODIUM				
25 kcal	0 g	0 g	3 g	0 mg	35 mg				

	INGREDIENTS	SERVINGS 10	SERVINGS 25	SERVINGS 50	SERVINGS 100	PREPARATION STEP
1						WASH HANDS before beginning preparation & SANITIZE surfaces & equipment.
2						Portion according to serving size.



COOK TIME	COOK TEMP	K TEMP COOK METHOD		SERVING SIZE ALLERGENS								
8 Min	375.0 °F	Bake & Chill	1 (2x3)	Co	Contains: AllergenSoy, AllergenMilk, AllergenWheat, Strawberry							
	NUTRIENTS PER SERVING											
CALORIES	CALORIES CARBOHYDRATES				TOTAL FAT	CALCIUM	SODIUM					
290 kcal		43 g		4 g	12 g	125 mg	340 mg					

	INGREDIENTS	SERVINGS 10	SERVINGS 25	SERVINGS 50	SERVINGS 100	INGREDIENT PREP	PREPARATION STEP
1							WASH HANDS before beginning preparation & SANITIZE surfaces & equipment.
	Cheesecake Mix, No Bake	13.5 Oz	2 lb 1 Oz	4 lb 3 Oz	4 lb 3 Oz 8 lb 5 Oz Prepare cheesecake according to package	Prepare cheesecake according to package directions using milk.	
2	Milk, 2% Bulk	2 1/2 Cup	1 1/2 Qt	3 1/8 Qt	1 Gal 4 Cup		
3	Crumbs, Graham Cracker	1/3 Cup	3/4 Cup	1 1/2 Cup	3 1/8 Cup		Crust: Blend crackers to give fine texture.
4	Margarine, Solids	1/3 Cup	3/4 Cup	1 1/2 Cup	3 1/8 Cup		Cream margarine and sugar into crumbs. Blending well.
4	Sugar, Granulated Bulk	1/3 Cup	3/4 Cup	1 1/2 Cup	3 1/8 Cup		
5	Strawberries, Sliced Unsweetened Frz	11.5 Oz	1 lb 13 Oz	3 lb 10 Oz	7 lb 5 Oz	Thawed	Press mixture firmly against sides and bottoms of pan(s). Make sides 1" high for sheet pan(s). Make sides 1 1/2" high for springfom pan(s).
6							Bake 375F/190C oven for 8 min.
7							Cool before filling. Add filling to cooled crust.
8							Refrigerate completed cheesecake.



Cheesecake/Strawberries f/Mix (Strawberry Cheesecake)

	INGREDIENTS	SERVINGS 10	SERVINGS 25	SERVINGS 50	SERVINGS 100	INGREDIENT PREP	PREPARATION STEP
9							Serve: Ladle 1/4 Cup thawed sliced strawberries on each slice.
10							CCP Maintain <40F/4C



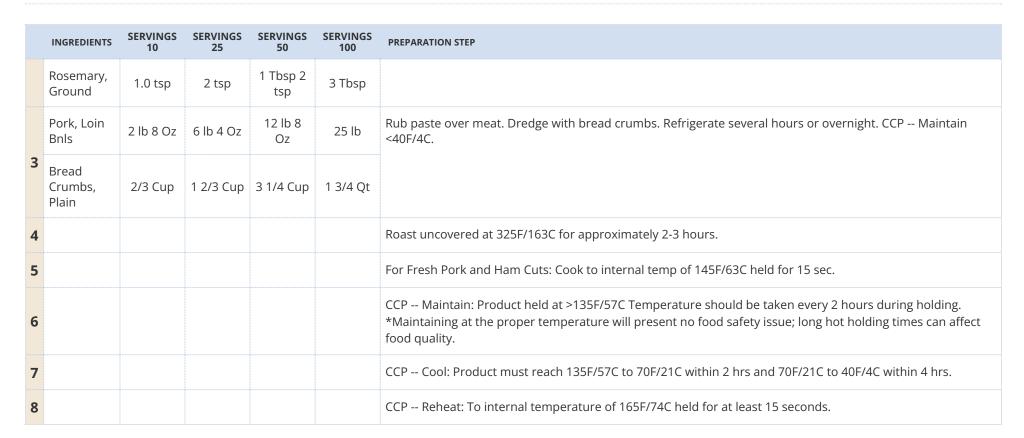
SERVI	NG SIZE	ALLERGENS						
8 f	il. oz	Contains: AllergenMilk						
NUTRIENTS PER SERVING								
CALORIES	CARBOHYDRATES	PROTEIN	TOTAL FAT	CALCIUM	SODIUM			
100 kcal	13 g	9 g	2.5 g	350 mg	110 mg			

	INGREDIENTS	SERVINGS 10	SERVINGS 25	SERVINGS 50	SERVINGS 100	PREPARATION STEP
1						WASH HANDS before beginning preparation & SANITIZE surfaces & equipment.
2						Portion according to serving size.
3						CCP Maintain <40F/4C.



COOK TIME	СООК ТЕМР	COOK-END TEMP	COOK METHOD	SERVING SIZE	ALLERGENS						
150 Min	150 Min 325.0 °F 145 °F Roast		Roast	3 Oz	G Contains: AllergenWheat, Garlic, Mustard, Citrus, Pork & Products						
	NUTRIENTS PER SERVING										
CALOF	CALORIES CARBOHYDRATES			PROTEIN	TOTAL FAT	CALCIUM	SODIUM				
220 k	220 kcal 7 g		18 g	13 g	40 mg	240 mg					

	INGREDIENTS	SERVINGS 10	SERVINGS 25	SERVINGS 50	SERVINGS 100	PREPARATION STEP
1						WASH HANDS before beginning preparation & SANITIZE surfaces & equipment.
	Mustard, Dijon	2 Tbsp 1 tsp	sp 1 tsp 1/3 Cup 3/4 Cup 1 1/2 Cup Combine lemon juice, oil, herbs, seasonings and mustard to	Combine lemon juice, oil, herbs, seasonings and mustard to make a paste.		
	Garlic, Powder	1 1/2 tsp	1 Tbsp 1 tsp	2 Tbsp 2 tsp	1/3 Cup	
	Thyme, Ground	1 1/4 tsp	1 Tbsp	2 Tbsp	1/4 Cup	
2	Pepper, Black Ground	1 1/4 tsp	1 Tbsp	2 Tbsp	1/4 Cup	
	Salt, lodized	1/2 tsp	1 tsp	2 tsp	1 Tbsp 1 tsp	
	Oil, Vegetable	1 Tbsp 2 tsp	1/4 Cup	1/2 Cup	1 Cup	
	Juice, Lemon RTS	1 Tbsp 2 tsp	1/4 Cup	1/2 Cup	1 Cup	



Dakota

Be Legendary

Health & Human Services



COOK METHOD	SERVING UTENSIL	SERVING SIZE		ALLERGENS							
Boil	4z Spoodle	4z Spoodle 1/2 Cup Contains: Potatoes, AllergenMilk, AllergenSoy, Onion				Dnion					
	NUTRIENTS PER SERVING										
CALORIES	CARBOHYDRATE	S	PROTEIN	TOTAL FAT	CALCIUM	SODIUM					
110 kcal	22 g		2 g	2 g	20 mg	170 mg					

	INGREDIENTS	SERVINGS 10	SERVINGS 25	SERVINGS 50	SERVINGS 100	INGREDIENT PREP	PREPARATION STEP
1							WASH HANDS before beginning preparation & SANITIZE surfaces & equipment.
2	Potato, Russet/Baking Fresh	2 lb	5 lb	10 lb	20 lb	Peeled & Sliced	Cook potatoes in boiling water until tender. (Pre-peeled and sliced potatoes may be used)
	Water, Tap	1 1/2 Qt	1 Gal	2 Gal	4 Gal	Boiled	
	Onion, Yellow	6.5 Oz	1 lb	2 lb	4 lb	Chopped	Cook onions in margarine until tender, without browning.
	Margarine, Solids	1 Tbsp 2 tsp	1/4 Cup	1/2 Cup	1 Cup	Melted	
	Salt, lodized	1/2 tsp	1 1/2 tsp	1 Tbsp	2 Tbsp		Add cooked potatoes, salt, & pepper to onions. Cook until browned.
4	Pepper, Black Ground	1/4 tsp	1/2 tsp	1 tsp	2 tsp		
5							CCP Maintain >135F/57C. Temperature should be taken every 2 hours during holding. NOTE: *Maintaining at the proper temperature will present no food safety issue; long hot holding times can affect food quality. Refer to local or regional public health regulations for specific times.



Potato & Onions f/Fresh (Potatoes & Onions)

	INGREDIENTS	SERVINGS 10	SERVINGS 25	SERVINGS 50	SERVINGS 100	INGREDIENT PREP	T PREPARATION STEP	
6							CCP Cool: Product must reach 135F/57C to 70F/21C within 2 hrs and 70F/21C to 40F/4C within 4 hrs.	
7							CCP Reheat: To internal temp of 165F/74C held 15 sec within 2 hrs - one time only.	



СООК МЕТНОД		SERVING SI	SERVING SIZE		ALLERGENS					
Steam		1/2 Cup		Contains: Pork & Products						
	NUTRIENTS PER SERVING									
CALORIES	CARBO	DHYDRATES	PROTEIN		TOTAL FAT	CALCIUM	SODIUM			
50 kcal		8 g	4 g		1.5 g	30 mg	45 mg			

	INGREDIENTS	SERVINGS 10	SERVINGS 25	SERVINGS 50	SERVINGS 100	PREPARATION STEP
1						WASH HANDS before beginning preparation & SANITIZE surfaces & equipment.
	Brussels Sprouts, Frz	2 lb	5 lb	10 lb	20 lb	Dice bacon. Add to skillet and cook until bacon is browned.
2	Paprika	1/2 tsp	1 tsp	2 tsp	1 Tbsp 1 tsp	
	Bacon, Pork 18-26 ct	3 Oz	8 Oz	1 lb	2 lb	
3						Steam or boil Brussels sprouts until tender; drain. Combine bacon and bacon fat, seasoning and vegetables, toss lightly to distribute.
4						CCP Maintain: Product held at >135F/57C Temperature should be taken every 2 hours during holding. *Maintaining at the proper temperature will present no food safety issue; long hot holding times can affect food quality.
5						CCP Cool: Product must reach 135F/57C to 70F/21C within 2 hrs and 70F/21C to 40F/4C within 4 hrs.
6						CCP Reheat: To internal temperature of 165F/74C held for at least 15 seconds.



SERV	ING SIZE		ALLERGENS						
2	slice	GContains: AllergenWheat							
NUTRIENTS PER SERVING									
CALORIES	CARBOHYDRATES	PROTEIN	TOTAL FAT	CALCIUM	SODIUM				
140 kcal	24 g	6 g	2.5 g	75 mg	240 mg				

	INGREDIENTS	SERVINGS 10	SERVINGS 25	SERVINGS 50	SERVINGS 100	PREPARATION STEP
1						WASH HANDS before beginning preparation & SANITIZE surfaces & equipment.
2						Portion according to serving size.



SE	RVING SIZE		ALLERGENS						
	1 each	GContains: AllergenMilk							
	NUTRIENTS PER SERVING								
CALORIES	CARBOHYDRATES	PROTEIN	TOTAL FAT	CALCIUM	SODIUM				
25 kcal	0 g	0 g	3 g	0 mg	35 mg				

	INGREDIENTS	SERVINGS 10	SERVINGS 25	SERVINGS 50	SERVINGS 100	PREPARATION STEP
1						WASH HANDS before beginning preparation & SANITIZE surfaces & equipment.
2						Portion according to serving size.



	SERVING SIZE		ALLERGENS					
	1 each		Contains: Citrus					
		NUTRIENTS PER SERVING	5					
CALORIES	CARBOHYDRATES	PROTEIN	TOTAL FAT	CALCIUM	SODIUM			
40 kcal	11 g	1 g	0 g	40 mg	0 mg			

	INGREDIENTS	SERVINGS 10	SERVINGS 25	SERVINGS 50	SERVINGS 100	PREPARATION STEP
1						WASH HANDS before beginning preparation & SANITIZE surfaces & equipment.
2						Portion according to serving size.



SERVI	NG SIZE	ALLERGENS						
8 f	il. oz	GContains: AllergenMilk						
		NUTRIENTS PER SERVI	NG					
CALORIES	CARBOHYDRATES	PROTEIN	TOTAL FAT	CALCIUM	SODIUM			
100 kcal	13 g	9 g	2.5 g	350 mg	110 mg			

	INGREDIENTS	SERVINGS 10	SERVINGS 25	SERVINGS 50	SERVINGS 100	PREPARATION STEP
1						WASH HANDS before beginning preparation & SANITIZE surfaces & equipment.
2						Portion according to serving size.
3						CCP Maintain <40F/4C.



СООК МЕТНО	D SERVING	SIZE	ALLERGENS				
Chill	1 Cu	p	Contains: Cucumber, Tomato				
		NUTRIENT	S PER SERVING				
CALORIES	DRIES CARBOHYDRATES		N TOTAL FAT	CALCIUM	SODIUM		
25 kcal	25 kcal 6 g		0 g	40 mg	15 mg		

	INGREDIENTS	SERVINGS 10	SERVINGS 25	SERVINGS 50	SERVINGS 100	INGREDIENT PREP	PREPARATION STEP	
	Lettuce, Iceberg	0.8 head	2 head	4 head	8 head	Diced	WASH HANDS before beginning preparation. SANITIZE surfaces & equipment. Place 1cup Lettuce in serving bowl or plate. Top with Tomatoes and Cucumbers.	
1	Lettuce, Romaine Fresh	14.5 Oz	2 lb 4 Oz	4 lb 8 Oz	9 lb	Diced	Frace reup Lettuce in serving bown of place. Top with forhatoes and cucumber	
1	Tomato, Grape Fresh	1 2/3 Cup	1 Qt	2 Qt	1 Gal			
	Cucumber, Fresh	9.5 Oz	1 lb 8 Oz	3 lb	6 lb	Peeled & Sliced		

Pizza Casserole Supreme (Supreme Pizza Casserole)

COOK	COOK	COOK	SERVING	ALLERGENS
TIME	TEMP	METHOD	SIZE	
30 Min	350.0 °F	Bake	1 (3x3)	Contains: AllergenWheat, Pork & Products, Mushroom, AllergenMilk, Tomato, Beef, Peppers Bell, Garlic, Onion

	NUTRIENTS PER SERVING									
CALORIES	CARBOHYDRATES	PROTEIN	TOTAL FAT	CALCIUM	SODIUM					
250 kcal	21 g	14 g	13 g	175 mg	470 mg					

	INGREDIENTS	SERVINGS 10	SERVINGS 25	SERVINGS 50	SERVINGS 100	INGREDIENT PREP	PREPARATION STEP
1							WASH HANDS before beginning preparation & SANITIZE surfaces & equipment.
2	Sauce Pizza Hmd	1 1/2 Cup	3 2/3 Cup	1 3/4 Qt	3 3/4 Qt	Prepared	Prepare pizza sauce as per separate recipe. Keep warm. Maintain >135F/57C.
3	Pasta, Spaghetti Dry	6.5 Oz	1 lb 1 Oz	2 lb 1 Oz	4 lb 3 Oz	Cooked/Drained	Stir spaghetti into boiling Water. Cook 8-10 min until nearly cooked through. Drain well, and set aside. CCP Maintain >135F/57C.
	Sausage, Pork Bulk	13.5 Oz	2 lb 1 Oz	4 lb 3 Oz	8 lb 6 Oz	Cooked & Crumbled	In a large skillet over medium-high heat, cook sausage until lightly browned, 5-8 minutes. Add onion, peppers, mushrooms, and olives. Cook 4-5 minutes until onion is translucent, stirring occasionally.
1	Onion, Yellow	2.5 Oz	6 Oz	12 Oz	1 lb 8 Oz	Chopped	
4	Pepper, Green Fresh	1/2 Cup	1.0 Cup	2 1/8 Cup	1.0 Qt	Chopped	
	Mushrooms, Fresh	1 Oz	2.5 Oz	5.5 Oz	10.5 Oz	Sliced	

Pizza Casserole Supreme (Supreme Pizza Casserole)

	INGREDIENTS	SERVINGS 10	SERVINGS 25	SERVINGS 50	SERVINGS 100	INGREDIENT PREP	PREPARATION STEP
	Olives, Black- Ripe Pieces	3 Tbsp 1 tsp	1/2 Cup	1.0 Cup	2 1/8 Cup		
5	Cheese, Mozzarella Shredded	1 2/3 Cup	1.0 Qt	2 1/8 Qt	1 Gal		Add pizza sauce and spaghetti to the sausage-vegetable mixture, stir to combine well. Remove from heat, and stir in half of the cheese. Spread mixture into baking pan(s).
6	Pepperoni, Sliced	2.5 Oz	6.5 Oz	12.5 Oz	1 lb 9 Oz		Sprinkle remaining cheese over pan(s), and arrange pepperoni evenly over cheese. Bake for 25-30 minutes.
7							To Serve: Cut casserole into approximate 3X3 pieces, and serve.
8							CCP Maintain: Product held at >135F/57C Temperature should be taken every 2 hours during holding. *Maintaining at the proper temperature will present no food safety issue; long hot holding times can affect food quality.
9							CCP Cool: Product must reach 135F/57C to 70F/21C within 2 hrs and 70F/21C to 40F/4C within 4 hrs.
10							CCP Reheat: To internal temperature of 165F/74C held for at least 15 seconds.



COOK TIME	COOK METHOD	SERVING SIZE									
40 Min	Simmer	2 fl. oz	Contains: Onion, Tomato, Garlic								
	NUTRIENTS PER SERVING										
CALORIES	CARBOHYDRATES	PROTEIN	TOTAL FAT	CALCIUM	SODIUM						
35 kcal	8 g	2 g	1 g	20 mg	115 mg						

	INGREDIENTS	SERVINGS 10	SERVINGS 25	SERVINGS 50	SERVINGS 100	INGREDIENT PREP	PREPARATION STEP
1							WASH HANDS before beginning preparation & SANITIZE surfaces & equipment.
2	Onion, Yellow	1/3 Cup	1 Cup	2 Cup	1 Qt	Chopped Fine	Saute onions in oil until transparent.
2	Oil, Vegetable	1 1/4 tsp	1 Tbsp	2 Tbsp	1/4 Cup	p	
	Tomato Paste, Cnd	3/4 Cup	2 Cup	1 Qt	1 Qt 2 Qt		Add remaining ingredients. Bring to boil. Reduce heat & simmer for 30-45 min.
	Juice, Tomato RTS	1 2/3 Cup	1 Qt	2 Qt	1 Gal		
3	Oregano, Dry	1/2 tsp	1 1/2 tsp	1 Tbsp	2 Tbsp		
	Garlic, Powder	1/4 tsp	1/2 tsp	1 tsp	2 tsp		
	Basil, Dried Leaves	1 1/4 tsp	1 Tbsp	2 Tbsp	1/4 Cup		



Sauce Pizza Hmd (Pizza Sauce)

	INGREDIENTS	SERVINGS 10	SERVINGS 25	SERVINGS 50	SERVINGS 100	INGREDIENT PREP	PREPARATION STEP
	Sugar, Granulated Bulk	2 tsp	2 Tbsp	1/4 Cup	1/2 Cup		
	Pepper, Black Ground	1/4 tsp	1/2 tsp	1 tsp	2 tsp		
4							CCP Maintain: Product held at >135F/57C Temperature should be taken every 2 hours during holding. *Maintaining at the proper temperature will present no food safety issue; long hot holding times can affect food quality.
5							CCP Cool: Product must reach 135F/57C to 70F/21C within 2 hrs and 70F/21C to 40F/4C within 4 hrs.
6							CCP Reheat: To internal temperature of 165F/74C held for at least 15 seconds.



COOK METHOD	SERVING SIZE	ALLERGENS						
Steam	1/2 Cup	Contains: AllergenMilk, AllergenSoy, Beans/Legumes						
		NUTRIENTS PER SERV	ING					
CALORIES	CARBOHYDRATES	PROTEIN	TOTAL FAT	CALCIUM	SODIUM			
40 kcal	6 g	2 g	2 g	50 mg	20 mg			

	INGREDIENTS	SERVINGS 10	SERVINGS 25	SERVINGS 50	SERVINGS 100	PREPARATION STEP
1						WASH HANDS before beginning preparation & SANITIZE surfaces & equipment.
2	Green Beans, Cut Frz	2 lb	5 lb	10 lb	20 lb	Steam or boil vegetables until tender. (8-10 minutes)
3	Oregano, Dry	1 1/4 tsp	1 Tbsp	2 Tbsp		Add seasonings and mix.
5	Margarine, Solids	1 Tbsp 2 tsp	1/4 Cup	1/2 Cup		
4						CCP Maintain: Product held at >135F/57C Temperature should be taken every 2 hours during holding. *Maintaining at the proper temperature will present no food safety issue; long hot holding times can affect food quality.
5						CCP Cool: Product must reach 135F/57C to 70F/21C within 2 hrs and 70F/21C to 40F/4C within 4 hrs.
6						CCP Reheat: To internal temperature of 165F/74C held for at least 15 seconds.



	SERVING SIZE		ALLERGENS			
	1 each		None			
		NUTRIENTS PER SERVI	NG			
CALORIES	CARBOHYDRATES	PROTEIN TOTAL FAT		CALCIUM	SODIUM	
15 kcal	2 g	0 g	1 g	0 mg	135 mg	

	INGREDIENTS	SERVINGS 10	SERVINGS 25	SERVINGS 50	SERVINGS 100	PREPARATION STEP
1						WASH HANDS before beginning preparation & SANITIZE surfaces & equipment.
2						Portion according to serving size.



SE	RVING SIZE	ALLERGENS						
	1 each	Contains: AllergenMilk						
		NUTRIENTS PER SERV	ING					
CALORIES	CARBOHYDRATES	PROTEIN	TOTAL FAT	CALCIUM	SODIUM			
25 kcal	0 g	0 g	3 g	0 mg	35 mg			

	INGREDIENTS	SERVINGS 10	SERVINGS 25	SERVINGS 50	SERVINGS 100	PREPARATION STEP
1						WASH HANDS before beginning preparation & SANITIZE surfaces & equipment.
2						Portion according to serving size.



SERV	ING UTENSIL	SERVING SIZE		ALLERGENS			
	Gloved	1 each	Contains: Apples				
		NUTRIENTS PER SERVING					
CALORIES	CARBOHYDRATES	PROTEIN	TOTAL FAT	CALCIUM	SODIUM		
70 kcal	20 g	0 g	0 g	10 mg	5 mg		

	INGREDIENTS	SERVINGS 10	SERVINGS 25	SERVINGS 50	SERVINGS 100	PREPARATION STEP
1						WASH HANDS before beginning preparation & SANITIZE surfaces & equipment.
2						Portion according to serving size.



SERVI	NG SIZE	ALLERGENS						
8 f	il. oz	GContains: AllergenMilk						
		NUTRIENTS PER SERVI	NG					
CALORIES	CARBOHYDRATES	PROTEIN	TOTAL FAT	CALCIUM	SODIUM			
100 kcal	13 g	9 g	2.5 g	350 mg	110 mg			

	INGREDIENTS	SERVINGS 10	SERVINGS 25	SERVINGS 50	SERVINGS 100	PREPARATION STEP
1						WASH HANDS before beginning preparation & SANITIZE surfaces & equipment.
2						Portion according to serving size.
3						CCP Maintain <40F/4C.



СООК ТЕМР	COOK METHOD	SER	VING SIZE	ALLERGENS		
350.0 °F	Bake		3 Oz	Contains: Turkey		
		NUTRIENTS PER SERV	ING			
CALORIES	CARBOHYDRATES	PROTEIN	TOTAL FAT	CALCIUM	SODIUM	
210 kcal	0 g	28 g	9 g	20 mg	430 mg	

	INGREDIENTS	SERVINGS 10	SERVINGS 25	SERVINGS 50	SERVINGS 100	PREPARATION STEP				
1	Turkey, Whole Raw Bone-In	4 lb	10 lb	20 lb	40 lb	WASH HANDS before beginning preparation. SANITIZE surfaces & equipment. Thaw turkey under refrigeration. Allow 2-3 days. Remove giblets and neck from body cavities. Tuck wing tips under back of bird. Do not stuff bird with dressing. Prepare dressing and bake in baking pan.				
	Oil, Vegetable	1 Tbsp 2 tsp	1/4 Cup	1/2 Cup	1 Cup	ush turkey with oil. Season inside and out. Place on rack in roasting pan breast side up. Place aluminur nt over turkey for about 1/4 of the time. Remove for browning. Baste with pan juices frequently. Refer t asting chart for length of roast time for different weights. Roast turkey to *internal temp of >165F for 1				
	Salt, Iodized	1 1/4 tsp	1 Tbsp	2 Tbsp	1/4 Cup	sec and juices run clear. Insert thermometer in the center of the inside thigh muscle. Do not touch bone with thermometer tip. Allow to stand 20 min before carving.				
2	Pepper, White	1/2 tsp	1 1/2 tsp	1 Tbsp	2 Tbsp					
	Sage, Rubbed	1/2 tsp	1 1/2 tsp	1 Tbsp	2 Tbsp					
	Paprika	1/2 tsp	1 1/2 tsp	1 Tbsp	2 Tbsp					
3						CCP - Maintain >140F for only 4 hrs.				
4						CCP - Cool: Product must reach 140F to 70F within 2 hrs and 70F to 40F within 4 hrs.				
5						CCP - Reheat: To internal temp of 165F held 15 sec within 1 hr - one time only.				



COOK-END TEMP	COOK METHOD	SERVING SIZE	ALLERGENS						
145 °F	Simmer	2 fl. oz	Contains: AllergenWheat, Garlic, AllergenMilk, Chicken, Corn, Onion, AllergenSoy						
			NUTRIENTS PER SERV	ING					
CALORIES	CA	RBOHYDRATES	PROTEIN	TOTAL FAT	CALCIUM	SODIUM			
50 kcal		3 g	1 g	4.5 g	0 mg	160 mg			

	INGREDIENTS	SERVINGS 10	SERVINGS 25	SERVINGS 50	SERVINGS 100	INGREDIENT PREP	PREPARATION STEP
1							WASH HANDS before beginning preparation & SANITIZE surfaces & equipment.
2	Water, Tap	2 1/8 Cup	1 1/4 Qt	2 1/2 Qt	1 Gal 2 Cup		Heat water and chicken base to boiling point.
2	Base, Chicken Paste LS G-F	1 1/2 tsp	1 Tbsp 1 tsp	2 Tbsp 2 tsp	1/3 Cup		
3	Flour, All Purpose	1/4 Cup	2/3 Cup	1 1/4 Cup	2 1/2 Cup		Add flour to melted margarine and make roux. Add to hot stock, stir until thickened.
3	Margarine, Solids	1/4 Cup	2/3 Cup	1 1/4 Cup	2 1/2 Cup	Melted	
4	Salt, lodized	1/2 tsp	1.0 tsp	2.0 tsp	1 Tbsp 1 tsp		Add seasonings and simmer until thick and smooth.
	Pepper, Black Ground	1/8 tsp	1/4 tsp	3/4 tsp	1 1/4 tsp		



Gravy Poultry Hmd (Poultry Gravy)

	INGREDIENTS	SERVINGS 10	SERVINGS 25	SERVINGS 50	SERVINGS 100	INGREDIENT PREP	PREPARATION STEP
	Seasoning, Poultry	1/8 tsp	1/4 tsp	3/4 tsp	1 1/2 tsp		
	Parsley, Dried	1/4 tsp	1/2 tsp	1.0 tsp	2.0 tsp		
5							Portion using 2 oz ladle.
6							For Milk & Cheese or non-hazardous items: Cook to internal temp of 145F/62C held for 15 sec.
7							CCP Maintain: Product held at >135F/57C Temperature should be taken every 2 hours during holding. *Maintaining at the proper temperature will present no food safety issue; long hot holding times can affect food quality.
8							CCP Cool: Product must reach 135F/57C to 70F/21C within 2 hrs and 70F/21C to 40F/4C within 4 hrs.
9							CCP Reheat: To internal temperature of 165F/74C held for at least 15 seconds.



Potato Mashed Herbed f/Inst (Mashed Potatoes)

	СООК МЕТНОД	D SERVING SIZE					ALLERGENS				
	Make	1/2 Cu	р		Gontains: Potatoes, AllergenSoy, AllergenMilk, Garlic						
					NUTRIEN	NTS PER SERVIN	G				
	CALORIES	CARBOH	IYDRATES		PROT	EIN	TOTAL FAT	CALCIUM	SODIUM		
	110 kcal	110 kcal 24 g			3 ٤	5	1.5 g	20 mg	125 mg		
	INGREDIENTS	SERVINGS 10	SERVINGS 25	SERVINGS 50	SERVINGS 100	INGREDIENT PREP	PREPARATION STEP				
1	Water, Tap 3.0 Cup 1 3/4 Qt		3 1/2 Qt	1 Gal 5 Cup	Boiled	WASH HANDS before beginning preparation. SANITIZE surfaces & equipment. Heat Water to boil.					
2	Potato, Mashed Granules Milk Free	9.5 Oz	1 lb 8 Oz	3 lb	6 lb		Add Potato Flakes. Stir co	onstantly using wire whip.			
	Margarine, Solids	0.5 Oz	1.5 Oz	2.5 Oz	5 Oz		Add Seasonings.				
	Salt, lodized	1/2 tsp	1 tsp	2 tsp	1 Tbsp 1 tsp						
3	Garlic, Powder	1/2 tsp	1 1/2 tsp	1 Tbsp	2 Tbsp						
	Rosemary, Dried Whole	1 1/4 tsp	1 Tbsp	2 Tbsp	1/4 Cup						
	Thyme, Dried Leaves	1/2 tsp	1 tsp	2 tsp	1 Tbsp 1 tsp						
4							CCP Maintain >140F fo	r only 4 hrs.			
5							.CCP Cool: Product mus within 4 hrs.	st reach 140F to 70F withir	1 2 hrs and 70F to 40F		



Potato Mashed Herbed f/Inst (Mashed Potatoes)

	INGREDIENTS	SERVINGS 10	SERVINGS 25	SERVINGS 50	SERVINGS 100	INGREDIENT PREP	PREPARATION STEP
6							CCP Reheat: To internal temp of 165F held 15 sec within 1 hr - one time only.



COOK TIME	COOK METHOD	COOK METHOD SERVING SIZE		ALLERGENS					
10 Min	Steam 1/2 Cup		Contains: AllergenMilk, Beans/Legumes, AllergenSoy						
	NUTRIENTS PER SERVING								
CALORIES	CARBOHY	YDRATES	PROTEIN	TOTAL FAT	CALCIUM	SODIUM			
35 kcal	6	g	2 g	1.5 g	40 mg	15 mg			

	INGREDIENTS	SERVINGS 10	SERVINGS 25	SERVINGS 50	SERVINGS 100	PREPARATION STEP
1	Green Beans, Cut Frz	2 lb	5 lb	10 lb	20 lb	WASH HANDS before beginning preparation & SANITIZE surfaces & equipment.
	Margarine, Solids	1 Tbsp	2 Tbsp 2 tsp	1/3 Cup	2/3 Cup	Steam or boil vegetables until tender. (8-10 minutes)
	Pepper, Black Ground	Pepper, Black Ground 1/4 tsp 1/2 tsp 1 tsp 2 tsp				
2	Basil, Dried Leaves	1/4 tsp	3/4 tsp	1 1/2 tsp	/2 tsp 1 Tbsp	
	Rosemary, Dried Whole	1/4 tsp	3/4 tsp	1 1/2 tsp	1 Tbsp	
	Paprika	1/4 tsp	1/2 tsp	1 tsp	2 tsp	
3						Add seasonings and mix well.



Green Beans Herb Frz (Herbed Green Beans)

	INGREDIENTS	SERVINGS 10	SERVINGS 25	SERVINGS 50	SERVINGS 100	PREPARATION STEP
4						CCP Maintain: Product held at >135F/57C Temperature should be taken every 2 hours during holding. *Maintaining at the proper temperature will present no food safety issue; long hot holding times can affect food quality.
5						CCP Cool: Product must reach 135F/57C to 70F/21C within 2 hrs and 70F/21C to 40F/4C within 4 hrs.
6						CCP Reheat: To internal temperature of 165F/74C held for at least 15 seconds.



SERV	ING SIZE	ALLERGENS						
2	slice	Contains: AllergenWheat						
		NUTRIENTS PER SER	VING					
CALORIES	CARBOHYDRATES	PROTEIN	TOTAL FAT	CALCIUM	SODIUM			
140 kcal	24 g	6 g	2.5 g	75 mg	240 mg			

	INGREDIENTS	SERVINGS 10	SERVINGS 25	SERVINGS 50	SERVINGS 100	PREPARATION STEP
1						WASH HANDS before beginning preparation & SANITIZE surfaces & equipment.
2						Portion according to serving size.



SE	RVING SIZE		ALLERGENS							
	1 each	Contains: AllergenMilk								
NUTRIENTS PER SERVING										
CALORIES	CARBOHYDRATES	PROTEIN	TOTAL FAT	CALCIUM	SODIUM					
25 kcal	0 g	0 g	3 g	0 mg	35 mg					

	INGREDIENTS	SERVINGS 10	SERVINGS 25	SERVINGS 50	SERVINGS 100	PREPARATION STEP
1						WASH HANDS before beginning preparation & SANITIZE surfaces & equipment.
2						Portion according to serving size.



СООК ТЕМР	COOK METHOD SERVING SIZE		ALLERGENS							
0.0 °F	Mix & Chill	1/2 Cup	Contains: Strawberry, Pork & Products, Pineapple							
	NUTRIENTS PER SERVING									
CALORIES	CARBOHYDF	RATES	PROTEIN	TOTAL FAT	CALCIUM	SODIUM				
80 kcal	22 g		1 g	0 g	20 mg	15 mg				

	INGREDIENTS	SERVINGS 10	SERVINGS 25	SERVINGS 50	SERVINGS 100	PREPARATION STEP
1	Pineapple, Chunks JcPk	2 lb 11 Oz	6 lb 11 Oz	13 lb 5 Oz	26 lb 11 Oz	WASH HANDS before beginning preparation & SANITIZE surfaces & equipment.
2	Gelatin, Dry Strawberry	1 Oz	2 Oz	4 Oz	8 Oz	Lightly drain fruit.
3						Sprinkle gelatin powder over fruit and stir gently.
4						Let fruit stand for 30 min before serving.
5						CCP Maintain <40F/4C



SERVI	NG SIZE	ALLERGENS						
8 f	il. oz	Contains: AllergenMilk						
		NUTRIENTS PER SERVI	NG					
CALORIES	CARBOHYDRATES	PROTEIN	TOTAL FAT	CALCIUM	SODIUM			
100 kcal	13 g	9 g	2.5 g	350 mg	110 mg			

	INGREDIENTS	SERVINGS 10	SERVINGS 25	SERVINGS 50	SERVINGS 100	PREPARATION STEP
1						WASH HANDS before beginning preparation & SANITIZE surfaces & equipment.
2						Portion according to serving size.
3						CCP Maintain <40F/4C.



COOK TIME	COOK TEMP	COOK METHOD	SERVING SIZE		ALLERGENS					
60 Min	375.0 °F	Bake	1 Cup	Contains: Beef, Corn, AllergenEggs, AllergenSoy, Potatoes, AllergenMilk, AllergenWheat, Peas, Garlic, Carrots, Onion						
					NUTRIENTS PER SERV	ING				
CALORIES CARBOHYDRATES				TES	PROTEIN	TOTAL FAT	CALCIUM	SODIUM		
33	0 kcal	24 g			17 g	19 g	75 mg	350 mg		

	INGREDIENTS	SERVINGS 10	SERVINGS 25	SERVINGS 50	SERVINGS 100	INGREDIENT PREP	PREPARATION STEP
1	Beef, Ground 80-85/20- 15 Raw	2 lb 6 Oz	6 lb	12 lb	24 lb		WASH HANDS before beginning preparation. SANITIZE surfaces & equipment. Preprep: Mince Onion. Dice Potatoes and parboil. Combine Base and Water for broth.
	Onion, Yellow	1/3 Cup	1 Cup	2 Cup	1 Qt	Minced	Crumble and brown Meat and Onions. Drain fat.
	Flour, All Purpose	1/3 Cup	3/4 Cup	1 1/2 Cup	3 Cup		With whisk, blend Flour and Beef Broth until smooth. Add to Meat. Simmer and stir until thickened.
2	Base, Beef Paste LS G-F	1 1/4 tsp	1 Tbsp	2 Tbsp	1/4 Cup		Sur undranekened.
	Water, Tap	3 1/4 Cup	2 Qt	1 Gal	2 Gal		
3	Potato, Red Fresh	8.5 Oz	1 lb 5 Oz	2 lb 11 Oz	5 lb 5 Oz		Add Potatoes.
4	Peas & Carrots, Frz	8.5 Oz	1 lb 5 Oz	2 lb 11 Oz	5 lb 5 Oz		Add Peas and Carrots to Meat. Add Seasonings. Cook on low heat 30 min to blend flavors. *Maintain >140F.
	Garlic, Powder	1/4 tsp	3/4 tsp	1 1/2 tsp	1 Tbsp		

V۲

dietar

solutions

Health & Human Services

Dakota

Be Legendary.

Beef Pie f/Grd w/Biscuit Topping (Beef Pie w/Biscuit Topping)

	INGREDIENTS	SERVINGS 10	SERVINGS 25	SERVINGS 50	SERVINGS 100	INGREDIENT PREP	PREPARATION STEP
	Pepper, Black Ground	1/4 tsp	3/4 tsp	1 1/2 tsp	1 Tbsp		
5	Baking Mix, Biscuit	7 Oz	1 lb 2 Oz	2 lb 4 Oz	4 lb 8 Oz		Prepare Biscuit following package directions rolling dough large enough to fit over Meat mixture. Portion Meat mixture in steam pans and fit rolled dough to cover pan. Bake to *internal temp >155F for 15 sec and golden brown. (15-20 min.)
6							CCP Hold at 140F for only 4 hrs.
7							CCP Cool: Product must reach 140F to 70F within 2 hrs and 70F to 40F within 4 hrs.
8							CCP Reheat: To internal temp of >165F for at least 15 sec within 1 hr - one time only.

Tomato Escalloped f/Cnd (Escalloped Tomatoes)

COOK TIME	COOK TEMP	COOK METHOD	SERVING SIZE	ALLERGENS						
30 Min	350.0 °F	Bake	1/2 Cup	Contains: Tomato, Peppers Bell, Onion, AllergenSoy, AllergenMilk, AllergenWheat, Celery						
NUTRIENTS PER SERVING										
CALORIES CARBOHYDRATES				PROTEIN	TOTAL FAT	CALCIUM	SODIUM			
100 kcal 22 g			4 g	1 g	100 mg	510 mg				

	INGREDIENTS	SERVINGS 10	SERVINGS 25	SERVINGS 50	SERVINGS 100	INGREDIENT PREP	PREPARATION STEP
1							WASH HANDS before beginning preparation & SANITIZE surfaces & equipment.
2	Tomato, Diced Cnd	0.61 no. 10 can	1.52 no. 10 can	3.03 no. 10 can	6.06 no. 10 can		Drain Tomatoes. Reserve juice.
	Celery, Fresh	5 Oz	12 Oz	1 lb 8 Oz	3 lb	Diced	To Juice, add coarsely chopped Celery, Onions, & Green Pepper. Cook about 15 min.
3	Onion, Yellow	1 Oz	3 Oz	6 Oz	12 Oz	Diced	13 11111.
	Pepper, Green Fresh	2.5 Oz	6 Oz	12 Oz	1 lb 8 Oz	Diced	
4	Pepper, Black Ground	1/4 tsp	1/2 tsp	1 1/8 tsp	2 1/4 tsp		Add Tomatoes & Pepper, and place in greased baking pan(s).
5	Bread Crumbs, Plain	1 1/8 Cup	2 3/4 Cup	1 1/2 Qt	2 3/4 Qt		Cover with Bread crumbs and bake at 350F for 30 min to internal temp >135F/57C for 15 sec.



Tomato Escalloped f/Cnd (Escalloped Tomatoes)

	INGREDIENTS	SERVINGS 10	SERVINGS 25	SERVINGS 50	SERVINGS 100	INGREDIENT PREP	PREPARATION STEP
6							CCP Maintain: Product held at >135F/57C Temperature should be taken every 2 hours during holding. *Maintaining at the proper temperature will present no food safety issue; long hot holding times can affect food quality.
7							CCP Cool: Product must reach 135F/57C to 70F/21C within 2 hrs and 70F/21C to 40F/4C within 4 hrs.
8							CCP Reheat: To internal temperature of 165F/74C held for at least 15 seconds.



SE	RVING SIZE	ALLERGENS						
	1 each	Contains: AllergenMilk						
		NUTRIENTS PER SERV	ING					
CALORIES	CARBOHYDRATES	PROTEIN	TOTAL FAT	CALCIUM	SODIUM			
25 kcal	0 g	0 g	3 g	0 mg	35 mg			

	INGREDIENTS	SERVINGS 10	SERVINGS 25	SERVINGS 50	SERVINGS 100	PREPARATION STEP
1						WASH HANDS before beginning preparation & SANITIZE surfaces & equipment.
2						Portion according to serving size.



	SERVING SIZE	ALLERGENS					
	1 each	Q Contains: Bananas					
		NUTRIENTS PER SERVIN	١G				
CALORIES	CARBOHYDRATES	PROTEIN	TOTAL FAT	CALCIUM	SODIUM		
100 kcal	26 g	2 g	0 g	10 mg	5 mg		

	INGREDIENTS	SERVINGS 10	SERVINGS 25	SERVINGS 50	SERVINGS 100	PREPARATION STEP
1						WASH HANDS before beginning preparation & SANITIZE surfaces & equipment.
2						Portion according to serving size.



SERVIN	NG SIZE	ALLERGENS						
8 fl	l. oz	GContains: AllergenMilk						
		NUTRIENTS PER SERVIN	١G					
CALORIES	CARBOHYDRATES	PROTEIN	TOTAL FAT	CALCIUM	SODIUM			
100 kcal	13 g	9 g	2.5 g	350 mg	110 mg			

	INGREDIENTS	SERVINGS 10	SERVINGS 25	SERVINGS 50	SERVINGS 100	PREPARATION STEP
1						WASH HANDS before beginning preparation & SANITIZE surfaces & equipment.
2						Portion according to serving size.
3						CCP Maintain <40F/4C.



СООК МЕТНО	D SERVING UTEN	ISIL SERVING SIZE				ALLERGENS				
Simmer	6z Ladle	6 fl. oz	Contains: Tomato, Corn, AllergenWheat, AllergenSoy, Celery, AllergenMilk, Spinach, Garlic, Onion, Carrots							
				NUTR	IENTS PER SERVI	NG				
CALC	RIES	CARBOHYD	RATES	PR	OTEIN	TOTAL FAT	CALCIUM	SODIUM		
140	kcal	26 g			6 g	2.5 g	100 mg	230 mg		
INGREDIEN	TS SERVIN 10	GS SERVINGS 25	SERVINGS 50	SERVINGS 100	INGREDIENT PREP	PREPARATION STEP				
I						WASH HANDS before begir equipment.	nning preparation & SANIT	IZE surfaces &		
2						WASH ALL PRODUCE under	r cool, running water. Drai	n well.		
Onion, Ye	llow 0.3 ead	h 0.75 each	1.5 each	3 each	Diced	Saute Onions & Celery in M and Spinach.	largarine. Add diced Toma	itoes, Tomato Puree		
Celery, Fr	esh 1 Tbsp 1	tsp 3 Tbsp	1/3 Cup	3/4 Cup	Diced					
Margarin Solids	^{e,} 2.0 ts	o 1 Tbsp 2 tsp	3 Tbsp	1/3 Cup						
Tomato, Cnd	Diced 0.15 no. can	10 0.39 no. 10 can	0.77 no. 10 can	1.54 no. 10 can						
Tomato F Cnd	uree, 0.15 no. can	10 0.39 no. 10 can	0.77 no. 10 can	1.54 no. 10 can						

Spinach, Fresh

7.5 Oz

1 lb 3 Oz

2 lb 5 Oz

4 lb 10 Oz



	INGREDIENTS	SERVINGS 10	SERVINGS 25	SERVINGS 50	SERVINGS 100	INGREDIENT PREP	PREPARATION STEP		
	Base, Vegetable Paste LS G-F	3 tsp	2 Tbsp 1 tsp	1/3 Cup	2/3 Cup		Add Chicken Base, Water and all Spices. Cook for 25-30 min. Add Pasta and cook until tender. Maintain >140F/60C.		
	Bay Leaf, Whole	0.62 each	1.54 each	3.08 each	6.16 each				
	Macaroni, Elbow Dry	7.5 Oz	1 lb 3 Oz	2 lb 5 Oz	4 lb 10 Oz				
4	Cheese, Parmesan Grated	1/3 Cup	3/4 Cup	1 1/2 Cup	3 1/8 Cup				
	Water, Tap	2 1/2 Qt	1 Gal 3 Cup	3 Gal 1 Cup	6 Gal 1 Cup				
	Pepper, White	1 1/2 tsp	1 Tbsp	2 Tbsp 1 tsp	1/4 Cup				
	Seasoning Mix Italian LS Hmd	1 1/2 tsp	1 Tbsp	2 Tbsp 1 tsp	1/4 Cup				
5							CCP Maintain: Product held at >135F/57C Temperature should be taken every 2 hours during holding. *Maintaining at the proper temperature will present no food safety issue; long hot holding times can affect food quality.		
6							CCP Cool: Product must reach 135F/57C to 70F/21C within 2 hrs and 70F/21C to 40F/4C within 4 hrs.		
7							CCP Reheat: To internal temperature of 165F/74C held for at least 15 seconds.		

solutions



c	ООК МЕТНОД	SERVING	SIZE	ALLERGENS		
	Dry	1 ts	0	None		
		NUTRIENTS PER SERVI	NG			
CALORIES	CARBOHYDRATES	PROTEIN	TOTAL FAT	CALCIUM	SODIUM	
0 kcal	0 g	0 g	0 g	0 mg	0 mg	

	INGREDIENTS	SERVINGS 10	SERVINGS 25	SERVINGS 50	SERVINGS 100	PREPARATION STEP
1						WASH HANDS before beginning preparation & SANITIZE surfaces & equipment.
	Basil, Dried Leaves	1/4 tsp	3/4 tsp	1 1/2 tsp	1 Tbsp	Mix all ingredients to form an Italian seasoning blend that is salt free. May be prepared ahead of need. Store at room temperature, in a tightly closed container. Discard after 6 months.
2	Marjoram, Leaf Dried	1/4 tsp	3/4 tsp	1 1/2 tsp	1 Tbsp	
	Oregano, Dry	1/4 tsp	3/4 tsp	1 1/2 tsp	1 Tbsp	
	Rosemary, Ground	1/4 tsp	3/4 tsp	1 1/2 tsp	1 Tbsp	



COOK METHOD	SERVING SIZE	ALLERGENS						
Chill	1 each	Contains: AllergenWheat, AllergenMilk, Turkey						
		NUTRIENTS PER SERVI	NG					
CALORIES	CARBOHYDRATES	PROTEIN	TOTAL FAT	CALCIUM	SODIUM			
280 kcal	24 g	27 g	8 g	200 mg	320 mg			

	INGREDIENTS	SERVINGS 10	SERVINGS 25	SERVINGS 50	SERVINGS 100	INGREDIENT PREP	PREPARATION STEP
1							WASH HANDS before beginning preparation & SANITIZE surfaces & equipment.
	Cheese, Swiss Sliced	5 Oz	12.5 Oz	1 lb 9 Oz	3 lb 2 Oz	Sliced Thin	Combine 2 oz turkey and 1/2 oz cheese between 2 slices of bread to make a sandwich. Cut as desired. Wrap and chill under refrigeration.
2	Bread Wheat	20 slice	50 slice	100 slice	200 slice		
	Turkey, Breast Whole Ckd	1 lb 4 Oz	3 lb 2 Oz	6 lb 4 Oz	12 lb 8 Oz	Sliced Thin	
(1)							CCP Maintain <40F/4C



SERVIN	NG SIZE	ALLERGENS						
1 s	lice	Contains: AllergenWheat						
		NUTRIENTS PER SERV	/ING					
CALORIES	CARBOHYDRATES	PROTEIN	TOTAL FAT	CALCIUM	SODIUM			
70 kcal	12 g	3 g	1 g	40 mg	120 mg			

	INGREDIENTS	SERVINGS 10	SERVINGS 25	SERVINGS 50	SERVINGS 100	PREPARATION STEP
1						WASH HANDS before beginning preparation & SANITIZE surfaces & equipment.
2						Portion according to serving size.



COOK METHOD	SERVING UTENSIL	SERVING SIZE		ALLERGENS								
Mix & Chill	4z Spoodle	1/2 Cup	Contains: Onion, AllergenSulphites, Broccoli, Cauliflower, Pork & Products, AllergenEggs, Apples									
	NUTRIENTS PER SERVING											
CALORIES CARBOHYDRATES				PROTEIN	TOTAL FAT	CALCIUM	SODIUM					
200 kcal 19 g				5 g	13 g	75 mg	280 mg					

	INGREDIENTS	SERVINGS 10	SERVINGS 25	SERVINGS 50	SERVINGS 100	PREPARATION STEP	
	Sugar, Granulated Bulk	1/3 Cup	3/4 Cup	1 1/2 Cup	3 Cup	*WASH HANDS before beginning preparation & SANITIZE surfaces & equipment. Combine Vegetables.	
1	Vinegar, White	2.0 tsp	1 Tbsp 2 tsp	3 Tbsp 1 tsp	1/3 Cup	Combine vegetables.	
1	Vinegar, Cider Apple	2 Tbsp 1 tsp	1/3 Cup	3/4 Cup	1 1/2 Cup		
	Mayonnaise, Light	1 1/4 Cup	3 Cup	1 1/2 Qt	3 Qt		
	Broccoli, Florets Fresh	2 lb	5 lb	10 lb	20 lb	Add Bacon Bits, Sunflower Seeds, and Raisins to Vegetables.	
2	Cauliflower, Fresh	6.5 Oz	1 lb	2 lb	4 lb		
	Onion, Red/Burmuda	0.6 each	1.5 each	3 each	6 each		



Broccoli f/Fresh Salad (Broccoli Salad)

	INGREDIENTS	SERVINGS 10	SERVINGS 25	SERVINGS 50	SERVINGS 100	PREPARATION STEP
	Bacon Bits, Real	3 Tbsp 1 tsp	1/2 Cup	1 Cup	2 Cup	Mix remaining ingredients to make Dressing until Sugar is dissolved. Combine with Salad. Best if covered and refrigerated <40F/4C for 4 1/2 hours before serving. CCP - Maintain <40F/4C.
3	Seeds, Sunflower Toasted	3 Tbsp 1 tsp	1/2 Cup	1 Cup	2 Cup	
	Raisins, Bulk	3 Tbsp 1 tsp	1/2 Cup	1 Cup	2 Cup	



SERV	ING SIZE	ALLERGENS									
1	each	Contains: AllergenWheat									
	NUTRIENTS PER SERVING										
CALORIES	CARBOHYDRATES	PROTEIN	TOTAL FAT	CALCIUM	SODIUM						
15 kcal	3 g	0 g	0 g	0 mg	30 mg						

	INGREDIENTS	SERVINGS 10	SERVINGS 25	SERVINGS 50	SERVINGS 100	PREPARATION STEP
1						WASH HANDS before beginning preparation & SANITIZE surfaces & equipment.
2						Portion according to serving size.



COOK METH	OD SER	/ING SIZE	ALLERGENS								
Chill	1	each	Contains: Onion, Tomato								
	NUTRIENTS PER SERVING										
CALORIES	CARBOHYDRATES	PROTEIN	TOTAL FAT	CALCIUM	SODIUM						
15 kcal	4 g	1 g	0 g	20 mg	10 mg						

	INGREDIENTS	EDIENTS SERVINGS SERVINGS SERVINGS 10 25 50		SERVINGS 100	INGREDIENT PREP	PREPARATION STEP	
1							WASH HANDS before beginning preparation & SANITIZE surfaces & equipment.
2 WASH ALL PRODUCE under cool, running water. Dr		WASH ALL PRODUCE under cool, running water. Drain well.					
	Lettuce, Iceberg	1 lb	2 lb 8 Oz	5 lb	10 lb	Separated	Peel and slice onion and tomato crosswise in slices. Separate lettuce into individual leaves.
3	Tomato, Fresh	9.5 Oz	1 lb 7 Oz	2 lb 14 Oz	5 lb 12 Oz	Sliced	
	Onion, Yellow	5 Oz	12 Oz	1 lb 8 Oz	3 lb	Sliced	
4							Assemble for service: 1 lettuce leaf, 2 tomato slices, and 1 onion slice.
5							CCP Maintain <40F/4C



COOK TEM	ЛР	SERVING SIZE		ALLERGENS							
0.0 °F		1/2 Cup		Contains: Pear							
	NUTRIENTS PER SERVING										
CALORIES	CARBOHYDRATI	ES PROTEIN	TOTAL FAT	CALCIUM	SODIUM						
60 kcal	16 g	0 g	0 g	20 mg	5 mg						

	INGREDIENTS	SERVINGS 10	SERVINGS 25	SERVINGS 50	SERVINGS 100	PREPARATION STEP
1	Pears, Diced JcPk	1 1/4 Qt	3 Qt	1 Gal 3 Cup	3 Gal	WASH HANDS before beginning preparation. SANITIZE surfaces & equipment. Lightly drain Fruit. Portion using 1/2 Cup solid spoodle or #10 scoop.
2						Refrigerate at <40F until service.



SERVII	NG SIZE	ALLERGENS								
8 f	l. oz	GContains: AllergenMilk								
NUTRIENTS PER SERVING										
CALORIES	CARBOHYDRATES	PROTEIN	TOTAL FAT	CALCIUM	SODIUM					
100 kcal	13 g	9 g	2.5 g	350 mg	110 mg					

	INGREDIENTS	SERVINGS 10	SERVINGS 25	SERVINGS 50	SERVINGS 100	PREPARATION STEP
1						WASH HANDS before beginning preparation & SANITIZE surfaces & equipment.
2						Portion according to serving size.
3						CCP Maintain <40F/4C.



COOK TIME	COOK TEMP	COOK-END TEMP	COOK METHOD	SERVING SIZE	ALLERGENS						
20 Min	Min 350.0 °F 145 °F		Bake	3 Oz	Contains: AllergenSoy, Garlic, AllergenFish, AllergenMilk						
	NUTRIENTS PER SERVING										
CALORI	ES	CARBOHYDRATE	S	PROTEIN	TOTAL FAT	CALCIUM	SODIUM				
210 kc	210 kcal 3 g			16 g	15 g	50 mg	170 mg				

	INGREDIENTS	SERVINGS 10	SERVINGS 25	SERVINGS 50	SERVINGS 100	INGREDIENT PREP	PREPARATION STEP
1							WASH HANDS before beginning preparation & SANITIZE surfaces & equipment.
	Margarine, Solids	3/4 Cup	2 Cup	1 Qt	2 Qt		Melt margarine in a saucepan over medium heat. Mix in garlic, basil and oregano. Bring to a low boil. Cook and stir about 10 minutes, until thickened.
	Garlic, Whole Fresh	1 Tbsp 2 tsp	1/4 Cup	1/2 Cup	1 Cup	Minced	
2	Basil, Dried Leaves	1 Tbsp	2 Tbsp 2 tsp	1/3 Cup	2/3 Cup		
	Oregano, Dry	2 Tbsp	1/3 Cup	2/3 Cup	1 1/3 Cup		
	Fish, Cod	2 lb 6 Oz	6 lb	12 lb	24 lb	thawed	
3							Arrange cod fillets in a single layer on a medium baking sheet. Cover with 1/2 the margarine mixture. If broiling leave on sheet pan, if baking cover with foil.
4							Bake until fish is easily flaked with a fork, approximately 15-20 minutes. Pour remaining margarine mixture over fish to serve.



	INGREDIENTS	SERVINGS 10	SERVINGS 25	SERVINGS 50	SERVINGS 100	INGREDIENT PREP	PREPARATION STEP
5							Fish: Cook to internal temp of 145F/63C held for 15 sec.
6							CCP Maintain: Product held at >135F/57C Temperature should be taken every 2 hours during holding. *Maintaining at the proper temperature will present no food safety issue; long hot holding times can affect food quality.
7							CCP Cool: Product must reach 135F/57C to 70F/21C within 2 hrs and 70F/21C to 40F/4C within 4 hrs.
8							CCP Reheat: To internal temperature of 165F/74C held for at least 15 seconds.



СООК ТЕМР	SERVING SIZE						ALLERGENS					
325.0 °F	1/2 Cup		Cont	ains: Allerge	enMilk, Alle	rgenEggs, Coi	n, Garlic, AllergenWheat, Al	lergenSoy, Citrus, Chicke	en, Onion			
					NUTRIENTS PER SERVING							
CALORIES		CARB	OHYDRATES		PR	OTEIN	TOTAL FAT	CALCIUM	SODIUM			
250 kcal			38 g			8 g	7 g	75 mg	200 mg			
INGREDIENTS	SERVINGS 10	SERVINGS 25	SERVINGS 50	SERVINGS 100	INGREDIENT PREP	PREPARATION	STEP					
Oil, Olive	2 Tbsp	1/3 Cup	2/3 Cup	1 1/4 Cup		WASH HAND	S before beginning preparation	on & SANITIZE surfaces & e	equipment.			
Margarine, Solids	2 Tbsp	1/3 Cup	2/3 Cup	1 1/4 Cup		In a large sa tender.	ucepan, heat oil and margarin	e. Add onion and sautee c	over low heat until			
Onion, Yellow	3 Oz	7 Oz	14 Oz	1 lb 12 Oz	Chopped Fine							
Flour, All Purpose	3 Tbsp 1 tsp	1/2 Cup	1 Cup	2 Cup			cook for 5 minutes. Whisk in b sionally. Remove onion mixtu		-			
Soup Broth Chicken f/Base	2 1/8 Cup	1 1/4 Qt	2 1/2 Qt	1 Gal 2 Cup								
Juice, Lemon R	TS 1.0 tsp	2 tsp	1 Tbsp 2 tsp	3 Tbsp 1 tsp		In a large bo	wl, combine remaining ingred	lients. Add onion mixture.	Toss to combine.			
Cheese, Parmesan Grated	2 Oz	4.5 Oz	9 Oz	1 lb 2 Oz								
Salt, lodized	1/4 tsp	1/2 tsp	1 tsp	2 tsp								

Pasta Orzo Lemon Dill (Lemon Dill Orzo)

	INGREDIENTS	SERVINGS 10	SERVINGS 25	SERVINGS 50	SERVINGS 100	INGREDIENT PREP	PREPARATION STEP
	Pepper, Black Ground	1/4 tsp	1/2 tsp	1 tsp	2 tsp		
	Pasta, Orzo	1 lb	2 lb 8 Oz	5 lb	10 lb	Cooked/Drained	
	Dill, Weed Dried	1.0 tsp	2 tsp	1 Tbsp 2 tsp	3 Tbsp 1 tsp		
4							Transfer orzo mixture to baking dish. Cover with foil and bake until heated through.
5							CCP Maintain >135F/57C.
6							CCP Cool: Product must reach 135F to 70F within 2 hrs and 70F to 40F within 4 hrs.
7							CCP Reheat: To internal temp of 165F held 15 sec within 1 hr - one time only.
8							Cook Time: 20-25 mins

Soup Broth Chicken f/Base (Chicken Broth)



СООК ТЕМР	COOK METHOD	SERVING SIZE	ALLERGENS					
0.0 °F	Boil	6 fl. oz Ocontains: Corn, Chicken, Garlic, O			on			
	NUTRIENTS PER SERVING							
CALORIES	CARBOHYDRATES	PROTEIN	TOTAL FAT	CALCIUM	SODIUM			
15 kcal	2 g	1 g	0 g	10 mg	120 mg			

	INGREDIENTS	SERVINGS 10	SERVINGS 25	SERVINGS 50	SERVINGS 100	PREPARATION STEP
1						WASH HANDS before beginning preparation & SANITIZE surfaces & equipment.
2	Base, Chicken Paste LS G-F	2 Tbsp	1/3 Cup	2/3 Cup	1 1/3 Cup	Heat Water and add Base, stirring until well dissolved, heated to *internal temp of 145F/62C held for 15 sec.
2	Water, Tap	1 3/4 Qt	1 Gal 1 Cup	2 Gal 2 Cup	4 Gal 3 Cup	
3						CCP Maintain: Product held at >135F/57C Temperature should be taken every 2 hours during holding. *Maintaining at the proper temperature will present no food safety issue; long hot holding times can affect food quality.
4						CCP Cool: Product must reach 135F/57C to 70F/21C within 2 hrs and 70F/21C to 40F/4C within 4 hrs.
5						CCP Reheat: To internal temperature of 165F/74C held for at least 15 seconds.

Zucchini Seasoned f/Frz (Seasoned Zucchini)



COOK TIME	COOK METHOD	SERVING SIZE	ALLERGENS					
8 Min	8 Min Steam		Contains: AllergenMilk, AllergenSoy					
		NUTRIENTS PER	SERVING					
CALORIES	CARBOHYDRATES	PROTEIN	TOTAL FAT	CALCIUM	SODIUM			
60 kcal	7 g	3 g	4 g	40 mg	35 mg			

	INGREDIENTS	SERVINGS 10	SERVINGS 25	SERVINGS 50	SERVINGS 100	PREPARATION STEP
1						WASH HANDS before beginning preparation & SANITIZE surfaces & equipment.
2	Zucchini, Frz	4 lb	10 lb	20 lb	40 lb	Steam or boil vegetables until tender, approximately 6-8 min; or cook according to package instructions. Gently stir in margarine.
2	Margarine, Solids	3 Tbsp 1 tsp	1/2 Cup	1 Cup	2 Cup	
3						CCP Maintain: Product held at >135F/57C Temperature should be taken every 2 hours during holding. *Maintaining at the proper temperature will present no food safety issue; long hot holding times can affect food quality.
4						CCP Cool: Product must reach 135F/57C to 70F/21C within 2 hrs and 70F/21C to 40F/4C within 4 hrs.
5						CCP Reheat: To internal temperature of 165F/74C held for at least 15 seconds.

Roll Wheat f/RTB Dough (Wheat Dinner Roll)



СООК ТІМЕ	СООК ТЕМР	COOK-END TEMP	COOK METHOD SERVING SIZE			ALLERGENS			
20 Min	20 Min 350.0 °F 145 °F		Bake	Bake 1 each		Contains: AllergenWheat, AllergenSoy			
			NUTRIENTS PE	ER SERVING					
CALORIES		CARBOHYDRATES	PROTEIN	ΤΟΤΑ	TAL FAT CALCIUM		SODIUM		
110 kcal	110 kcal 22 g		4 g	2	g	50 mg	230 mg		

	INGREDIENTS	SERVINGS 10	SERVINGS 25	SERVINGS 50	SERVINGS 100	PREPARATION STEP
1						WASH HANDS before beginning preparation & SANITIZE surfaces & equipment.
2						Prepare product as per package instructions.
3	Roll Dough, Whole Wheat	10 each	25 each	50 each	100 each	Place rolls 2 inches apart on baking sheet and bake at 350F/177C until golden brown.
4						For Milk & Cheese or non-hazardous items: Cook to internal temp of 145F/62C held for 15 sec.
5						CCP Maintain <40F/4C



SE	RVING SIZE	ALLERGENS							
	1 each	Contains: AllergenMilk							
		NUTRIENTS PER SERV	ING						
CALORIES	CARBOHYDRATES	PROTEIN	TOTAL FAT	CALCIUM	SODIUM				
25 kcal	0 g	0 g	3 g	0 mg	35 mg				

	INGREDIENTS	SERVINGS 10	SERVINGS 25	SERVINGS 50	SERVINGS 100	PREPARATION STEP
1						WASH HANDS before beginning preparation & SANITIZE surfaces & equipment.
2						Portion according to serving size.



	SERVING SIZE		ALLERGENS					
	1 whole		Contains: Citrus					
		NUTRIENTS PER SERVI	NG					
CALORIES	CARBOHYDRATES	PROTEIN	TOTAL FAT	CALCIUM	SODIUM			
70 kcal	17 g	2 g	0 g	75 mg	0 mg			

	INGREDIENTS	SERVINGS 10	SERVINGS 25	SERVINGS 50	SERVINGS 100	PREPARATION STEP
1						WASH HANDS before beginning preparation & SANITIZE surfaces & equipment.
2						Portion according to serving size.



SERVII	NG SIZE	ALLERGENS						
8 f	l. oz	GContains: AllergenMilk						
		NUTRIENTS PER SERVI	NG					
CALORIES	CARBOHYDRATES	PROTEIN TOTAL F		CALCIUM	SODIUM			
100 kcal	13 g	9 g	2.5 g	350 mg	110 mg			

	INGREDIENTS	SERVINGS 10	SERVINGS 25	SERVINGS 50	SERVINGS 100	PREPARATION STEP
1						WASH HANDS before beginning preparation & SANITIZE surfaces & equipment.
2						Portion according to serving size.
3						CCP Maintain <40F/4C.



СООК ТЕМР	MP COOK METHOD SERVING SIZE			ALLERGENS						
0.0 °F	Reheat	1 each	Contain	Ocontains: Pork & Products, AllergenWheat, AllergenSulphites, Mustard, Garlic, Tomato						
	NUTRIENTS PER SERVING									
CALORIE	CALORIES CARBOHYDRATES			PROTEIN	TOTAL FAT	CALCIUM	SODIUM			
320 kcal 36 g			19 g	11 g	100 mg	550 mg				

	INGREDIENTS	SERVINGS 10	SERVINGS 25	SERVINGS 50	SERVINGS 100	PREPARATION STEP
1						WASH HANDS before beginning preparation & SANITIZE surfaces & equipment.
2	Pork, Loin Bnls	1 lb 15 Oz	4 lb 14 Oz	9 lb 12 Oz	19 lb 8 Oz	Bake roast until tender
3						For Fresh Pork and Ham Cuts: Cook to internal temp of 145F/63C held for 15 sec.
	Sauce, BBQ	1 2/3 Cup	1 Qt		Cut drained pork as desired (sliced, shredded or chopped). Add barbecue sauce reheat. Sauce can be heated separately and served on the side if desired. Serve 2 oz meat on warmed buns.	
4	Bun Hamburger White Wheat RTS	10 each	25 each	50 each	100 each	Sauce can be neated separately and served on the side in desired. Serve 2 of meat on warmed burs.
5						CCP Maintain: Product held at >135F/57C Temperature should be taken every 2 hours during holding. *Maintaining at the proper temperature will present no food safety issue; long hot holding times can affect food quality.
6						CCP Cool: Product must reach 135F/57C to 70F/21C within 2 hrs and 70F/21C to 40F/4C within 4 hrs.
7						CCP Reheat: To internal temperature of 165F/74C held for at least 15 seconds.



SERV	/ING SIZE	ALLERGENS						
1	each	Contains: AllergenWheat						
		NUTRIENTS PER SERV	ING					
CALORIES	CARBOHYDRATES	PROTEIN	TOTAL FAT	CALCIUM	SODIUM			
120 kcal	19 g	5 g	3 g	75 mg	100 mg			

	INGREDIENTS	SERVINGS 10	SERVINGS 25	SERVINGS 50	SERVINGS 100	PREPARATION STEP
1						*WASH HANDS before beginning preparation & SANITIZE surfaces & equipment.
2						Use as desired.



COOK METHOD	SERVING SIZE		ALLERGENS					
Bake	1/2 Cup		Contains: Potatoes, Sweet, Potatoes					
		NUTRIENTS PER SERV	ING					
CALORIES	CARBOHYDRATES	PROTEIN	TOTAL FAT	CALCIUM	SODIUM			
120 kcal	15 g	1 g	6 g	30 mg	125 mg			

	INGREDIENTS	SERVINGS 10	SERVINGS 25	SERVINGS 50	SERVINGS 100	PREPARATION STEP
	Potato, Sweet Fries Waffle Frz	1 lb 4 Oz	3 lb 2 Oz	6 lb 4 Oz	12 lb 8 Oz	WASH HANDS before beginning preparation. SANITIZE surfaces & equipment. Cook according to package instructions on greased baking sheets.
2						*Maintain >140F/60C

СООК ТЕМР	COOK METHOD	SERVING SIZE	VING SIZE ALLERGENS					
0.0 °F	Saute	1/2 Cup	Contains: AllergenMilk, Corn, Garlic, Beans/Legumes, Tomato					
			NUTRIENTS PER SERV	ING				
CALORIES	CARB	CARBOHYDRATES		TOTAL FAT	CALCIUM	SODIUM		
100 kcal		15 g		3 g 4.5 g		55 mg		

	INGREDIENTS	SERVINGS 10	SERVINGS 25	SERVINGS 50	SERVINGS 100	INGREDIENT PREP	PREPARATION STEP
1							WASH HANDS before beginning preparation & SANITIZE surfaces & equipment.
2	Spread Garlic Butter	1.5 Oz	4 Oz	8 Oz	1 lb	Prepared	Prepare Garlic Butter per separate recipe.
	Corn, Whole Kernel Frz	1 lb	2 lb 8 Oz	5 lb	10 lb	Thawed	Saute Corn, Green Beans, and Tomatoes in Garlic Butter until crisp-tender. Season with Salt and Pepper.
2	Green Beans, Whole Fresh	1 lb 8 Oz	3 lb 12 Oz	7 lb 8 Oz	15 lb	Blanched	
3	Tomato, Grape Fresh	8 Oz	1 lb 4 Oz	2 lb 8 Oz	5 lb	Halved	
	Salt, lodized	1/4 tsp	1/2 tsp	1 tsp	2 tsp		
	Pepper, Black Ground	1/4 tsp	1/2 tsp	1 tsp	2 tsp		

vv

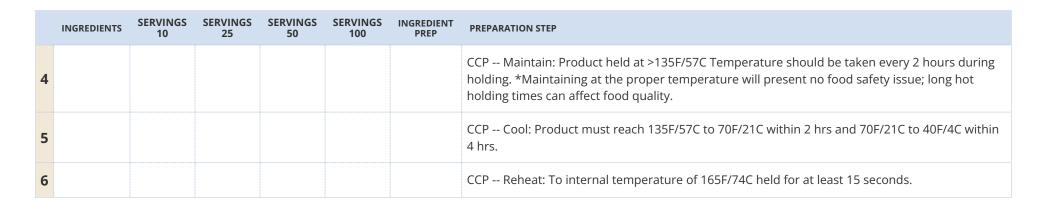
dietar

solutions

Health & Human Services

Dakota

Be Legendary.









СООК МЕТНОД	SERVING SIZE		ALLERGENS							
Mix & Chill	1 Oz		Contains: AllergenMilk, Garlic							
NUTRIENTS PER SERVING										
CALORIES	CARBOHYDRATES	PROTEIN	TOTAL FAT	CALCIUM	SODIUM					
220 kcal	0 g	0 g	25 g	20 mg	5 mg					

	INGREDIENTS	SERVINGS 10	SERVINGS 25	SERVINGS 50	SERVINGS 100	INGREDIENT PREP	PREPARATION STEP
1							WASH HANDS before beginning preparation & SANITIZE surfaces & equipment.
2	Butter, Unsalted Bulk	10.5 Oz	1 lb 11 Oz	3 lb 5 Oz	6 lb 11 Oz		Blend butter with a mixer 10 minutes until light and fluffy.
	Garlic, Whole Fresh	1 Tbsp	2 Tbsp 2 tsp	1/3 Cup	2/3 Cup	Minced	Add garlic and blend for 1 minute. Add thyme and blend for 1 minute. Add parsley and blend for 5 minutes until mixed thoroughly.
3	Thyme, Ground	1/2 tsp	1 1/4 tsp	3 tsp	3 tsp 1 Tbsp 2 tsp		
	Parsley, Fresh	1 1/2 tsp	1 Tbsp 1 tsp	2 Tbsp 2 tsp	1/3 Cup	Minced	
4							CCP Maintain <40F/4C.



	SERVING SIZE	ALLERGENS					
	1 each	Contains: Tomato					
		NUTRIENTS PER SERVI	NG				
CALORIES	CARBOHYDRATES	PROTEIN	TOTAL FAT	CALCIUM	SODIUM		
5 kcal	2 g	0 g	0 g	0 mg	65 mg		

	INGREDIENTS	SERVINGS 10	SERVINGS 25	SERVINGS 50	SERVINGS 100	PREPARATION STEP
1						WASH HANDS before beginning preparation & SANITIZE surfaces & equipment.
2						Portion according to serving size.



SE	RVING SIZE	ALLERGENS							
	1 each	GContains: AllergenMilk							
	NUTRIENTS PER SERVING								
CALORIES	CARBOHYDRATES	PROTEIN	TOTAL FAT	CALCIUM	SODIUM				
25 kcal	0 g	0 g	3 g	0 mg	35 mg				

	INGREDIENTS	SERVINGS 10	SERVINGS 25	SERVINGS 50	SERVINGS 100	PREPARATION STEP
1						WASH HANDS before beginning preparation & SANITIZE surfaces & equipment.
2						Portion according to serving size.



	SERVING SIZE					ł	ALLERGENS			
	1/2 Cup			Conta	ins: Pineap	ple, Cherry, P	each, AllergenSoy, Citrus,	Bananas, Pear		
					NUTRI	ENTS PER SERVIN	IG			
	CALORIES	CARBO	CARBOHYDRATES			TEIN	TOTAL FAT	CALCIUM	SODIUM	
	60 kcal		14 g		1	g	1 g	10 mg	10 mg	
	INGREDIENTS	SERVINGS 10	SERVINGS 25	SERVINGS 50	SERVINGS 100	INGREDIENT PREP	PREPARATION STEP			
1							WASH HANDS before beginning preparation & SANITIZE surfaces & equipment.			
2	Topping, Whip Non-Dairy Bag Frz	1/2 Cup	1 1/8 Cup	2 1/4 Cup	1 1/8 Qt		Whip topping per manufacturer's instructions.			
2	Marshmallows, Mini	3/4 Cup	2 Cup	1 Qt	2 Qt		Mix fruit cocktail and marshmallows.			
3	Fruit Cocktail, JcPk	1 2/3 Cup	1 Qt	2 Qt	1 Gal	Drained				
Λ	Banana Whole Fresh	3/4 Cup	2 Cup	1 Qt	2 Qt	Diced	Combine all fruits and mix	k lightly. Chill.		
4	Orange, Mandarin JcPk	1 2/3 Cup	1 Qt	2 Qt	1 Gal	Diced				
5							Stir in whipped topping ju	st before serving.		
6							CCP Maintain <40F/4C; discard unused product.			
7							Notes: Whipped topping f/dry powder may be substituted for whipped topping f/frz.			



	SERVING SIZE	ALLERGENS					
	1 each	Q Contains: Bananas					
		NUTRIENTS PER SERVIN	١G				
CALORIES	CARBOHYDRATES	PROTEIN	TOTAL FAT	CALCIUM	SODIUM		
100 kcal 26 g		2 g	0 g	10 mg	5 mg		

	INGREDIENTS	SERVINGS 10	SERVINGS 25	SERVINGS 50	SERVINGS 100	PREPARATION STEP
1						WASH HANDS before beginning preparation & SANITIZE surfaces & equipment.
2						Portion according to serving size.



SERVI	NG SIZE	ALLERGENS					
8 f	l. oz	Contains: AllergenMilk					
		NUTRIENTS PER SERVI	NG				
CALORIES	CARBOHYDRATES	PROTEIN	TOTAL FAT	CALCIUM	SODIUM		
100 kcal	13 g	9 g	2.5 g	350 mg	110 mg		

	INGREDIENTS	SERVINGS 10	SERVINGS 25	SERVINGS 50	SERVINGS 100	PREPARATION STEP
1						WASH HANDS before beginning preparation & SANITIZE surfaces & equipment.
2						Portion according to serving size.
3						CCP Maintain <40F/4C.



COOK METHOD	SERVING SI	ZE	ALLERGENS				
Chill	1 Cup		Contains: Cucumber, Tomato				
		NUTRIENTS PER SE	RVING				
CALORIES	CALORIES CARBOHYDRATES		TOTAL FAT	CALCIUM	SODIUM		
25 kcal	6 g	2 g	0 g	40 mg	15 mg		

	INGREDIENTS	SERVINGS 10	SERVINGS 25	SERVINGS 50	SERVINGS 100	INGREDIENT PREP	PREPARATION STEP
	Lettuce, Iceberg	0.8 head	2 head	4 head	8 head	Diced	WASH HANDS before beginning preparation. SANITIZE surfaces & equipment. Place 1cup Lettuce in serving bowl or plate. Top with Tomatoes and Cucumbers.
1	Lettuce, Romaine Fresh	14.5 Oz	2 lb 4 Oz	4 lb 8 Oz	9 lb	Diced	Place Tcup Lettuce in serving bown of plate. Top with forhatoes and cucumbers.
'	Tomato, Grape Fresh	1 2/3 Cup	1 Qt	2 Qt	1 Gal		
	Cucumber, Fresh	9.5 Oz	1 lb 8 Oz	3 lb	6 lb	Peeled & Sliced	



COOK TIME	СООК ТЕМР	COOK METHOD	SERVING SIZE	ALLERGENS							
45 Min	350.0 °F	Bake	1 Cup	Gontains: Onion, Corn, AllergenMilk, Mushroom, AllergenWheat, Chicken, Garlic, AllergenSoy							
	NUTRIENTS PER SERVING										
CALO	RIES	CARBO	OHYDRATES	PROTEIN	TOTAL FAT	CALCIUM	SODIUM				
380	380 kcal 34 g		28 g	14 g	200 mg	330 mg					

	INGREDIENTS	SERVINGS 10	SERVINGS 25	SERVINGS 50	SERVINGS 100	INGREDIENT PREP	PREPARATION STEP		
1							WASH HANDS before beginning preparation & SANITIZE surfaces & equipment.		
2	Pasta, Spaghetti Dry	10 Oz	1 lb 9 Oz	3 lb 2 Oz	6 lb 4 Oz		Add pasta to boiling water and cook 8-10 minutes or to desired doneness, drain. Or prepare pasta as per package instructions. Maintain >135F/57C.		
	Pimento, Pieces Cnd	1 Tbsp 2 tsp	1/4 Cup	1/2 Cup	1.0 Cup		Saute onions and mushrooms in margarine. Stir flour and seasonings into sauteed vegetables.		
	Parsley, Dried	1 1/4 tsp	1 Tbsp	2 Tbsp 1 tsp	1/4 Cup				
3	Mushrooms, Pieces Cnd	5.5 Oz	14 Oz	1 lb 12 Oz	3 lb 8 Oz	Chopped			
	Margarine, Solids	1/3 Cup	3/4 Cup	1 3/4 Cup	3 1/2 Cup	Melted			
	Flour, All Purpose	1/3 Cup	3/4 Cup	1 3/4 Cup	3 1/2 Cup				



Chicken Spaghetti f/Pulled (Chicken Spaghetti)

	INGREDIENTS	SERVINGS 10	SERVINGS 25	SERVINGS 50	SERVINGS 100	INGREDIENT PREP	PREPARATION STEP
	Pepper, Black Ground	1/4 tsp	1/2 tsp	1 1/8 tsp	2 1/8 tsp		
	Milk, 2% Bulk	3 1/3 Cup	2 1/8 Qt	1 Gal	2 Gal 1 Cup		Add milk and chicken base, stirring constantly. Cook until thickened. *Maintain at >140F.
	Pepper, Black Ground	1/8 tsp	1/2 tsp	3/4 tsp	1 1/2 tsp		
4	Base, Chicken Paste LS G- F	1 Tbsp	2 Tbsp 2 tsp	1/3 Cup	2/3 Cup		
	Onion, Yellow	2 Tbsp 2 tsp	1/2 Cup	3/4 Cup	1 3/4 Cup	Chopped Fine	
	Flour, All Purpose	1/4 Cup	2/3 Cup	1 1/4 Cup	2 1/2 Cup		
5	Chicken, Meat Pulled Ckd	1 lb 6 Oz	3 lb 8 Oz	6 lb 15 Oz	13 lb 14 Oz	Diced	Combine cooked spaghetti, chicken and sauce. Scale into greased baking pans. CCP Maintain <40F/4C until ready to bake. Sprinkle 8 oz cheese over top of each pan just before baking. Bake immediately for 40-45 min until cheese bubbles and product reaches *internal temp. of >165F/74C for 15 secs.
3	Cheese, Mozzarella Shredded	3.5 Oz	9 Oz	1 lb 2 Oz	2 lb 3 Oz		
6							CCP Maintain >135F/57C for only 4 hrs.
7							CCP Cool: Product must reach 135F to 70F within 2 hrs and from 70F to 40F within 4 hrs.



СООК ТЕМР	COOK METHOD	SERVING SIZE	ALLERGENS								
0.0 °F	Steam	1/2 Cup	Contains: Carrots, Beans/Legumes, Cauliflower, AllergenMilk, AllergenSoy								
	NUTRIENTS PER SERVING										
CALORIES		CARBOHYDRATES	PROTEIN	TOTAL FAT	CALCIUM	SODIUM					
80 kcal		12 g	3 g	2 g	30 mg	50 mg					

	INGREDIENTS	SERVINGS 10	SERVINGS 25	SERVINGS 50	SERVINGS 100	PREPARATION STEP
1						WASH HANDS before beginning preparation & SANITIZE surfaces & equipment.
	Vegetable Mix, Italian Frz	2 lb	5 lb	10 lb	20 lb	Steam or boil vegetables until tender. Add seasonings and mix well.
2	Margarine, Solids	1 Tbsp 2 tsp	1/4 Cup	1/2 Cup	1 Cup	
	Oregano, Dry	1/2 tsp	1 tsp	2 tsp	1 Tbsp 1 tsp	
	Basil, Dried Leaves	1/4 tsp	1/2 tsp	1 tsp	2 tsp	
3						CCP Maintain: Product held at >135F/57C Temperature should be taken every 2 hours during holding. *Maintaining at the proper temperature will present no food safety issue; long hot holding times can affect food quality.
4						CCP Cool: Product must reach 135F/57C to 70F/21C within 2 hrs and 70F/21C to 40F/4C within 4 hrs.
5						CCP Reheat: To internal temperature of 165F/74C held for at least 15 seconds.



	SERVING SIZE	ALLERGENS			
	1 each	None			
		NUTRIENTS PER SERVII	NG		
CALORIES	CARBOHYDRATES	PROTEIN	TOTAL FAT	CALCIUM	SODIUM
15 kcal	2 g	0 g	1 g	0 mg	135 mg

	INGREDIENTS	SERVINGS 10	SERVINGS 25	SERVINGS 50	SERVINGS 100	PREPARATION STEP
1						WASH HANDS before beginning preparation & SANITIZE surfaces & equipment.
2						Portion according to serving size.



SE	RVING SIZE	ALLERGENS						
	1 each	Contains: AllergenMilk						
NUTRIENTS PER SERVING								
CALORIES	CARBOHYDRATES	PROTEIN	TOTAL FAT	CALCIUM	SODIUM			
25 kcal	0 g	0 g	3 g	0 mg	35 mg			

	INGREDIENTS	SERVINGS 10	SERVINGS 25	SERVINGS 50	SERVINGS 100	PREPARATION STEP
1						WASH HANDS before beginning preparation & SANITIZE surfaces & equipment.
2						Portion according to serving size.



СООК ТІМЕ	COOK TEMP	COOK METHOD	SERVING SIZE	ALLERGENS							
45 Min	350.0 °F	Bake	1/2 Cup	Contains: AllergenWheat, Corn, Citrus, AllergenMilk, Peach, AllergenSoy, Cinnamon							
	NUTRIENTS PER SERVING										
CALOF	RIES	CARBOHY	DRATES	PROTEIN	TOTAL FAT	CALCIUM	SODIUM				
240 kcal		47	g	3 g	6 g	30 mg	60 mg				

	INGREDIENTS	SERVINGS 10	SERVINGS 25	SERVINGS 50	SERVINGS 100	INGREDIENT PREP	PREPARATION STEP
1							WASH HANDS before beginning preparation & SANITIZE surfaces & equipment.
2	Juice, Lemon RTS	1 3/4 tsp	1 Tbsp 2 tsp	3 Tbsp	1/3 Cup		Preprep: Drain fruit, reserving juice. Heat juices to boiling.
2	Peaches, Sliced JcPk	1 1/2 Qt	3 3/4 Qt	1 Gal 5 Cup	3 Gal 5 Cup	Drained	
3	Cornstarch	3 Tbsp 2 tsp	1/2 Cup	1 1/8 Cup	2 1/4 Cup		Mix cornstarch and water until smooth. Add to hot juice while stirring briskly with a wire whip. Cook until thickened.
	Water, Tap	1/3 Cup	3/4 Cup	1 1/2 Cup	3 Cup		
4	Sugar, Granulated Bulk	2/3 Cup	1 1/2 Cup	3 1/8 Cup	1 1/2 Qt		Add sugar. Bring to boiling point.
5							Add drained fruit. Mix carefully. Cool. Pour into greased baking pan(s).
6	Margarine, Solids	1/3 Cup	3/4 Cup	1 1/2 Cup	3 1/8 Cup		Combine remaining ingredients in a bowl and mix until crumbly. Spread evenly over fruit.

Page 2 of 2 dietary NORTH Dakota Health & Human Services Be Legendary solutions

Crisp Peach Hmd (Peach Crisp)

	INGREDIENTS	SERVINGS 10	SERVINGS 25	SERVINGS 50	SERVINGS 100	INGREDIENT PREP	PREPARATION STEP
	Flour, All Purpose	1/3 Cup	3/4 Cup	1 1/2 Cup	3 1/8 Cup		
	Sugar, Brown Light	1/3 Cup	3/4 Cup	1 1/2 Cup	3 1/8 Cup		
	Cinnamon, Ground	1 1/2 tsp	1 Tbsp 1 tsp	2 Tbsp 2 tsp	1/3 Cup		
	Cereal, Oatmeal Quick	2/3 Cup	1 1/2 Cup	3 1/8 Cup	1 1/2 Qt		
7							Bake at 350F/177C for 45 mins, checking periodically to avoid excess browning.
8							CCP Maintain: Product held at >135F/57C Temperature should be taken every 2 hours during holding. *Maintaining at the proper temperature will present no food safety issue; long hot holding times can affect food quality.
9							CCP Cool: Product must reach 135F/57C to 70F/21C within 2 hrs and 70F/21C to 40F/4C within 4 hrs.
10							CCP Reheat: To internal temperature of 165F/74C held for at least 15 seconds.



SERVI	NG SIZE	ALLERGENS						
8 f	il. oz	GContains: AllergenMilk						
		NUTRIENTS PER SERVI	NG					
CALORIES	CARBOHYDRATES	PROTEIN	TOTAL FAT	CALCIUM	SODIUM			
100 kcal	13 g	9 g	2.5 g	350 mg	110 mg			

	INGREDIENTS	SERVINGS 10	SERVINGS 25	SERVINGS 50	SERVINGS 100	PREPARATION STEP
1						WASH HANDS before beginning preparation & SANITIZE surfaces & equipment.
2						Portion according to serving size.
3						CCP Maintain <40F/4C.



СООК ТЕМР	COOK METHOD	SERVING SIZE	ALLERGENS								
0.0 °F	Chill 1 Cup		Contains: AllergenEggs, Onion, Spinach, AllergenMilk, Celery								
	NUTRIENTS PER SERVING										
CALORIES	CARBO	OHYDRATES	PROTEIN	TOTAL FAT	CALCIUM	SODIUM					
70 kcal	70 kcal 4 g			4.5 g	175 mg	140 mg					

	INGREDIENTS	SERVINGS 10	SERVINGS 25	SERVINGS 50	SERVINGS 100	INGREDIENT PREP	PREPARATION STEP
1	Spinach, Fresh	1 lb 12 Oz	4 lb 6 Oz	8 lb 12 Oz	17 lb 8 Oz		WASH HANDS before beginning preparation. SANITIZE surfaces & equipment. Preprep: Wash and drain. Cut Spinach in bite size pieces. Dice Onion and Celery. Shred Cheese.
	Egg Boiled Hard Whole RTS	2 each	5 each	10 each	20 each		Cut Eggs in half lengthwise. Maintain <40F.
	Onion, Yellow 1 Oz		3 Oz	6 Oz	12 Oz	Chopped	Combine all ingredients and mix lightly.
3	Celery, Fresh	1.5 Oz	4 Oz	8 Oz	16 Oz	Chopped	
	Cheese, Cheddar Shredded	3 Oz	8 Oz	16 Oz	1 lb 16 Oz		
4							CCP Maintain <40F.



SER	VING SIZE	ALLERGENS							
1	each	Contains: AllergenEggs							
		NUTRIENTS PER SERVI	NG						
CALORIES	CARBOHYDRATES	PROTEIN	TOTAL FAT	CALCIUM	SODIUM				
80 kcal	1 g	7 g	5 g	30 mg	65 mg				

	INGREDIENTS	SERVINGS 10	SERVINGS 25	SERVINGS 50	SERVINGS 100	PREPARATION STEP
1						WASH HANDS before beginning preparation & SANITIZE surfaces & equipment.
2						Prepare product as per package instructions.
3						Portion according to serving size.
4						CCP Maintain <40F/4C; discard unused product.



COOK TIME	COOK-END TEMP	COOK METHOD	SERVING SIZE	ALLERGENS						
40 Min	40 Min 155 °F Simmer 3/4 Cup		3/4 Cup	Contains: Onion, Garlic, Corn, Beef, Mushroom, AllergenMilk, AllergenWheat, AllergenFish, AllergenSoy						
	NUTRIENTS PER SERVING									

CALORIES	CARBOHYDRATES	PROTEIN	TOTAL FAT	CALCIUM	SODIUM					
170 kcal	8 g	19 g	8 g	40 mg	200 mg					

	INGREDIENTS	SERVINGS 10	SERVINGS 25	SERVINGS 50	SERVINGS 100	INGREDIENT PREP	PREPARATION STEP
1	Beef, Cubes Raw	2 lb 2 Oz	5 lb 5 Oz	10 lb 11 Oz	21 lb 5 Oz	Thawed	WASH HANDS before beginning preparation & SANITIZE surfaces & equipment.
	Onion, Yellow	4 Oz	10 Oz	1 lb 4 Oz	2 lb 8 Oz	Minced	
	Margarine, Solids	2 tsp	2 Tbsp	1/4 Cup	1/2 Cup	Melted	Cut meat in 1" cubes. Brown meat in margarine. Add onion and seasonings.
2	Garlic, Powder	1/2 tsp	1 tsp	2 tsp	1 Tbsp 1 tsp		
	Pepper, Black Ground	1/4 tsp	1/2 tsp	1 tsp	2 tsp		
2	Water, Tap	1 3/4 Cup	1 1/8 Qt	2 1/4 Qt	1 Gal 1 Cup		Make beef stock from water & base. Heat stock; add to meat. Simmer 35-40 min, until meat is tender.
3	Base, Beef Paste LS G-F	2 tsp	2 Tbsp	1/4 Cup	1/2 Cup		

Beef Stroganoff f/Cubes (Beef Stroganoff)

	INGREDIENTS	SERVINGS 10	SERVINGS 25	SERVINGS 50	SERVINGS 100	INGREDIENT PREP	PREPARATION STEP
4							For Ground Meat (Beef, Pork, Veal, Lamb, Fish) and Eggs: Cook to internal temp of 155F/68C held for 17 seconds.
	Sauce, Worcestershire	2 Tbsp 1 tsp	1/3 Cup	3/4 Cup	1 1/2 Cup		Mix flour, water and worcestershire sauce. Stir until smooth. Add to meat while stirring and cook until thickened.
5	Water, Tap	1/3 Cup	1 Cup	2 Cup	1 Qt		
	Flour, All Purpose	1.5 Oz	4 Oz	8 Oz	1 lb		
6	Mushrooms, Pieces Cnd	1/2 Cup	1 1/4 Cup	2 1/2 Cup	1 1/4 Qt		Add mushrooms to meat.
7	Sour Cream, Real Bulk	3/4 Cup	2 Cup	1 Qt	2 Qt		Just before serving, add sour cream to meat mixture, stirring constantly. Cook and stir until thickened.
8							CCP Maintain: Product held at >135F/57C Temperature should be taken every 2 hours during holding. *Maintaining at the proper temperature will present no food safety issue; long hot holding times can affect food quality.
9							CCP Cool: Product must reach 135F/57C to 70F/21C within 2 hrs and 70F/21C to 40F/4C within 4 hrs.
10							CCP Reheat: To internal temperature of 165F/74C held for at least 15 seconds.



СООК ТЕМР	COOK METHOD	SERVING SIZE	ALLERGENS								
0.0 °F	Boil	1/2 Cup	Contains: AllergenWheat, AllergenEggs, AllergenMilk, AllergenSoy								
	NUTRIENTS PER SERVING										
CALORIES	CAF	RBOHYDRATES	PROTEIN	TOTAL FAT	CALCIUM	SODIUM					
120 kcal		20 g	4 g	3 g	20 mg 125 mg						

	INGREDIENTS	SERVINGS 10	SERVINGS 25	SERVINGS 50	SERVINGS 100	INGREDIENT PREP	PREPARATION STEP
1							WASH HANDS before beginning preparation & SANITIZE surfaces & equipment.
2	Salt, Iodized	1/2 tsp	1 tsp	2 tsp	1 Tbsp 1 tsp		Bring water and salt to a boil.
2	Water, Tap	2 1/2 Qt	1 Gal 3 Cup	3 Gal	6 Gal		
3	Noodles, Egg Dry	9.5 Oz	1 lb 8 Oz	3 lb	6 lb		Add pasta gradually while stirring. Reheat to boiling temp. Cook uncovered at a fast boil until tender, about 10 min. Test for doneness. Noodles should still be firm to the bite. Stir occasionally to help prevent sticking. Drain.
4	Parsley, Dried	1 Tbsp 2 tsp	1/4 Cup	1/2 Cup	1 Cup		Stir in margarine and parsley.
4	Margarine, Solids	1 Tbsp 2 tsp	1/4 Cup	1/2 Cup	1 Cup	Melted	
5							CCP Maintain: Product held at >135F/57C Temperature should be taken every 2 hours during holding. *Maintaining at the proper temperature will present no food safety issue; long hot holding times can affect food quality.



Noodles Parslied (Parslied Noodles)

	INGREDIENTS	SERVINGS 10	SERVINGS 25	SERVINGS 50	SERVINGS 100	INGREDIENT PREP	PREPARATION STEP
6							CCP Cool: Product must reach 135F/57C to 70F/21C within 2 hrs and 70F/21C to 40F/4C within 4 hrs.
7							CCP Reheat: To internal temperature of 165F/74C held for at least 15 seconds.



СООК ТЕМР	COOK METHOD	SERVING SIZE		ALLERGENS							
0.0 °F	Cook	1/2 Cup	Ocontains: Carrots, Celery, Garlic, Corn, AllergenSoy, AllergenMilk, Citrus, Tomato, Onion								
	NUTRIENTS PER SERVING										
CALORIE	S	CARBOHYDRATES		PROTEIN	TOTAL FAT	CALCIUM	SODIUM				
50 kca	I	8 g		1 g	2.5 g	40 mg	75 mg				

	INGREDIENTS	SERVINGS 10	SERVINGS 25	SERVINGS 50	SERVINGS 100	INGREDIENT PREP	PREPARATION STEP
1							WASH HANDS before beginning preparation & SANITIZE surfaces & equipment.
2	Base, Vegetable Paste LS G-F	1/2 tsp	1 tsp	2 tsp	1 Tbsp 1 tsp		Steam or boil with base.
	Carrot, Sliced Frz	2 lb	5 lb	10 lb	20 lb		
	Margarine, Solids	1 Oz	2 Oz	4 Oz	8 Oz	Melted	Season with melted margarine, pepper and lemon juice.
3	Pepper, Black Ground	1/8 tsp	1/8 tsp	1/4 tsp	3/4 tsp		
	Juice, Lemon RTS	2 tsp	2 Tbsp	1/4 Cup	1/2 Cup		
4	Parsley, Dried	2 tsp	2 Tbsp	1/4 Cup	1/2 Cup		Sprinkle with parsley.
5							CCP Maintain: Product held at >135F/57C Temperature should be taken every 2 hours during holding. *Maintaining at the proper temperature will present no food safety issue; long hot holding times can affect food quality.



Carrot Savory f/Frz (Savory Carrots)

	INGREDIENTS	SERVINGS 10	SERVINGS 25	SERVINGS 50	SERVINGS 100	INGREDIENT PREP	PREPARATION STEP
6							CCP Cool: Product must reach 135F/57C to 70F/21C within 2 hrs and 70F/21C to 40F/4C within 4 hrs.
7							CCP Reheat: To internal temperature of 165F/74C held for at least 15 seconds.

Roll Wheat f/RTB Dough (Wheat Dinner Roll)



СООК ТІМЕ	COOK TIME COOK TEMP COOK-END TEMP		COOK METHOD	COOK METHOD SERVING SIZE		ALLERGENS			
20 Min 350.0 °F 145 °F		Bake	Bake 1 each		Contains: AllergenWheat, AllergenSoy				
			NUTRIENTS PE	ER SERVING					
CALORIES		CARBOHYDRATES		ΤΟΤΑ	L FAT	CALCIUM	SODIUM		
110 kcal		22 g	4 g	2	g	50 mg	230 mg		

	INGREDIENTS	SERVINGS 10	SERVINGS 25	SERVINGS 50	SERVINGS 100	PREPARATION STEP
1						WASH HANDS before beginning preparation & SANITIZE surfaces & equipment.
2						Prepare product as per package instructions.
3	Roll Dough, Whole Wheat	10 each	25 each	50 each	100 each	Place rolls 2 inches apart on baking sheet and bake at 350F/177C until golden brown.
4						For Milk & Cheese or non-hazardous items: Cook to internal temp of 145F/62C held for 15 sec.
5						CCP Maintain <40F/4C



	SERVING SIZE		ALLERGENS			
	1 each	None				
		NUTRIENTS PER SERVI	NG			
CALORIES	CARBOHYDRATES	PROTEIN	TOTAL FAT	CALCIUM	SODIUM	
15 kcal	2 g	0 g	1 g	0 mg	135 mg	

	INGREDIENTS	SERVINGS 10	SERVINGS 25	SERVINGS 50	SERVINGS 100	PREPARATION STEP
1						WASH HANDS before beginning preparation & SANITIZE surfaces & equipment.
2						Portion according to serving size.



SE	RVING SIZE		ALLERGENS					
	1 each	GContains: AllergenMilk						
NUTRIENTS PER SERVING								
CALORIES	CARBOHYDRATES	PROTEIN	TOTAL FAT	CALCIUM	SODIUM			
25 kcal	0 g	0 g	3 g	0 mg	35 mg			

	INGREDIENTS	SERVINGS 10	SERVINGS 25	SERVINGS 50	SERVINGS 100	PREPARATION STEP
1						WASH HANDS before beginning preparation & SANITIZE surfaces & equipment.
2						Portion according to serving size.



СООК ТЕМР	COOK METHOD	SERVING SIZE	SERVING SIZE ALLERGENS					
0.0 °F	Mix & Chill	1/2 Cup		Contains: Strawberry, Pork & Products, Pineapple				
			NUTRIENTS PER SERV	ING				
CALORIES	CARBOHYDF	RATES	PROTEIN	TOTAL FAT	CALCIUM	SODIUM		
80 kcal	80 kcal 22 g			0 g	20 mg	15 mg		

	INGREDIENTS	SERVINGS 10	SERVINGS 25	SERVINGS 50	SERVINGS 100	PREPARATION STEP
1	Pineapple, Chunks JcPk	2 lb 11 Oz	6 lb 11 Oz	13 lb 5 Oz	26 lb 11 Oz	WASH HANDS before beginning preparation & SANITIZE surfaces & equipment.
2	Gelatin, Dry Strawberry	1 Oz	2 Oz	4 Oz	8 Oz	Lightly drain fruit.
3						Sprinkle gelatin powder over fruit and stir gently.
4						Let fruit stand for 30 min before serving.
5						CCP Maintain <40F/4C



SERVI	NG SIZE	ALLERGENS						
8 f	il. oz	Contains: AllergenMilk						
		NUTRIENTS PER SERVI	NG					
CALORIES	CARBOHYDRATES	PROTEIN	TOTAL FAT	CALCIUM	SODIUM			
100 kcal	13 g	9 g	2.5 g	350 mg	110 mg			

	INGREDIENTS	SERVINGS 10	SERVINGS 25	SERVINGS 50	SERVINGS 100	PREPARATION STEP
1						WASH HANDS before beginning preparation & SANITIZE surfaces & equipment.
2						Portion according to serving size.
3						CCP Maintain <40F/4C.

Chicken Pieces Brd Fried RTB Frz (Fried Chicken)



COOK-END TEMP	COOK METHOD	SERVING SIZE	ALLERGENS							
145 °F	145 °F Deep Fry 3 Oz		Contains: AllergenSoy, Chicken, AllergenEggs, AllergenWheat							
	NUTRIENTS PER SERVING									
CALORIES	CARBOHYD	RATES	PROTEIN	TOTAL FAT	CALCIUM	SODIUM				
160 kcal	7 g		15 g	9 g	20 mg	310 mg				

	INGREDIENTS	SERVINGS 10	SERVINGS 25	SERVINGS 50	SERVINGS 100	PREPARATION STEP
1						*WASH HANDS before beginning preparation & SANITIZE surfaces & equipment.
2						Prepare product as per package instructions.
3						CCP Maintain >140F/60C. Temperature should be taken every 2 hours during holding. *Maintaining at the proper temperature will present no food safety issue; long hot holding times can affect food quality. Refer to local or regional public health regulations for specific times. CCP Cool: Product must reach 140F/60C to 70F/21C within 2 hrs and 70F/21C to 40F/4C within 4 hrs. CCP Reheat: To internal temp of 165F/74C held 15 sec within 2 hrs - one time only.

Potato Sliced Parslied f/Fresh (Parslied Potatoes)

СООК ТЕМР	COOK METHOD	COOK METHOD SERVING UTENSIL			ALLERGENS					
350.0 °F	350.0 °F Bake 4z Sp		1/2 Cup	Contains: Potatoes, AllergenMilk, AllergenSoy						
	NUTRIENTS PER SERVING									
CALORIES	CALORIES CARBOH		PROTEIN	TOTAL FAT	CALCIUM	SODIUM				
140 kcal		30 g	3 g	1.5 g	10 mg	70 mg				

	INGREDIENTS	SERVINGS 10	SERVINGS 25	SERVINGS 50	SERVINGS 100	INGREDIENT PREP	PREPARATION STEP
1							WASH HANDS before beginning preparation & SANITIZE surfaces & equipment.
2	Potato, Russet/Baking Fresh	3 lb	7 lb 8 Oz	15 lb	30 lb	Peeled & Sliced	Steam/Boil Potatoes until just tender.
	Parsley, Dried	1 Tbsp 1 tsp	3 Tbsp	1/3 Cup			Place Potatoes in greased counter pan. Melt Margarine; add Seasoning; drizzle over Potatoes and cover with foil. Bake until tender and cooked through.
3	Margarine, Solids	1 Tbsp 1 tsp	3 Tbsp	1/3 Cup	3/4 Cup	up	
	Salt, lodized	1/4 tsp	1/2 tsp	1 tsp	2 tsp		
4							CCP - Maintain >140F for only 4 hrs.
5							CCP - Cool: Product must reach 140F/60C to 70F/21C within 2 hrs and 70F/21C to 40F/4C within 4 hrs.
6							CCP - Reheat: To internal temp of 165F/74C held 15 sec within 2 hr - one time only.
7							NOTES: May use Redskin or New instead of White Potatoes.



Potato Sliced Parslied f/Fresh (Parslied Potatoes)

	INGREDIENTS	SERVINGS 10	SERVINGS 25	SERVINGS 50	SERVINGS 100	INGREDIENT PREP	PREPARATION STEP
8							Cook Time: 15-25 min



СООК ТЕМР	COOK METHOD	SERVING SIZE	ALLERGENS							
0.0 °F	Steam 1/2 Cup		Contains: AllergenMilk, Peas, Carrots, Corn, AllergenSoy							
	NUTRIENTS PER SERVING									
CALORIES	CARBOH	IYDRATES	PROTEIN	TOTAL FAT	CALCIUM	SODIUM				
80 kcal	1:	2 g	3 g	3 g 2 g		50 mg				

	INGREDIENTS	SERVINGS 10	SERVINGS 25	SERVINGS 50	SERVINGS 100	INGREDIENT PREP	PREPARATION STEP
1							WASH HANDS before beginning preparation & SANITIZE surfaces & equipment.
2	Vegetable Mix, 4 Way Frz	2 lb	5 lb	10 lb	20 lb		Steam or boil Vegetables until just tender. Approximately 8-10 minutes. Do Not Overcook. Add Margarine & mix well.
	Margarine, Solids	1 Tbsp 2 tsp	1/4 Cup	1/2 Cup	1 Cup	Melted	
3							CCP Maintain: Product held at >135F/57C Temperature should be taken every 2 hours during holding. *Maintaining at the proper temperature will present no food safety issue; long hot holding times can affect food quality.
4							CCP Cool: Product must reach 135F/57C to 70F/21C within 2 hrs and 70F/21C to 40F/4C within 4 hrs.
5							CCP Reheat: To internal temperature of 165F/74C held for at least 15 seconds.



SERV	ING SIZE	ALLERGENS							
2	slice	Contains: AllergenWheat							
		NUTRIENTS PER SER	VING						
CALORIES	CARBOHYDRATES	PROTEIN	TOTAL FAT	CALCIUM	SODIUM				
140 kcal	24 g	6 g	2.5 g	75 mg	240 mg				

	INGREDIENTS	SERVINGS 10	SERVINGS 25	SERVINGS 50	SERVINGS 100	PREPARATION STEP
1						WASH HANDS before beginning preparation & SANITIZE surfaces & equipment.
2						Portion according to serving size.



SE	RVING SIZE	ALLERGENS							
	1 each	GContains: AllergenMilk							
		NUTRIENTS PER SERV	ING						
CALORIES	CARBOHYDRATES	PROTEIN	TOTAL FAT	CALCIUM	SODIUM				
25 kcal	0 g	0 g	3 g	0 mg	35 mg				

	INGREDIENTS	SERVINGS 10	SERVINGS 25	SERVINGS 50	SERVINGS 100	PREPARATION STEP
1						WASH HANDS before beginning preparation & SANITIZE surfaces & equipment.
2						Portion according to serving size.



COOK TIME	COOK TEMP	IP COOK METHOD SERVING SIZ		ALLERGENS						
60 Min	350.0 °F	Bake	1 each O Contains:		Cinnamon, AllergenMilk, AllergenSulphites, Apples, AllergenSoy					
	NUTRIENTS PER SERVING									
CALORI	CALORIES CARBOHYDRATES				TOTAL FAT	CALCIUM	SODIUM			
220 kcal 53 g			1 g	2 g	40 mg	75 mg				

	INGREDIENTS	SERVINGS 10	SERVINGS 25	SERVINGS 50	SERVINGS 100	INGREDIENT PREP	PREPARATION STEP
1							WASH HANDS before beginning preparation & SANITIZE surfaces & equipment.
2	Apple, Red Delicious	10 each	25 each	50 each	100 each		Wash and core apples. Arrange in 2" greased baking pan.
3	Raisins, Bulk	1.5 Oz	4 Oz	8 Oz	1 lb		Fill apple cores with raisins.
	Sugar, Brown Light	1 1/4 Cup	3 Cup	1 1/2 Qt	3 Qt		Mix together remaining ingredients and pour over top. Cover lightly, allowing steam vent. Bake for 1 hr at 350F/177C.
	Water, Tap	2/3 Cup	1 1/2 Cup	3 Cup	1 1/2 Qt		
4	Margarine, Solids	1 Tbsp 2 tsp	1/4 Cup	1/2 Cup	1 Cup	Melted	
	Salt, Iodized	1/4 tsp	1/2 tsp	1 tsp	2 tsp		
	Cinnamon, Ground	1/2 tsp	1 1/2 tsp	1 Tbsp	2 Tbsp		



Apple Baked f/Fresh (Baked Apple)

	INGREDIENTS	SERVINGS 10	SERVINGS 25	SERVINGS 50	SERVINGS 100	INGREDIENT PREP	PREPARATION STEP
5							CCP Maintain: Product held at >135F/57C Temperature should be taken every 2 hours during holding. *Maintaining at the proper temperature will present no food safety issue; long hot holding times can affect food quality.
6							CCP Cool: Product must reach 135F/57C to 70F/21C within 2 hrs and 70F/21C to 40F/4C within 4 hrs.
7							CCP Reheat: To internal temperature of 165F/74C held for at least 15 seconds.



SERVI	NG SIZE	ALLERGENS						
8 f	l. oz	<pre>@Contains: AllergenMilk</pre>						
		NUTRIENTS PER SERVI	NG					
CALORIES	CARBOHYDRATES	PROTEIN	TOTAL FAT	CALCIUM	SODIUM			
100 kcal	13 g	9 g	2.5 g	350 mg	110 mg			

	INGREDIENTS	SERVINGS 10	SERVINGS 25	SERVINGS 50	SERVINGS 100	PREPARATION STEP
1						WASH HANDS before beginning preparation & SANITIZE surfaces & equipment.
2						Portion according to serving size.
3						CCP Maintain <40F/4C.



COOK-END TEMP	COOK METHOD SERVING SIZE		ALLERGENS							
145 °F	Simmer 6 fl. oz		Contains: Tomato, Peppers Bell, Onion, Garlic, Beans/Legumes							
	NUTRIENTS PER SERVING									
CALORIES	CARBOHY	DRATES	PROTEIN	TOTAL FAT	CALCIUM	SODIUM				
90 kcal	18 į	g	6 g	0 g	50 mg	300 mg				

	INGREDIENTS	SERVINGS 10	SERVINGS 25	SERVINGS 50	SERVINGS 100	INGREDIENT PREP	PREPARATION STEP
1							WASH HANDS before beginning preparation & SANITIZE surfaces & equipment.
2	Beans, Black Dry	9 Oz	1 lb 6 Oz	2 lb 12 Oz	5 lb 8 Oz		Soak beans overnight and drain and rinse.
3	Water, Tap	1 1/2 Qt	3 1/2 Qt	1 Gal 5 Cup	3 Gal 3 Cup		Add water to beans and bring to a boil. Boil for 2 minutes. Cover. Turn off heat and allow to stand for 1 hr.
	Salt, lodized	1 1/8 tsp	3 tsp	1 Tbsp 2 tsp	3 Tbsp 2 tsp		Add seasonings to beans. Simmer until almost tender, about 45 min. If beans become too thick, add more water.
4	Cumin, Ground	1/2 tsp	1 1/4 tsp	2 3/4 tsp	1 Tbsp 2 tsp		
4	Pepper, Black Ground	1/8 tsp	1/2 tsp	1.0 tsp	1 3/4 tsp		
	Oregano, Dry	1/2 tsp	1 1/4 tsp	2 3/4 tsp	1 Tbsp 2 tsp		



Soup Bean Black Cilantro Hmd (Black Bean Cilantro Soup)

	INGREDIENTS	SERVINGS 10	SERVINGS 25	SERVINGS 50	SERVINGS 100	INGREDIENT PREP	PREPARATION STEP
	Garlic, Whole Fresh	1/2 tsp	1 1/4 tsp	2 3/4 tsp	1 Tbsp 2 tsp	Chopped Fine	
	Onion, Yellow	3 Oz	7 Oz	14 Oz	1 lb 12 Oz	Chopped	Add onion, tomato, peppers, and Worcestershire. Simmer until tender . Add more water as needed. Remove from heat and stir in cilantro. Serve immediately.
	Tomato, Diced Cnd	3/4 Cup	1 3/4 Cup	3 2/3 Cup	1 3/4 Qt		
5	Pepper, Green Fresh	1 Oz	2.5 Oz	5.5 Oz	10.5 Oz	Chopped	
	Cilantro, Raw Bunch	3 Tbsp 1 tsp	1/2 Cup	1 Cup	2 Cup	Chopped	
6							For Milk & Cheese or non-hazardous items: Cook to internal temp of 145F/62C held for 15 sec.
7							CCP Maintain: Product held at >135F/57C Temperature should be taken every 2 hours during holding. *Maintaining at the proper temperature will present no food safety issue; long hot holding times can affect food quality.
8							CCP Cool: Product must reach 135F/57C to 70F/21C within 2 hrs and 70F/21C to 40F/4C within 4 hrs.
9							CCP Reheat: To internal temperature of 165F/74C held for at least 15 seconds.



	SERVING SIZE					AL	LERGENS					
	2 each			Contains	: Corn, Tom	nato, AllergenSulphites	, Garlic, Beef, AllergenWhe	at, AllergenMilk, Onion				
						NUTRIENTS PER SERV	NUTRIENTS PER SERVING					
	CALORIES		CARBOH	IYDRATES		PROTEIN	TOTAL FAT	CALCIUM	SODIUM			
	370 kcal		23 g			18 g	24 g	200 mg	510 mg			
	INGREDIENTS	SERVINGS 10	SERVINGS 25	SERVINGS 50	SERVINGS 100	PREPARATION STEP						
	Beef, Ground 80- 85/20-15 Raw	2 lb	5 lb	10 lb	20 lb		WASH HANDS before beginning preparation. SANITIZE surfaces & equipment. TACO MEAT FILLING: Brown Beef; Add: Garlic, Chili and Onion. Drain fat. Maintain >140F/60C.					
1	Garlic, Powder	1/2 tsp	1 tsp	2 tsp	1 Tbsp 1 tsp							
	Chili Powder, Mild	1 1/4 tsp	1 Tbsp	2 Tbsp	1/4 Cup							
	Onion, Yellow	6.5 Oz	1 lb	2 lb	4 lb							
	Sauce, Salsa Mild RTS	1 1/4 Cup	3 Cup	1 1/2 Qt	3 Qt	Add Picante Sauce, Cumin, Pepper and Salt to Beef mixture. Simmer 5-10 min to *internal temp 160F/71C for 15 sec until most liquid has evaporated. Maintain >140F/40C.						
	Cumin, Ground	1 1/4 tsp	1 Tbsp	2 Tbsp	1/4 Cup							
2	Pepper, Black Ground	1/2 tsp	1 tsp	2 tsp	1 Tbsp 1 tsp							
	Salt, lodized	1/2 tsp	1 tsp	2 tsp	1 Tbsp 1 tsp							
3	Shell, Taco Yellow	20 each	50 each	100 each	200 each	TACO PREP: Place Shel	ls in counter pans. Heat in ov	ven until warm and crisp.				

Beef Taco Crispy (Crispy Beef Tacos)

	INGREDIENTS	SERVINGS 10	SERVINGS 25	SERVINGS 50	SERVINGS 100	PREPARATION STEP
4	Lettuce, Iceberg	13 Oz	2 lb	4 lb	8 lb	Shred Lettuce and dice Tomato.
4	Tomato, Fresh	9.5 Oz	1 lb 8 Oz	3 lb	6 lb	
5	Cheese, Cheddar Shredded	6.5 Oz	1 lb	2 lb	4 lb	To serve, fill each Taco Shell with #20 dipper of Meat mixture. Cover Meat mixture with Lettuce, Tomato and top with 1 Tsp Shredded Cheese.
6	Sauce, Salsa Mild RTS	2/3 Cup	1 2/3 Cup	3 1/4 Cup	1 3/4 Qt	Serve with Picante Sauce or Salsa to spoon on top. *Maintain >140F/40C for only 4 hrs.
7						CCP - Maintain >140F for only 4 hrs. Discard unused product.
8						NOTES: Commercial Taco Seasoning mix may be substituted for Spices.



COOK TIME	СООК ТЕМР	COOK METHOD	SERVING SIZE	Al	ALLERGENS					
35 Min	350.0 °F	Bake	1/2 Cup	Co	Contains: Rice					
	NUTRIENTS PER SERVING									
CALORIES	CARBOHYDRATES	PROTEIN	TOTAL FAT	CALCIUM	SODIUM					
130 kcal	25 g	3 g	2.5 g	30 mg 150 mg						

	INGREDIENTS	SERVINGS 10	SERVINGS 25	SERVINGS 50	SERVINGS 100	INGREDIENT PREP	PREPARATION STEP
1							WASH HANDS before beginning preparation & SANITIZE surfaces & equipment.
	Water, Tap	2 1/3 Cup	1 1/2 Qt	3 Qt	1 Gal 3 Cup	Boiled	Place rice, oil and salt in shallow baking pan. Add boiling water amount per manufacturer's instruction. Stir. Cover pan with heavy duty foil. Bake for 30-35 min. until liquid is absorbed. Fluff with fork.
2	Salt, Iodized	1/2 tsp	1 1/2 tsp	1 Tbsp	2 Tbsp		
2	Oil, Vegetable	1 Tbsp 2 tsp	1/4 Cup	1/2 Cup	1 Cup		
	Rice, White Parboiled	1 1/2 Cup	3 3/4 Cup	2.0 Qt	3 3/4 Qt		
3	Cilantro, Raw Bunch	1/3 Cup	1 Cup	2 Cup	1 Qt		Stir in minced cilantro.
4							CCP Maintain: Product held at >135F/57C Temperature should be taken every 2 hours during holding. *Maintaining at the proper temperature will present no food safety issue; long hot holding times can affect food quality.



Rice Cilantro No Base (Cilantro Rice)

	INGREDIENTS	SERVINGS 10	SERVINGS 25	SERVINGS 50	SERVINGS 100	INGREDIENT PREP	PREPARATION STEP
5							CCP Cool: Product must reach 135F/57C to 70F/21C within 2 hrs and 70F/21C to 40F/4C within 4 hrs.
6							CCP Reheat: To internal temperature of 165F/74C held for at least 15 seconds.



SERV	ING SIZE	ALLERGENS						
1	each	Contains: AllergenWheat						
		NUTRIENTS PER SERV	ING					
CALORIES	CARBOHYDRATES	PROTEIN	TOTAL FAT	CALCIUM	SODIUM			
15 kcal	3 g	0 g	0 g	0 mg	30 mg			

	INGREDIENTS	SERVINGS 10	SERVINGS 25	SERVINGS 50	SERVINGS 100	PREPARATION STEP
1						WASH HANDS before beginning preparation & SANITIZE surfaces & equipment.
2						Portion according to serving size.



SE	RVING SIZE	ALLERGENS						
	1 each	GContains: AllergenMilk						
		NUTRIENTS PER SERV	ING					
CALORIES	CARBOHYDRATES	PROTEIN	TOTAL FAT	CALCIUM	SODIUM			
25 kcal	0 g	0 g	3 g	0 mg	35 mg			

	INGREDIENTS	SERVINGS 10	SERVINGS 25	SERVINGS 50	SERVINGS 100	PREPARATION STEP
1						WASH HANDS before beginning preparation & SANITIZE surfaces & equipment.
2						Portion according to serving size.



COOK METH	iod s	ERVING SIZE		ALLERGENS	
Chill		1 each	9 Cc	ontains: AllergenMilk	
		NUTRIENTS PER SERV	ING		
CALORIES	CARBOHYDRATES	PROTEIN	TOTAL FAT	CALCIUM	SODIUM
20 kcal	5 g	1 g	0 g	40 mg	40 mg

	INGREDIENTS	SERVINGS 10	SERVINGS 25	SERVINGS 50	SERVINGS 100	PREPARATION STEP
1						WASH HANDS before beginning preparation & SANITIZE surfaces & equipment.
2						Portion according to serving size.
3						CCP Maintain <40F/4C; discard unused product.




SERVIN	IG SIZE			ALLERGENS		
1/2 (Cup			Contains: AllergenSul	phites	
			NUTRIENTS PER SERV	NG		
CALORIES	CARBOHYDRA	TES	PROTEIN	TOTAL FAT	CALCIUM	SODIUM
80 kcal	21 g		1 g	0 g	20 mg	5 mg

	INGREDIENTS	SERVINGS 10	SERVINGS 25	SERVINGS 50	SERVINGS 100	PREPARATION STEP
1						WASH HANDS before beginning preparation & SANITIZE surfaces & equipment.
2	Grapes, Green Seedless	2 lb 8 Oz	6 lb 4 Oz	12 lb 8 Oz	25 lb	Remove stems, portion into 4 oz servings
3						CCP Maintain <40F/4C



SERVI	NG SIZE		ALLERGENS		
8 f	il. oz		Contains: Allerg	enMilk	
		NUTRIENTS PER SERVI	NG		
CALORIES	CARBOHYDRATES	PROTEIN	TOTAL FAT	CALCIUM	SODIUM
100 kcal	13 g	9 g	2.5 g	350 mg	110 mg

	INGREDIENTS	SERVINGS 10	SERVINGS 25	SERVINGS 50	SERVINGS 100	PREPARATION STEP
1						WASH HANDS before beginning preparation & SANITIZE surfaces & equipment.
2						Portion according to serving size.
3						CCP Maintain <40F/4C.



NUTRIENT ANALYSIS

Nutrient analysis software has been used to ensure the menus and recipes provided meet the requirements of the Older Americans Act (OAA) Nutrition Program and adhere to the 2020-2025 Dietary Guidelines for Americans.

Nutrient analysis is provided for both the monthly and daily timeframes.



Health & Human Services



Nutrient Analysis North Dakota Department on Aging Month Menu February 2024

	Goal is 1/3 of DRI	
Macronutrients	Minimum Requirements	Menu Provides
Calories (kcal)	660 kcal	780 kcal
Protein (g)	30 (g)	40 (g)
Carbohydrate	NA	101 (g)
Fat	30-35% of calories, less is acceptable	31%
Fiber (g)	9 (g)	10 (g)
Vitamins and Minerals	Minimum Requirements +/- 10%	Menu Provides
Vitamin A	300 mcg	455.07 mcg
Vitamin B-6	.6 mg	1.07 mg
Vitamin B12	.8 mcg	2.64 mcg
Vitamin C	30 mcg	59.94 mcg
Vitamin D	3 mcg	4.5 mcg
Calcium	330 mg	650 mg
Potassium	1567 mg	1650 mg
Sodium	<1100mg avg over one month	940 mg

Goals are based on meeting 1/3 of the DRI for one meal per day on this menu.

The 2020-2025 Dietary Guidelines for Americans recommends limiting high sodium foods and beverages. Sodium below the specified goal is acceptable and desirable for heart health.

This menu does not exceed tolerable upper limits for any vitamins and minerals as defined by the Food and Nutrition Board, Institute of Medicine, National Academies.



Daily Nutrient Analysis: Thursday, Week 1, Month Menu February Lunch 2024 Diet: Regular | Texture: Regular | Choice: No choice

	CAL (KCAL)	CHO (G)	FIBER (G)	SOL FIBR (G)	INSOL FIBR (G)	SUGAR (G)	ADDED SUGAR (G)	PRO (G)	FAT (G)	Ca (MG)	Fe (MG)	K (MG)	Na (MG)	P (MG)	VIT A (RE)	VIT C (MG)	VIT D (MCG)	VIT K (MCG)	FOL (MCG)	CHOL (MG)	FATRN (G)	SAT FAT (G)
DAILY TOTAL	865	108	11	0	0	38	0	45	31	535	7	1675	1045	691	1265	52	4	60	111	120	1	6
								Lunc	h													
1 Each Margarine Spread Cup PC	25	0	0	0	0	0	0	0	3	0	0	0	35	0.8	40.95	0.01	0	5.05	0.05	5	0.18	0.5
8fl. oz Milk 1% 8 flz PC	100	13	0	0	0	13	0	9	2.5	350	0.1	400	110	233.64	142.65	0	3	0.25	12.3	15	0	1.5
3oz Chicken Ranchers Thighs & Drum Bnls	260	5	0	0	0	2	0	20	18	20	1.75	300	400	234.3	26.1	0.63	0.2	44.56	15.8	100	0.08	3
1/2cup Beans Lima Baby f/Frz	140	23	4	0	0	0	0	7	2	40	2.25	450	65	94.6	27.74	7.53	0.4	2.1	25.45	0	0.13	0
2 Slice Bread Wheat	140	24	2	0	0	3	0	6	2.5	75	2	75	240	64.5	0	0.1	0	2.45	42.5	0	0.02	0
4oz Salad Fruit RTS	60	16	1	0	0	14	0	0	0	0	0	0	15	0	94.49	39.69	0	0	0	0	0	0
1/2cup Potato Sweet Whipped Ginger	140	27	4	0	0	6	0	3	3	50	1	450	180	62.71	932.77	3.6	0.6	6.05	15.13	0	0.23	0.5
Lunch TOTAL	865	108	11	0	0	38	0	45	31.0	535	7.1	1675	1045	690.55	1264.7	51.56	4.2	60.46	111.23	120	0.64	5.5



Daily Nutrient Analysis: Friday, Week 1, Month Menu February Lunch 2024 Diet: Regular | Texture: Regular | Choice: No choice

	CAL (KCAL)	CHO (G)	FIBER (G)	SOL FIBR (G)	INSOL FIBR (G)	SUGAR (G)	ADDED SUGAR (G)	PRO (G)	FAT (G)	Ca (MG)	Fe (MG)	K (MG)	Na (MG)	P (MG)	VIT A (RE)	VIT C (MG)	VIT D (MCG)	VIT K (MCG)	FOL (MCG)	CHOL (MG)	FATRN (G)	SAT FAT (G)
DAILY TOTAL	710	91	10	0	0	45	0	35	28	625	5	1300	1035	614	284	43	5	108	98	100	1	9
								Lun	ch													
1 Each Margarine Spread Cup PC	25	0	0	0	0	0	0	0	3	0	0	0	35	0.8	40.95	0.01	0	5.05	0.05	5	0.18	0.5
1/2cup Beans Wax w/Red Peppers f/Frz	45	7	3	0	0	2	0	2	2	50	1	125	35	29.2	31.69	11.48	0.4	36.9	21.64	0	0.13	0
8fl. oz Milk 1% 8 flz PC	100	13	0	0	0	13	0	9	2.5	350	0.1	400	110	233.64	142.65	0	3	0.25	12.3	15	0	1.5
1cup Beef Cabbage Rice Casserole f/Grd	300	20	3	0	0	3	0	17	17	75	2.5	450	520	184.22	19.76	28.17	0.4	61.68	44.99	75	0.91	6
1 Each Roll Wheat f/RTB Dough	110	22	3	0	0	4	0	4	2	50	1.25	125	230	95.2	0	0	0	0.85	12.75	0	0	0
1/2cup Pudding Tapioca & Fruit Cocktail	130	29	1	0	0	23	0	3	1	100	0.3	200	105	70.85	48.77	2.87	0.8	2.77	6.1	5	0.05	1
Lunch TOTAL	710	91	10	0	0	45	0	35	27.5	625	5.15	1300	1035	613.91	283.82	42.53	4.6	107.5	97.83	100	1.27	9.0

	CAL (KCAL)	CHO (G)	FIBER (G)	SOL FIBR (G)	INSOL FIBR (G)	SUGAR (G)	ADDED SUGAR (G)	PRO (G)	FAT (G)	Ca (MG)	Fe (MG)	K (MG)	Na (MG)	P (MG)	VIT A (RE)	VIT C (MG)	VIT D (MCG)	VIT K (MCG)	FOL (MCG)	CHOL (MG)	FATRN (G)	SAT FAT (G)
IDEAL VALUES	660	100	9	0	0	0	0	30	25	350	8	1600	1100	700	300	30	3	90	400	200	0	10
DAILY TOTAL	690	83	8	0	0	30	0	46	22	590	6	1350	1160	672	366	63	3	37	114	140	0	6
								Luncl	h						·							
1/2cup Oranges Mandarin Chilled JcPk Cnd	45	12	1	0	0	11	0	1	0	20	0.4	175	10	12.43	53.45	42.51	0	0	6.21	0	0	0
2 Each Chicken Drumsticks Baked	140	0	0	0	0	0	0	24	4.5	20	1	300	140	207.46	15.15	0	0	4.08	4.92	110	0.02	1
1/2cup Potato Scalloped Mix w/Sauce	90	20	2	0	0	0	0	3	1	20	0.75	250	420	51.38	0	4.3	0	0	8.35	5	0	0
1 Each Margarine Spread Cup PC	25	0	0	0	0	0	0	0	3	0	0	0	35	0.8	40.95	0.01	0	5.05	0.05	5	0.18	0.5
8fl. oz Milk 1% 8 flz PC	100	13	0	0	0	13	0	9	2.5	350	0.1	400	110	233.64	142.65	0	3	0.25	12.3	15	0	1.5
1/2cup Peas Green w/Paprika f/Frz	90	13	4	0	0	5	0	5	2	30	1.5	150	115	74.79	114.15	16.33	0.4	27.45	48.15	0	0.13	0
1 Each Biscuit Whole Grain Medium RTB	200	25	1	0	0	1	0	4	9	150	1.75	75	330	91.84	0	0.11	0	0	34.16	5	0	2.5
Lunch TOTAL	690	83	8	0	0	30	0	46	22.0	590	5.5	1350	1160	672.34	366.35	63.26	3.4	36.83	114.14	140	0.33	5.5

Daily Nutrient Analysis: Monday, Week 2, Month Menu February Lunch 2024 Diet: Regular | Texture: Regular | Choice: No choice



Daily Nutrient Analysis: Tuesday, Week 2, Month Menu February Lunch 2024 Diet: Regular | Texture: Regular | Choice: No choice

	CAL (KCAL)	CHO (G)	FIBER (G)	SOL FIBR (G)	INSOL FIBR (G)	SUGAR (G)	ADDED SUGAR (G)	PRO (G)	FAT (G)	Ca (MG)	Fe (MG)	K (MG)	Na (MG)	P (MG)	VIT A (RE)	VIT C (MG)	VIT D (MCG)	VIT K (MCG)	FOL (MCG)	CHOL (MG)	FATRN (G)	SAT FAT (G)
DAILY TOTAL	875	114	11	0	0	56	0	35	37	645	5	1905	1060	672	521	142	8	162	171	230	1	8
								Lur	nch													
1/2cup Potato Wedges Rosemary f/Fresh	170	30	2	0	0	2	0	3	4.5	20	0.75	550	150	68.43	0.45	17.58	0	3.73	13.08	0	0.02	0
1/2cup Crisp Peach Hmd	240	47	3	0	0	35	0	3	6	30	1	250	60	51.91	86.18	5.79	0.8	9.23	7.5	0	0.41	1
1/2cup Broccoli Lemon Walnut	90	10	4	0	0	2	0	5	4.5	75	1.25	450	160	106.23	58.29	117.61	0.4	133.02	83.44	0	0.13	0.5
1 Each Margarine Spread Cup PC	25	0	0	0	0	0	0	0	3	0	0	0	35	0.8	40.95	0.01	0	5.05	0.05	5	0.18	0.5
1fl. oz Sauce Hollandaise Hmd	100	0	0	0	0	0	0	3	10	20	0.4	30	115	37.81	117.35	0.58	2	9.82	9.22	70	0.63	2
1/2cup Egg Benedict Casserole	150	14	2	0	0	4	0	12	6	150	1.75	225	430	173.43	75.6	0.46	1.5	0.63	45.3	140	0.04	2
8fl. oz Milk 1% 8 flz PC	100	13	0	0	0	13	0	9	2.5	350	0.1	400	110	233.64	142.65	0	3	0.25	12.3	15	0	1.5
Lunch TOTAL	875	114	11	0	0	56	0	35	36.5	645	5.25	1905	1060	672.25	521.47	142.03	7.7	161.73	170.89	230	1.41	7.5



Daily Nutrient Analysis: Wednesday, Week 2, Month Menu February Lunch 2024 Diet: Regular | Texture: Regular | Choice: No choice

	CAL (KCAL)	CHO (G)	FIBER (G)	SOL FIBR (G)	INSOL FIBR (G)	SUGAR (G)	ADDED SUGAR (G)	PRO (G)	FAT (G)	Ca (MG)	Fe (MG)	K (MG)	Na (MG)	P (MG)	VIT A (RE)	VIT C (MG)	VIT D (MCG)	VIT K (MCG)	FOL (MCG)	CHOL (MG)	FATRN (G)	SAT FAT (G)
DAILY TOTAL	835	121	11	0	0	43	0	36	30	485	5	1625	1020	777	278	35	4	18	148	130	1	10
								Lu	inch			·										
1/2cup Potato Mashed Herbed f/Inst	110	24	2	0	0	1	0	3	1.5	20	0.5	200	125	67.76	12.2	10.18	0.2	4.73	11.55	0	0.08	0
1/2cup Corn Southwest *	90	19	2	0	0	3	0	3	2.5	0	0.75	225	35	73.22	30.21	11.32	0.4	2.83	32.39	0	0.13	0
1 Each Banana Whole Fresh	100	26	3	0	0	14	0	2	0	10	0.3	450	5	24.86	3.39	9.83	0	0.56	22.6	0	0	0
1 Each Margarine Spread Cup PC	25	0	0	0	0	0	0	0	3	0	0	0	35	0.8	40.95	0.01	0	5.05	0.05	5	0.18	0.5
8fl. oz Milk 1% 8 flz PC	100	13	0	0	0	13	0	9	2.5	350	0.1	400	110	233.64	142.65	0	3	0.25	12.3	15	0	1.5
3 Each Meatballs Mexican w/Sauce	230	9	1	0	0	3	0	15	15	75	2.25	300	350	166.02	40.79	3.91	0.8	2.3	28.96	105	0.77	6
1 Each Muffin Corn f/Corn Muffin Mix	180	30	3	0	0	9	0	4	5	30	1.25	50	360	210.72	8.19	0.04	0	2.15	40.07	5	0	1.5
Lunch TOTAL	835	121	11	0	0	43	0	36	29.5	485	5.15	1625	1020	777.02	278.38	35.29	4.4	17.87	147.92	130	1.16	9.5



Daily Nutrient Analysis: Thursday, Week 2, Month Menu February Lunch 2024 Diet: Regular | Texture: Regular | Choice: No choice

																						- Cattorio
	CAL (KCAL)	CHO (G)	FIBER (G)	SOL FIBR (G)	INSOL FIBR (G)	SUGAR (G)	ADDED SUGAR (G)	PRO (G)	FAT (G)	Ca (MG)	Fe (MG)	K (MG)	Na (MG)	P (MG)	VIT A (RE)	VIT C (MG)	VIT D (MCG)	VIT K (MCG)	FOL (MCG)	CHOL (MG)	FATRN (G)	SAT FAT (G)
DAILY TOTAL	835	103	14	0	0	37	0	43	33	570	6	1775	1070	629	296	63	4	204	203	125	2	10
									Lunch													
1/2cup Brussels Sprouts f/Frz	50	8	4	0	0	2	0	4	2	30	0.5	300	30	51.2	62.44	41.46	0.4	178.13	91.69	0	0.13	0
1 Each Margarine Spread Cup PC	25	0	0	0	0	0	0	0	3	0	0	0	35	0.8	40.95	0.01	0	5.05	0.05	5	0.18	0.5
3oz Tangy Meatloaf *	320	12	1	0	0	2	0	21	21	75	3	400	480	209.46	29.88	1.31	0.6	8.8	33.48	105	1.14	8
1/2cup Potato & Onions f/Fresh	110	22	2	0	0	2	0	2	2	20	0.4	400	170	50.8	18.46	12.96	0.4	2.48	11.64	0	0.13	0
1 Each Pear Whole Fresh	90	24	5	0	0	15	0	1	0	20	0.3	200	5	18.71	1.56	6.7	0	6.86	10.92	0	0	0
2 Slice Bread Wheat	140	24	2	0	0	3	0	6	2.5	75	2	75	240	64.5	0	0.1	0	2.45	42.5	0	0.02	0
8fl. oz Milk 1% 8 flz PC	100	13	0	0	0	13	0	9	2.5	350	0.1	400	110	233.64	142.65	0	3	0.25	12.3	15	0	1.5
Lunch TOTAL	835	103	14	0	0	37	0	43	33.0	570	6.3	1775	1070	629.11	295.94	62.54	4.4	204.02	202.58	125	1.6	10.0



Daily Nutrient Analysis: Friday, Week 2, Month Menu February Lunch 2024 Diet: Regular | Texture: Regular | Choice: No choice

	CAL (KCAL)	CHO (G)	FIBER (G)	SOL FIBR (G)	INSOL FIBR (G)	SUGAR (G)	ADDED SUGAR (G)	PRO (G)	FAT (G)	Ca (MG)	Fe (MG)	K (MG)	Na (MG)	P (MG)	VIT A (RE)	VIT C (MG)	VIT D (MCG)	VIT K (MCG)	FOL (MCG)	CHOL (MG)	FATRN (G)	SAT FAT (G)
DAILY TOTAL	655	88	12	0	0	36	0	43	19	470	4	1950	715	592	720	59	4	59	128	110	1	5
								Lunch							·							
1 Each Margarine Spread Cup PC	25	0	0	0	0	0	0	0	3	0	0	0	35	0.8	40.95	0.01	0	5.05	0.05	5	0.18	0.5
1cup Vegetable Mix Oriental Blend	150	24	8	0	0	6	0	6	4	50	1.5	350	95	92.88	425.16	5.82	0.6	46.76	34.52	0	0.26	0.5
1/2cup Oranges Mandarin JcPk w/Whip Topping	60	14	1	0	0	12	0	1	1	20	0.4	175	10	13.77	55.86	44.28	0	0.25	6.47	0	0	1
8fl. oz Milk 1% 8 flz PC	100	13	0	0	0	13	0	9	2.5	350	0.1	400	110	233.64	142.65	0	3	0.25	12.3	15	0	1.5
3oz Chicken Orange Breast	130	3	0	0	0	1	0	20	4.5	10	0.4	350	60	184.31	31.72	9.17	0.4	2.71	12.04	65	0.17	1
1/2cup Noodles Garlic	120	20	1	0	0	1	0	4	3	20	1.25	75	125	66.53	23.2	0.16	0.4	3.94	62.88	25	0.15	0.5
1 Each Egg Roll Vegetable LS	70	14	2	0	0	3	0	3	0.5	20	0.5	600	280	0	0	0	0	0	0	0	0	0
Lunch TOTAL	655	88	12	0	0	36	0	43	18.5	470	4.15	1950	715	591.93	719.54	59.44	4.4	58.96	128.26	110	0.76	5.0



Daily Nutrient Analysis: Monday, Week 3, Month Menu February Lunch 2024 Diet: Regular | Texture: Regular | Choice: No choice

																						OLULO LLO
	CAL (KCAL)	CHO (G)	FIBER (G)	SOL FIBR (G)	INSOL FIBR (G)	SUGAR (G)	ADDED SUGAR (G)	PRO (G)	FAT (G)	Ca (MG)	Fe (MG)	K (MG)	Na (MG)	P (MG)	VIT A (RE)	VIT C (MG)	VIT D (MCG)	VIT K (MCG)	FOL (MCG)	CHOL (MG)	FATRN (G)	SAT FAT (G)
DAILY TOTAL	775	83	10	0	0	33	0	38	38	710	5	1450	800	562	270	20	4	28	48	105	1	13
								Lunch														
1 Each Pear Whole Fresh	90	24	5	0	0	15	0	1	0	20	0.3	200	5	18.71	1.56	6.7	0	6.86	10.92	0	0	0
1 Each Beef Burger w/Cheese on Bun WW *	410	22	2	0	0	2	0	24	26	300	3	300	500	242.83	57.83	2.4	0.8	2.33	7.38	85	1.17	10
1/2cup Potato Red Roasted Dijon f/Fresh	120	20	2	0	0	1	0	2	4.5	20	0.75	350	130	41.67	0.35	7.14	0	6.99	8.98	0	0	0.5
1 Each Margarine Spread Cup PC	25	0	0	0	0	0	0	0	3	0	0	0	35	0.8	40.95	0.01	0	5.05	0.05	5	0.18	0.5
8fl. oz Milk 1% 8 flz PC	100	13	0	0	0	13	0	9	2.5	350	0.1	400	110	233.64	142.65	0	3	0.25	12.3	15	0	1.5
1/2cup Zucchini & Squash Yellow Seasoned f/Frz	30	4	1	0	0	2	0	2	2	20	0.5	200	20	24.51	27.11	4.09	0.4	6.25	8.36	0	0.13	0
Lunch TOTAL	775	83	10	0	0	33	0	38	38.0	710	4.65	1450	800	562.16	270.45	20.34	4.2	27.73	47.99	105	1.48	12.5



Daily Nutrient Analysis: Tuesday, Week 3, Month Menu February Lunch 2024 Diet: Regular | Texture: Regular | Choice: No choice

	CAL (KCAL)	CHO (G)	FIBER (G)	SOL FIBR (G)	INSOL FIBR (G)	SUGAR (G)	ADDED SUGAR (G)	PRO (G)	FAT (G)	Ca (MG)	Fe (MG)	K (MG)	Na (MG)	P (MG)	VIT A (RE)	VIT C (MG)	VIT D (MCG)	VIT K (MCG)	FOL (MCG)	CHOL (MG)	FATRN (G)	SAT FAT (G)
DAILY TOTAL	680	107	11	0	0	53	0	36	18	600	4	1825	750	594	296	195	4	166	189	90	0	4
								Lunc	:h				·									
1 Each Margarine Spread Cup PC	25	0	0	0	0	0	0	0	3	0	0	0	35	0.8	40.95	0.01	0	5.05	0.05	5	0.18	0.5
1/2cup Pineapple Chunks Chilled JcPk Cnd	80	21	1	0	0	19	0	1	0	20	0.4	175	5	7.77	2.59	12.3	0	0.39	6.47	0	0	0
8fl. oz Milk 1% 8 flz PC	100	13	0	0	0	13	0	9	2.5	350	0.1	400	110	233.64	142.65	0	3	0.25	12.3	15	0	1.5
3oz Chicken Hawaiian Thighs	190	22	1	0	0	10	0	17	4	75	1.75	350	290	180.54	29.06	21.03	0.4	4.59	28.12	70	0.03	1
1/2cup Rice Pilaf Lemon w/Ckn Base	140	27	1	0	0	1	0	3	2	40	0.5	100	60	50.02	20.24	4.74	0.4	2.13	6.44	0	0.13	0
1/2cup Avocado & Orange Salad w/Dressing	100	14	4	0	0	8	0	2	6	40	0.5	350	100	31.05	18.34	35.69	0	14.8	50.12	0	0	0.5
1/2cup Broccoli f/Fresh	45	10	4	0	0	2	0	4	0.5	75	1	450	150	89.81	42.18	121.38	0	138.8	85.73	0	0	0
Lunch TOTAL	680	107	11	0	0	53	0	36	18.0	600	4.25	1825	750	593.63	296.01	195.15	3.8	166.01	189.23	90	0.34	3.5



Daily Nutrient Analysis: Wednesday, Week 3, Month Menu February Lunch 2024 Diet: Regular | Texture: Regular | Choice: No choice

	CAL (KCAL)	CHO (G)	FIBER (G)	SOL FIBR (G)	INSOL FIBR (G)	SUGAR (G)	ADDED SUGAR (G)	PRO (G)	FAT (G)	Ca (MG)	Fe (MG)	K (MG)	Na (MG)	P (MG)	VIT A (RE)	VIT C (MG)	VIT D (MCG)	VIT K (MCG)	FOL (MCG)	CHOL (MG)	FATRN (G)	SAT FAT (G)
DAILY TOTAL	1415	147	9	0	0	51	0	68	67	1045	8	2340	1520	1119	586	74	6	117	337	175	2	25
		:			1	: :		L	unch			1	1 1		1	:	:	:	:	1	::	
1 Each Potato Bkd f/Fresh	240	55	4	0	0	4	0	5	1.5	20	1	1000	15	126	0	32.26	0	1.53	22.68	0	0	0
1 Each Sour Cream PC	60	2	0	0	0	1	0	1	6	30	0	40	10	21.55	35.15	0.26	0	0.43	1.7	20	0.23	3
2oz Garnish Cheese Cheddar	230	2	0	0	0	0	0	13	19	450	0.1	50	380	257.98	191.08	0	0.4	1.36	15.31	60	0.52	11
1 Each Margarine Spread Cup PC	25	0	0	0	0	0	0	0	3	0	0	0	35	0.8	40.95	0.01	0	5.05	0.05	5	0.18	0.5
3oz Steak Filet Mignon	170	0	0	0	0	0	0	26	7	20	1.75	350	190	206.37	21.35	0	0.4	3.78	8.55	70	0.13	2
1/2cup Asparagus Almondine f/Frz	60	3	2	0	0	1	0	4	4.5	30	0.75	200	70	66.42	54.74	22.14	0.4	74.67	124.72	0	0.13	0.5
2 Slice Toast Garlic Whole Grain 1in	240	29	2	0	0	3	0	6	11	20	2.25	75	370	59.16	8.84	0.14	0.2	20.06	126.48	0	0.16	3.5
1 2x3 Cheesecake/Strawberries f/Mix	290	43	1	0	0	29	0	4	12	125	2.25	225	340	146.67	91.19	19.6	1.5	9.37	24.77	5	0.46	3
8fl. oz Milk 1% 8 flz PC	100	13	0	0	0	13	0	9	2.5	350	0.1	400	110	233.64	142.65	0	3	0.25	12.3	15	0	1.5
Lunch TOTAL	1415	147	9	0	0	51	0	68	66.5	1045	8.2	2340	1520	1118.59	585.95	74.41	5.9	116.5	336.56	175	1.81	25.0



Daily Nutrient Analysis: Thursday, Week 3, Month Menu February Lunch 2024 Diet: Regular | Texture: Regular | Choice: No choice

	CAL (KCAL)	CHO (G)	FIBER (G)	SOL FIBR (G)	INSOL FIBR (G)	SUGAR (G)	ADDED SUGAR (G)	PRO (G)	FAT (G)	Ca (MG)	Fe (MG)	K (MG)	Na (MG)	P (MG)	VIT A (RE)	VIT C (MG)	VIT D (MCG)	VIT K (MCG)	FOL (MCG)	CHOL (MG)	FATRN (G)	SAT FAT (G)
DAILY TOTAL	685	85	11	0	0	29	0	40	25	555	5	1675	840	598	258	97	4	192	183	80	0	6
								Lu	nch													
1 Each Orange Mandarin Fresh	40	11	2	0	0	8	0	1	0	40	0.1	150	0	10.56	9.68	39.6	0	0	14.96	0	0	0
1 Each Margarine Spread Cup PC	25	0	0	0	0	0	0	0	3	0	0	0	35	0.8	40.95	0.01	0	5.05	0.05	5	0.18	0.5
8fl. oz Milk 1% 8 flz PC	100	13	0	0	0	13	0	9	2.5	350	0.1	400	110	233.64	142.65	0	3	0.25	12.3	15	0	1.5
3oz Pork Loin Herb Mustard	220	7	1	0	0	1	0	18	13	40	1.5	350	240	182.25	2.21	1.6	0.6	5.38	9.88	55	0.01	4
1/2cup Potato & Onions f/Fresh	110	22	2	0	0	2	0	2	2	20	0.4	400	170	50.8	18.46	12.96	0.4	2.48	11.64	0	0.13	0
1/2cup Brussels Sprouts w/Bacon f/Frz	50	8	4	0	0	2	0	4	1.5	30	0.5	300	45	55.07	43.99	42.25	0	176.07	91.76	5	0	0
2 Slice Bread Wheat	140	24	2	0	0	3	0	6	2.5	75	2	75	240	64.5	0	0.1	0	2.45	42.5	0	0.02	0
Lunch TOTAL	685	85	11	0	0	29	0	40	24.5	555	4.6	1675	840	597.62	257.94	96.52	4.0	191.68	183.09	80	0.34	6.0



Daily Nutrient Analysis: Friday, Week 3, Month Menu February Lunch 2024 Diet: Regular | Texture: Regular | Choice: No choice

	CAL (KCAL)	CHO (G)	FIBER (G)	SOL FIBR (G)	INSOL FIBR (G)	SUGAR (G)	ADDED SUGAR (G)	PRO (G)	FAT (G)	Ca (MG)	Fe (MG)	K (MG)	Na (MG)	P (MG)	VIT A (RE)	VIT C (MG)	VIT D (MCG)	VIT K (MCG)	FOL (MCG)	CHOL (MG)	FATRN (G)	SAT FAT (G)
DAILY TOTAL	625	84	13	0	0	39	0	32	23	665	5	1570	930	605	479	43	4	120	205	65	0	7
								I	Lunch													
1 Each Margarine Spread Cup PC	25	0	0	0	0	0	0	0	3	0	0	0	35	0.8	40.95	0.01	0	5.05	0.05	5	0.18	0.5
1cup House Salad *	25	6	2	0	0	3	0	2	0	40	1	350	15	40.21	209.59	8.37	0	65.87	82.79	0	0	0
1 Each Apple Whole Fresh	70	20	3	0	0	14	0	0	0	10	0.2	150	5	15.18	4.14	6.35	0	3.04	4.14	0	0	0
1/2cup Green Beans Oregano Frz *	40	6	3	0	0	2	0	2	2	50	0.75	150	20	26.69	37.65	3.73	0.4	37.75	21.31	0	0.13	0
8fl. oz Milk 1% 8 flz PC	100	13	0	0	0	13	0	9	2.5	350	0.1	400	110	233.64	142.65	0	3	0.25	12.3	15	0	1.5
1 Each Dressing Italian LoCal PC	15	2	0	0	0	1	0	0	1	0	0	20	135	1.77	0.15	0	0	1.85	0.44	0	0	0
1 Each Breadstick Whole Grain 6in	100	16	3	0	0	2	0	5	1.5	40	1	100	140	82.08	0	0.04	0	0.5	27	0	0	0
1 3X3 Pizza Casserole Supreme	250	21	2	0	0	4	0	14	13	175	2	400	470	204.35	43.5	24.42	0.2	5.57	57.34	45	0.11	5
Lunch TOTAL	625	84	13	0	0	39	0	32	23.0	665	5.05	1570	930	604.72	478.63	42.92	3.6	119.88	205.37	65	0.42	7.0



Daily Nutrient Analysis: Monday, Week 4, Month Menu February Lunch 2024 Diet: Regular | Texture: Regular | Choice: No choice

	CAL (KCAL)	CHO (G)	FIBER (G)	SOL FIBR (G)	INSOL FIBR (G)	SUGAR (G)	ADDED SUGAR (G)	PRO (G)	FAT (G)	Ca (MG)	Fe (MG)	K (MG)	Na (MG)	P (MG)	VIT A (RE)	VIT C (MG)	VIT D (MCG)	VIT K (MCG)	FOL (MCG)	CHOL (MG)	FATRN (G)	SAT FAT (G)
DAILY TOTAL	750	92	8	0	0	38	0	50	25	525	5	1285	1130	644	302	26	4	58	104	115	1	5
								Luno	ch													
1/2cup Potato Mashed Herbed f/Inst	110	24	2	0	0	1	0	3	1.5	20	0.5	200	125	67.76	12.2	10.18	0.2	4.73	11.55	0	0.08	0
1/2cup Pineapple Blushing Chunks f/Cnd	80	22	1	0	0	19	0	1	0	20	0.4	150	15	10.46	2.42	11.49	0	0.36	6.12	0	0	0
3oz Turkey Roast f/Whole Bl	210	0	0	0	0	0	0	28	9	20	1.25	300	430	236.46	25.41	0.04	0.4	2.35	9.21	95	0.09	2
2fl. oz Gravy Poultry Hmd	50	3	0	0	0	0	0	1	4.5	0	0.1	10	160	3.78	46.16	0.02	0.6	5.52	0.92	0	0.33	1
1/2cup Green Beans Herb Frz *	35	6	3	0	0	2	0	2	1.5	40	0.75	150	15	26.74	32.55	3.74	0.2	36.82	21.15	0	0.09	0
1 Each Margarine Spread Cup PC	25	0	0	0	0	0	0	0	3	0	0	0	35	0.8	40.95	0.01	0	5.05	0.05	5	0.18	0.5
8fl. oz Milk 1% 8 flz PC	100	13	0	0	0	13	0	9	2.5	350	0.1	400	110	233.64	142.65	0	3	0.25	12.3	15	0	1.5
2 Slice Bread Wheat	140	24	2	0	0	3	0	6	2.5	75	2	75	240	64.5	0	0.1	0	2.45	42.5	0	0.02	0
Lunch TOTAL	750	92	8	0	0	38	0	50	24.5	525	5.1	1285	1130	644.14	302.34	25.58	4.4	57.53	103.8	115	0.79	5.0



Daily Nutrient Analysis: Tuesday, Week 4, Month Menu February Lunch 2024 Diet: Regular | Texture: Regular | Choice: No choice

/																						
	CAL (KCAL)	CHO (G)	FIBER (G)	SOL FIBR (G)	INSOL FIBR (G)	SUGAR (G)	ADDED SUGAR (G)	PRO (G)	FAT (G)	Ca (MG)	Fe (MG)	K (MG)	Na (MG)	P (MG)	VIT A (RE)	VIT C (MG)	VIT D (MCG)	VIT K (MCG)	FOL (MCG)	CHOL (MG)	FATRN (G)	SAT FAT (G)
DAILY TOTAL	755	101	11	0	0	41	0	37	27	575	7	1850	1150	672	327	35	3	24	132	75	1	9
								Li	unch													
1 Each Banana Whole Fresh	100	26	3	0	0	14	0	2	0	10	0.3	450	5	24.86	3.39	9.83	0	0.56	22.6	0	0	0
1/2cup Tomato Escalloped f/Cnd	100	22	3	0	0	8	0	4	1	100	3.5	500	510	62.48	20.97	20.89	0	9.83	28.25	0	0	0
1 Each Margarine Spread Cup PC	25	0	0	0	0	0	0	0	3	0	0	0	35	0.8	40.95	0.01	0	5.05	0.05	5	0.18	0.5
8fl. oz Milk 1% 8 flz PC	100	13	0	0	0	13	0	9	2.5	350	0.1	400	110	233.64	142.65	0	3	0.25	12.3	15	0	1.5
1cup Beef Pie f/Grd w/Biscuit Topping	330	24	2	0	0	4	0	17	19	75	2.5	400	350	267.74	118.6	4.28	0	7.92	41.56	55	0.9	7
1 Each Breadstick Whole Grain 6in	100	16	3	0	0	2	0	5	1.5	40	1	100	140	82.08	0	0.04	0	0.5	27	0	0	0
Lunch TOTAL	755	101	11	0	0	41	0	37	27.0	575	7.4	1850	1150	671.6	326.56	35.05	3	24.11	131.76	75	1.08	9.0



Daily Nutrient Analysis: Wednesday, Week 4, Month Menu February Lunch 2024 Diet: Regular | Texture: Regular | Choice: No choice

	CAL (KCAL)	CHO (G)	FIBER (G)	SOL FIBR (G)	INSOL FIBR (G)	SUGAR (G)	ADDED SUGAR (G)	PRO (G)	FAT (G)	Ca (MG)	Fe (MG)	K (MG)	Na (MG)	P (MG)	VIT A (RE)	VIT C (MG)	VIT D (MCG)	VIT K (MCG)	FOL (MCG)	CHOL (MG)	FATRN (G)	SAT FAT (G)
DAILY TOTAL	810	105	11	0	0	46	0	48	26	765	8	1850	985	761	366	113	3	226	261	85	0	8
								Lun	ch													
1 Each Crackers Saltine 2-ct Pkg	15	3	0	0	0	0	0	0	0	0	0.2	0	30	3.06	0.03	0	0	0.76	4.02	0	0.01	0
8fl. oz Milk 1% 8 flz PC	100	13	0	0	0	13	0	9	2.5	350	0.1	400	110	233.64	142.65	0	3	0.25	12.3	15	0	1.5
1 Each Turkey Cheese Swiss Sndw Wheat	280	24	2	0	0	3	0	27	8	200	2.25	225	320	276.14	42.46	0.1	0.2	2.65	49.02	60	0.17	3.5
1/2cup Broccoli f/Fresh Salad	200	19	3	0	0	11	0	5	13	75	1.25	450	280	112.65	28.3	90.27	0	102.91	75.34	5	0	2
1 Each Garnish Lettuce Tomato Onion	15	4	1	0	0	2	0	1	0	20	0.3	150	10	19.28	22.29	5.85	0	13.05	19.65	0	0	0
6fl. oz Soup Tomato Florentine Hmd	140	26	3	0	0	5	0	6	2.5	100	3	500	230	102.05	130.74	14.98	0.2	106.34	99.45	5	0.08	1
1/2cup Pears Diced f/Cnd	60	16	2	0	0	12	0	0	0	20	0.4	125	5	14.28	0	1.9	0	0.36	1.19	0	0	0
Lunch TOTAL	810	105	11	0	0	46	0	48	26.0	765	7.5	1850	985	761.1	366.47	113.1	3.4	226.32	260.97	85	0.26	8.0



Daily Nutrient Analysis: Thursday, Week 4, Month Menu February Lunch 2024 Diet: Regular | Texture: Regular | Choice: No choice

	CAL (KCAL)	CHO (G)	FIBER (G)	SOL FIBR (G)	INSOL FIBR (G)	SUGAR (G)	ADDED SUGAR (G)	PRO (G)	FAT (G)	Ca (MG)	Fe (MG)	K (MG)	Na (MG)	P (MG)	VIT A (RE)	VIT C (MG)	VIT D (MCG)	VIT K (MCG)	FOL (MCG)	CHOL (MG)	FATRN (G)	SAT FAT (G)
DAILY TOTAL	825	100	11	0	0	35	0	42	34	640	6	1775	780	706	449	87	7	53	205	65	2	7
								L	unch													
1cup Zucchini Seasoned f/Frz	60	7	2	0	0	3	0	3	4	40	1	400	35	51.02	55.04	9.62	0.6	11.76	18.18	0	0.26	0.5
1 Each Margarine Spread Cup PC	25	0	0	0	0	0	0	0	3	0	0	0	35	0.8	40.95	0.01	0	5.05	0.05	5	0.18	0.5
3oz Fish Cod w/Garlic Butter Sauce	210	3	1	0	0	0	0	16	15	50	1.25	400	170	182.95	158.74	2.31	3	30.85	10.02	40	1.05	2.5
1 Whole Orange Fresh Whole	70	17	3	0	0	13	0	2	0	75	0.2	300	0	19.6	15.4	74.48	0	0	42	0	0	0
8fl. oz Milk 1% 8 flz PC	100	13	0	0	0	13	0	9	2.5	350	0.1	400	110	233.64	142.65	0	3	0.25	12.3	15	0	1.5
1/2cup Pasta Orzo Lemon Dill	250	38	2	0	0	2	0	8	7	75	1.75	150	200	122.84	36.44	0.84	0.4	4.45	110.11	5	0.21	1.5
1 Each Roll Wheat f/RTB Dough	110	22	3	0	0	4	0	4	2	50	1.25	125	230	95.2	0	0	0	0.85	12.75	0	0	0
Lunch TOTAL	825	100	11	0	0	35	0	42	33.5	640	5.55	1775	780	706.05	449.22	87.26	7.0	53.21	205.41	65	1.7	6.5



Daily Nutrient Analysis: Friday, Week 4, Month Menu February Lunch 2024 Diet: Regular | Texture: Regular | Choice: No choice

·																						
	CAL (KCAL)	CHO (G)	FIBER (G)	SOL FIBR (G)	INSOL FIBR (G)	SUGAR (G)	ADDED SUGAR (G)	PRO (G)	FAT (G)	Ca (MG)	Fe (MG)	K (MG)	Na (MG)	P (MG)	VIT A (RE)	VIT C (MG)	VIT D (MCG)	VIT K (MCG)	FOL (MCG)	CHOL (MG)	FATRN (G)	SAT FAT (G)
DAILY TOTAL	730	95	8	0	0	47	0	33	28	530	4	1395	950	452	285	34	3	40	61	80	0	9
	·							Lunc	h					·								
1 Each Margarine Spread Cup PC	25	0	0	0	0	0	0	0	3	0	0	0	35	0.8	40.95	0.01	0	5.05	0.05	5	0.18	0.5
8fl. oz Milk 1% 8 flz PC	100	13	0	0	0	13	0	9	2.5	350	0.1	400	110	233.64	142.65	0	3	0.25	12.3	15	0	1.5
1 Each Ketchup PC	5	2	0	0	0	1	0	0	0	0	0	20	65	1.82	1.82	0.29	0	0.21	0.63	0	0	0
1/2cup Fruit Heavenly Hash	60	14	1	0	0	11	0	1	1	10	0.3	125	10	11.91	23.18	15.33	0	1.2	4.74	0	0	0.5
1/2cup Succotash Sauteed w/Garlic Butter	100	15	3	0	0	4	0	3	4.5	40	1	350	55	68.62	71.11	13.09	0	32.34	41.97	15	0	2.5
1 Each *BBQ Pork on WW Bun	320	36	2	0	0	14	0	19	11	100	2	350	550	135.23	5.71	3.03	0.4	0.72	1.45	45	0	3
1/2cup Potato Sweet Fries Waffle f/Frz	120	15	2	0	0	4	0	1	6	30	0.3	150	125	0	0	2.38	0	0	0	0	0.12	0.5
Lunch TOTAL	730	95	8	0	0	47	0	33	28.0	530	3.7	1395	950	452.02	285.42	34.13	3.4	39.77	61.14	80	0.3	8.5



Daily Nutrient Analysis: Monday, Week 5, Month Menu February Lunch 2024 Diet: Regular | Texture: Regular | Choice: No choice

	CAL (KCAL)	CHO (G)	FIBER (G)	SOL FIBR (G)	INSOL FIBR (G)	SUGAR (G)	ADDED SUGAR (G)	PRO (G)	FAT (G)	Ca (MG)	Fe (MG)	K (MG)	Na (MG)	P (MG)	VIT A (RE)	VIT C (MG)	VIT D (MCG)	VIT K (MCG)	FOL (MCG)	CHOL (MG)	FATRN (G)	SAT FAT (G)
DAILY TOTAL	965	130	14	0	0	63	0	50	30	690	6	1645	875	747	826	19	6	117	228	90	1	8
								Lur	nch													
1 Each Margarine Spread Cup PC	25	0	0	0	0	0	0	0	3	0	0	0	35	0.8	40.95	0.01	0	5.05	0.05	5	0.18	0.5
1cup House Salad *	25	6	2	0	0	3	0	2	0	40	1	350	15	40.21	209.59	8.37	0	65.87	82.79	0	0	0
1 Each Dressing Italian LoCal PC	15	2	0	0	0	1	0	0	1	0	0	20	135	1.77	0.15	0	0	1.85	0.44	0	0	0
8fl. oz Milk 1% 8 flz PC	100	13	0	0	0	13	0	9	2.5	350	0.1	400	110	233.64	142.65	0	3	0.25	12.3	15	0	1.5
1cup Chicken Spaghetti f/Pulled	380	34	2	0	0	6	0	28	14	200	2	350	330	289.95	133.9	2.16	2	10.36	80.75	70	0.53	4.5
1/2cup Crisp Peach Hmd	240	47	3	0	0	35	0	3	6	30	1	250	60	51.91	86.18	5.79	0.8	9.23	7.5	0	0.41	1
1 Each Breadstick Whole Grain 6in	100	16	3	0	0	2	0	5	1.5	40	1	100	140	82.08	0	0.04	0	0.5	27	0	0	0
1/2cup Vegetable Mix Italian Blend f/Frz	80	12	4	0	0	3	0	3	2	30	1	175	50	46.55	212.64	2.91	0.4	24.27	17.49	0	0.13	0
Lunch TOTAL	965	130	14	0	0	63	0	50	30.0	690	6.1	1645	875	746.91	826.06	19.28	6.2	117.38	228.32	90	1.25	7.5



Daily Nutrient Analysis: Tuesday, Week 5, Month Menu February Lunch 2024 Diet: Regular | Texture: Regular | Choice: No choice

															anono							
	CAL (KCAL)	CHO (G)	FIBER (G)	SOL FIBR (G)	INSOL FIBR (G)	SUGAR (G)	ADDED SUGAR (G)	PRO (G)	FAT (G)	Ca (MG)	Fe (MG)	K (MG)	Na (MG)	P (MG)	VIT A (RE)	VIT C (MG)	VIT D (MCG)	VIT K (MCG)	FOL (MCG)	CHOL (MG)	FATRN (G)	SAT FAT (G)
DAILY TOTAL	740	99	11	0	0	45	0	44	27	695	9	1895	1065	733	1448	39	5	418	276	165	1	8
			·					Lun	ch									· · · · · ·	· · · · · ·			
1 Each Margarine Spread Cup PC	25	0	0	0	0	0	0	0	3	0	0	0	35	0.8	40.95	0.01	0	5.05	0.05	5	0.18	0.5
8fl. oz Milk 1% 8 flz PC	100	13	0	0	0	13	0	9	2.5	350	0.1	400	110	233.64	142.65	0	3	0.25	12.3	15	0	1.5
1/2cup Noodles Parslied	120	20	1	0	0	1	0	4	3	20	1.25	100	125	66.82	23.32	0.32	0.4	5.68	63.08	25	0.15	0.5
1/2cup Pineapple Blushing Chunks f/Cnd	80	22	1	0	0	19	0	1	0	20	0.4	150	15	10.46	2.42	11.49	0	0.36	6.12	0	0	0
3/4cup Beef Stroganoff f/Cubes	170	8	1	0	0	2	0	19	8	40	2.25	400	200	195.33	33.8	1.54	0.4	2.64	8.11	65	0.39	3.5
1 Each Roll Wheat f/RTB Dough	110	22	3	0	0	4	0	4	2	50	1.25	125	230	95.2	0	0	0	0.85	12.75	0	0	0
1/2cup Carrot Savory f/Frz	50	8	3	0	0	4	0	1	2.5	40	0.75	200	75	29.31	786.24	2.73	0.4	16.34	10.53	5	0.13	0
1cup Spinach Salad w/Cheese No Dressing	70	4	2	0	0	1	0	6	4.5	175	2.5	500	140	99.28	418.64	22.69	0.4	384.98	163.1	50	0.08	2
1 Each Dressing Italian LoCal PC	15	2	0	0	0	1	0	0	1	0	0	20	135	1.77	0.15	0	0	1.85	0.44	0	0	0
Lunch TOTAL	740	99	11	0	0	45	0	44	26.5	695	8.5	1895	1065	732.61	1448.17	38.78	4.6	418.0	276.48	165	0.93	8.0




Daily Nutrient Analysis: Wednesday, Week 5, Month Menu February Lunch 2024 Diet: Regular | Texture: Regular | Choice: No choice

	CAL (KCAL)	CHO (G)	FIBER (G)	SOL FIBR (G)	INSOL FIBR (G)	SUGAR (G)	ADDED SUGAR (G)	PRO (G)	FAT (G)	Ca (MG)	Fe (MG)	K (MG)	Na (MG)	P (MG)	VIT A (RE)	VIT C (MG)	VIT D (MCG)	VIT K (MCG)	FOL (MCG)	CHOL (MG)	FATRN (G)	SAT FAT (G)
DAILY TOTAL	865	138	12	0	0	72	0	37	23	525	5	1450	890	437	433	28	4	41	90	80	1	5
								Lu	ınch													
1 Each Margarine Spread Cup PC	25	0	0	0	0	0	0	0	3	0	0	0	35	0.8	40.95	0.01	0	5.05	0.05	5	0.18	0.5
1 Each Apple Baked f/Fresh	220	53	4	0	0	46	0	1	2	40	0.5	250	75	22.93	23.15	7.29	0.4	5.7	5.22	0	0.13	0
8fl. oz Milk 1% 8 flz PC	100	13	0	0	0	13	0	9	2.5	350	0.1	400	110	233.64	142.65	0	3	0.25	12.3	15	0	1.5
3oz Chicken Pieces Brd Fried RTB Frz	160	6	0	0	0	5	0	15	9	20	0.75	0	310	0	0	0	0	0	0	60	0	2.5
1/2cup Potato Sliced Parslied f/Fresh	140	30	2	0	0	2	0	3	1.5	10	0.75	550	70	68.96	14.02	17.66	0.2	4.57	12.61	0	0.1	0
1/2cup Vegetable Mix 4 Blend	80	12	4	0	0	3	0	3	2	30	0.75	175	50	46.38	212.58	2.91	0.4	23.38	17.26	0	0.13	0
2 Slice Bread Wheat	140	24	2	0	0	3	0	6	2.5	75	2	75	240	64.5	0	0.1	0	2.45	42.5	0	0.02	0
Lunch TOTAL	865	138	12	0	0	72	0	37	22.5	525	4.85	1450	890	437.21	433.35	27.97	4.0	41.4	89.94	80	0.56	4.5



Daily Nutrient Analysis: Thursday, Week 5, Month Menu February Lunch 2024 Diet: Regular | Texture: Regular | Choice: No choice

	CAL (KCAL)	CHO (G)	FIBER (G)	SOL FIBR (G)	INSOL FIBR (G)	SUGAR (G)	ADDED SUGAR (G)	PRO (G)	FAT (G)	Ca (MG)	Fe (MG)	K (MG)	Na (MG)	P (MG)	VIT A (RE)	VIT C (MG)	VIT D (MCG)	VIT K (MCG)	FOL (MCG)	CHOL (MG)	FATRN (G)	SAT FAT (G)
DAILY TOTAL	830	108	9	0	0	39	0	38	32	690	5	1790	1180	701	321	21	3	46	187	90	1	12
								L	unch													
1 Each Margarine Spread Cup PC	25	0	0	0	0	0	0	0	3	0	0	0	35	0.8	40.95	0.01	0	5.05	0.05	5	0.18	0.5
1 Each Crackers Saltine 2-ct Pkg	15	3	0	0	0	0	0	0	0	0	0.2	0	30	3.06	0.03	0	0	0.76	4.02	0	0.01	0
8fl. oz Milk 1% 8 flz PC	100	13	0	0	0	13	0	9	2.5	350	0.1	400	110	233.64	142.65	0	3	0.25	12.3	15	0	1.5
2 Each Beef Taco Crispy	370	23	3	0	0	6	0	18	24	200	2.5	600	510	272	107.98	12.21	0.2	16.56	48.78	65	0.95	10
6fl. oz Soup Bean Black Cilantro Hmd	90	18	4	0	0	2	0	6	0	50	1.75	450	300	95.6	3.47	4.62	0	3.66	113.94	0	0	0
1/2cup Rice Cilantro No Base	130	25	1	0	0	0	0	3	2.5	30	0.3	75	150	46.21	2.17	0.17	0	3.58	2.8	0	0.01	0
1 Each Sour Cream Fat Free PC	20	5	0	0	0	0	0	1	0	40	0	40	40	26.93	20.7	0	0	0	3.12	5	0	0
1/2cup Grapes Fresh	80	21	1	0	0	18	0	1	0	20	0.5	225	5	22.68	3.4	3.63	0	16.56	2.27	0	0	0
Lunch TOTAL	830	108	9	0	0	39	0	38	32.0	690	5.35	1790	1180	700.92	321.35	20.64	3.2	46.42	187.28	90	1.15	12.0



ALTERNATE MEALS

Alternate meals have been provided for both Fall Winter and Spring Summer menus. These meals are intended to be used to swap out an entire meal from the planned 4-week menu. This may be desired based on participant preference, product availability, operational preference, or to increase menu customer choice.

Each of the alternate meals has been planned to meet the nutritional requirements for the older adults served under the Older Americans Act. Recipes have been provided for the alternate meals.



Health & Human Services





MONDAY		TUESDAY		WEDNESDAY		THURSDAY		FRIDAY			
				PROVIDER CHOI	CE	PROVIDER CH	OICE	PROVIDER CHOICE			
Garden Salad	1 Cup	BBQ Beef	2 Oz	Grilled Bratwurst	1 each	BBQ Pork Ribs	3 Oz	RS Ham	3 Oz		
Sweet & Sour Pork	1 Cup	Glazed Sweet Potatoes	1/2 Cup	Baked Potato	1 whole	Baked Beans	1/2 Cup	Mashed Sweet Potatoes	1/2 Cup		
Fried Rice	1/2 Cup	Seasoned Green Peas	1/2 Cup	Balsamic Brussels		Au Gratin Potatoes	4 Oz	Stewed Tomatoes	1/2 Cup		
Fresh Whole Pear	1 each	Hot Spiced Apples	1/2 Cup	Sprouts	1/2 Cup	Fresh Cantaloupe	1 Cup	Banana	1 each		
Whole Wheat Bread	1 slices	WW Hamburger Bun	1 each	Winter Fresh Fruit Salad	1 Cup	Whole Wheat Bread	2 slices	Whole Wheat Bread	2 slices		
1.5 oz FF Italian Dressing	1 each	Margarine Cup	1 each	Whole Wheat Bread	2 slices	Margarine Cup	1 each	Margarine Cup	1 each		
Margarine Cup	1 each	1% Milk	8 fl. oz	Margarine Cup	1 each	1% Milk	8 fl. oz	1% Milk	8 fl. oz		
1% Milk	8 fl. oz			Sour Cream	1 each						
				1% Milk	8 fl. oz						

*Meals labeled as "Provider Choice" are intended to be served on a one time per month basis. Only one labeled meal may be used per month as they vary from the standard nutritional requirements.

*Meals >/=1400mg Sodium are considered "Provider Choice"

Dakota Be Legendary. | Health & Human Services dietary solutions

MONDAY		TUESDAY		WEDNESDAY		THURSDAY		FRIDAY	
PROVIDER CHO	CE					LUNCH			
Lettuce & Tomato Salad	1 Cup	Swedish Meatballs	3 each	Marinated Beef Kabob	1 each	Ham & Bean Soup	6 fl. oz	Meatloaf	3 Oz
Cheese Ravioli & Sauce	1 Cup	Parslied Noodles	1/2 Cup	Wild Rice Pilaf	1/2 Cup	Collard Greens	1/2 Cup	Mashed Potatoes	1/2 Cup
Spinach with Garlic Butter	1/2 Cup	Seasoned Carrots	1/2 Cup	Broccoli Normandy	1/2 Cup	Pineapple Crisp	1/2 Cup	Brussels Sprouts with	
Spiced Peaches	1/2 Cup	Scalloped Apples	1/2 Cup	Oranges, Pineapples &		Cornbread	1 (2x3)	Bacon	1/2 Cup
Whole Wheat Bread	1 slices	Whole Wheat Bread	1 slices	Bananas	1/2 Cup	Margarine Cup	1 each	Seasonal Fresh Fruit	1 Cup
Margarine Cup	1 each	Margarine Cup	1 each	Whole Wheat Bread	2 slices	1% Milk	8 fl. oz	Whole Wheat Bread	2 slices
LoCal Ranch Dressing	1 each	1% Milk	8 fl. oz	Margarine Cup	1 each			Margarine Cup	1 each
1% Milk	8 fl. oz	.,		1% Milk	8 fl. oz			Brown Gravy	2 fl. oz
	0 11. 02							1% Milk	8 fl. oz

*Meals labeled as "Provider Choice" are intended to be served on a one time per month basis. Only one labeled meal may be used per month as they vary from the standard nutritional requirements.

*Meals >/=1400mg Sodium are considered "Provider Choice"

TABLE OF CONTENTS

Lettuce Tossed Salad (Garden Salad)	5
Pork Sweet & Sour f/Loin (Sweet & Sour Pork)	6
Juice Pineapple f/Frz Conc 6 flz (Pineapple Juice)	8
Rice Fried w/Soy Sauce (Fried Rice)	9
Dressing Italian Fat Free PC (FF Italian Dressing)	11
Milk 1% 8 flz PC (1% Milk)	12
Potato Sweet Glazed Orange f/Fresh (Glazed Sweet Potatoes)	13
Juice Orange f/BIB 6 flz (Orange Juice)	15
Peas Green w/Paprika f/Frz (Seasoned Green Peas)	16
Apple Slices Hot Cinnamon f/Frz (Hot Spiced Apples)	17
Milk 1% 8 flz PC (1% Milk)	18
Bratwurst Grilled (Grilled Bratwurst)	19
Potato Baked (Baked Potato)	20
Brussels Sprouts Balsamic f/Frz (Balsamic Brussels Sprouts)	21
Fruit Fresh Winter Salad w/Fresh Orange (Winter Fresh Fruit Salad)	23
Banana Whole Fresh (Banana)	24
Milk 1% 8 flz PC (1% Milk)	26

BBO Pork Ribs (BBO Pork Ribs)	27
Beans Baked f/Cnd (Baked Beans)	28
Potato Au Gratin RTC (Au Gratin Potatoes)	30
Melon Cantaloupe Cubes f/Fresh (Fresh Cantaloupe)	31
Milk 1% 8 flz PC (1% Milk)	32
Ham Ckd Bnls RS (RS Ham)	33
Potato Sweet Mashed f/Cnd (Mashed Sweet Potatoes)	34
Tomato Stewed f/Cnd (Stewed Tomatoes)	36
Banana Whole Fresh (Banana)	38
Milk 1% 8 flz PC (1% Milk)	40
Lettuce Tomato Tossed Salad f/Mix (Lettuce & Tomato Salad)	41
Ravioli Cheese w/Sauce f/RTC (Cheese Ravioli & Sauce)	42
Spinach w/Garlic Butter (Spinach with Garlic Butter)	44
Spread Garlic Butter (Garlic Butter Spread)	46
Peaches Spiced Slices Hot Cold f/Cnd (Spiced Peaches)	
Milk 1% 8 flz PC (1% Milk)	
Meatballs Swedish w/Sauce (Swedish Meatballs)	50
Noodles Parslied (Parslied Noodles)	52
Carrot Dilled f/Frz Bias (Seasoned Carrots)	54

Apple Scalloped Hmd f/Frz (Scalloped Apples)	55
Milk 1% 8 flz PC (1% Milk)	57
Beef Kabobs Marinated (Marinated Beef Kabob)	58
Marinade Beef (Beef Marinade)	60
Rice Pilaf Wild f/Rice Blend (Wild Rice Pilaf)	62
Vegetable Mix Broccoli Normandy f/Frz (Broccoli Normandy)	64
Orange Pineapple & Banana (Oranges, Pineapples & Bananas)	65
Banana Whole Fresh (Banana)	66
Milk 1% 8 flz PC (1% Milk)	68
Soup Ham & Bean Hmd f/Cnd Beans (Ham & Bean Soup)	
Greens Collard f/Frz (Collard Greens)	71
Crisp Pineapple Hmd (Pineapple Crisp)	73
Cornbread f/Mix (Cornbread)	75
Milk 1% 8 flz PC (1% Milk)	
Meatloaf No Sauce (Meatloaf)	77
Potato Mashed f/Inst Granules (Mashed Potatoes)	
Brussels Sprouts w/Bacon f/Frz (Brussels Sprouts with Bacon)	
Fruit Fresh Fall/Winter (Seasonal Fresh Fruit)	
Banana Whole Fresh (Banana)	

Milk 1% 8 flz PC (1% Milk)



COOK TEMP	COOK METHOD	SER	VING SIZE	ALLERGEN	S						
0.0 °F	Chill		1 Cup	□Contains: Ca	Contains: Carrots						
	NUTRIENTS PER SERVING										
CALORIES	CARBOHYDRATES	PROTEIN	TOTAL FAT	CALCIUM	SODIUM						
20 kcal	5 g	2 g	0 g	30 mg	25 mg						

	INGREDIENTS	SERVINGS 25	SERVINGS 50	SERVINGS 75	SERVINGS 100	INGREDIENT PREP	PREPARATION STEP
	Lettuce, Iceberg	2 lb 8 Oz	5 lb	7 lb 8 Oz	10 lb		WASH HANDS before beginning preparation & SANITIZE surfaces & equipment.
	Lettuce, Green Leaf	1 lb 4 Oz	2 lb 8 Oz	3 lb 12 Oz	5 lb		
1	Lettuce, Romaine Fresh	1 lb 4 Oz	2 lb 8 Oz	3 lb 12 Oz	5 lb		
	Carrot, Fresh	12 Oz	1 lb 8 Oz	2 lb 4 Oz	3 lb 0 Oz	Shredded	
2							Preprep: Rinse and drain greens. Pare and shred carrots. Tear or cut lettuce and other greens into bite-size pieces. Add carrots and mix lightly.
3							Just before serving, portion into individual salad bowls, 1 cup per bowl.
4							CCP Maintain <40F/4C; discard unused product.

V۲

dieta

solutions

Health & Human Services

Dakota

Be Legendary.



COOK	COOK-END	COOK	SERVING	ALLERGENS
TIME	TEMP	METHOD	SIZE	
75 Min	145 °F	Saute	1 Cup	□Contains: AllergenSoy, Peppers Bell, Corn, Chicken, AllergenWheat, Pineapple, AllergenSulphites, Pork & Products, Onion, Garlic

NUTRIENTS PER SERVING							
CALORIES	CARBOHYDRATES	PROTEIN	TOTAL FAT	CALCIUM	SODIUM		
250 kcal	20 g	19 g	11 g	40 mg	520 mg		

	INGREDIENTS	SERVINGS 25	SERVINGS 50	SERVINGS 75	SERVINGS 100	INGREDIENT PREP	PREPARATION STEP
	Sauce, Soy Bulk LS	3/4 Cup	1 2/3 Cup	2 1/2 Cup	3 1/3 Cup		WASH HANDS before beginning preparation & SANITIZE surfaces & equipment.
1	Pork, Loin Bnls	6 lb 4 Oz	12 lb 8 Oz	18 lb 12 Oz	25 lb	Cubed	
	Pan Coating, Spray	0.5 Oz	0.5 Oz	0.5 Oz	1 Oz		Pour soy sauce over meat and mix lightly. Let stand at least 1 hr. Refrigerate while
2	Base, Chicken Paste LS G-F	1 Tbsp 1 tsp	2 Tbsp 2 tsp	1/4 Cup	1/3 Cup		marinating.
	Water, Tap	2 2/3 Cup	1 1/4 Qt	2 Qt	2 3/4 Qt		
2	Sugar, Brown Light	2/3 Cup	1 1/3 Cup	2 Cup	2 2/3 Cup		Brown meat. Drain fat. Combine base and water and add to meat. Simmer until meat is
3	Cornstarch	1/3 Cup	2/3 Cup	1 Cup	1 1/3 Cup		tender approximately 1 hr.



Pork Sweet & Sour f/Loin (Sweet & Sour Pork)

	INGREDIENTS	SERVINGS 25	SERVINGS 50	SERVINGS 75	SERVINGS 100	INGREDIENT PREP	PREPARATION STEP			
	Vinegar, White	1 Cup	2 Cup	3 Cup	1 Qt		Combine sugar and cornstarch.			
4	Juice Pineapple f/Frz Conc 6 flz	2/3 Cup	1 1/3 Cup	2 Cup	2 2/3 Cup					
	Sauce, Soy Bulk LS	1/2 Cup	1.0 Cup	1 1/3 Cup	1 3/4 Cup					
	Pepper, Green Fresh	1 lb 5 Oz	2 lb 11 Oz	4 lb	5 lb 5 Oz	Julienne	Add drained pineapple juice, vinegar and soy sauce to cornstarch mixture. Mix until smooth. Add to meat while stirring. Cook slowly until thickened.			
5	Onion, Yellow	10.5 Oz	1 lb 5 Oz	2 lb	2 lb 11 Oz	Sliced				
	Pineapple, Chunks JcPk	1 1/4 Qt	2 3/4 Qt	1 Gal	1 Gal 2 Cup	Drained				
6							Approximately 15 min before serving, add peppers, onion and pineapple; cook gently.			
7			•	•	•		For Fresh Pork and Ham Cuts: Cook to internal temp of 145F/63C held for 15 sec.			
8							CCP Cool: Product must reach 135F/57C to 70F/21C within 2 hrs and 70F/21C to 40F/4C within 4 hrs.			
9							CCP Maintain: Product held at >135F/57C Temperature should be taken every 2 hours during holding. *Maintaining at the proper temperature will present no food safety issue; long hot holding times can affect food quality.			

Juice Pineapple f/Frz Conc 6 flz (Pineapple Juice)



COOK MET	HOD	SERVING SIZE	ALLERGENS					
Make	•	6 fl. oz	Contains: Pineapple					
	NUTRIENTS PER SERVING							
CALORIES	CARBOHYDRATES	PROTEIN	TOTAL FAT	CALCIUM	SODIUM			
80 kcal	20 g	1 g	0 g	30 mg	10 mg			

	INGREDIENTS	SERVINGS 25	SERVINGS 50	SERVINGS 75	SERVINGS 100	PREPARATION STEP
1						WASH HANDS before beginning preparation & SANITIZE surfaces & equipment.
2		30.63 fl. oz	61.25 fl. oz	91.88 fl. oz	122.5 fl. oz	Dilute in cool water; stirring well. Refrigerate <40F/4C.
	Water, Tap	3 3/4 Qt	1 Gal 5 Cup	2 Gal 5 Cup	3 Gal 5 Cup	
3						CCP Keep chilled at 40F/4C.



360 mg

30 mg

COOK METHOD	SERVING SIZE	ALLERGENS							
Stir Fry	1/2 Cup	□Contains: Carrots, Onion, AllergenEggs, AllergenWheat, AllergenSoy, Rice, Peas							
	•	NUTRIENTS PER SERVI	NG						
CALORIES	CARBOHYDRAT	ES PROTEIN	TOTAL FAT	CALCIUM	SODIUM				

4 g

4.5 g

	INGREDIENTS	SERVINGS 25	SERVINGS 50	SERVINGS 75	SERVINGS 100	PREPARATION STEP
	Rice, White Parboiled	2 1/2 Cup	1 1/4 Qt	2.0 Qt	2 1/2 Qt	WASH HANDS before beginning preparation. SANITIZE surfaces & equipment. Preprep: Chop fine Onions and Carrots. Cook Rice in Water and Salt.
1	Water, Tap	1 1/2 Qt	3 Qt	1 Gal 1 Cup	1 Gal 3 Cup	Cook Rice III Water and Sait.
	Salt, Iodized	l tsp	2 tsp	1 Tbsp	1 Tbsp 1 tsp	
2	Peas, Green Frz	10.5 Oz	1 lb 5 Oz	2 lb	2 lb 11 Oz	Partially cook Peas and drain. Set aside.
	Egg, Liquid Frz	1/2 Cup	1 Cup	1 1/2 Cup	2 Cup	Add Eggs and mix well. Add Salt. Maintain at <40F until used. Saute to *internal temp 155F for 15 sec in
3	Salt, Iodized	1 tsp	2 tsp	1 Tbsp	1 Tbsp 1 tsp	Oil; stirring Egg to break into small pieces. * Maintain >140F.
	Oil, Vegetable	1 Tbsp	2 Tbsp	3 Tbsp	1/4 Cup	
4	Oil, Vegetable	1/3 Cup	3/4 Cup	1 1/8 Cup	1 1/2 Cup	Saute Onions and Carrots in Oil until tender. Add Soy Sauce to Rice mixture. Add Rice mixture to Onions.

130 kcal

Rice Fried w/Soy Sauce (Fried Rice)

INGREDIENTS	SERVINGS 25	SERVINGS 50	SERVINGS 75	SERVINGS 100	PREPARATION STEP
Sauce, Soy Bulk LS	1/3 Cup	3/4 Cup	1 1/8 Cup	1 1/2 Cup	
Onion, Yellow	8 Oz	1 lb	1 lb 8 Oz	2 lb	
Carrot, Fresh	4 Oz	8 Oz	12 Oz	1 lb	
					Stir in cooked Peas and Eggs. Serve immediately.
					CCP Maintain >140F for only 4 hrs. CCP - Cool: Product must reach 140F to 70F within 2 hrs and 70F to 40F within 4 hrs. CCP - Reheat: To internal temp of 165F held for 15 sec within 1 hr - one time only.



SERVING	SIZE	ALLERGENS							
1 ead	ch	□Contains: AllergenSulphites							
		NUTRIENTS F	PER SERVING						
CALORIES	CARBOHYDRATI	S PROTEIN		TOTAL FAT	CALCIUM	SODIUM			
20 kcal	4 g	0 g		0 g	20 mg	490 mg			

	INGREDIENTS	SERVINGS 25	SERVINGS 50	SERVINGS 75	SERVINGS 100	PREPARATION STEP
1						WASH HANDS before beginning preparation & SANITIZE surfaces & equipment.
2	2					Portion according to serving size.
3	5					Discard unused product.

100 kcal



110 mg

350 mg

SERV	ING SIZE	ALLERGENS							
8	fl. oz	Contains: AllergenMilk							
NUTRIENTS PER SERVING									
CALORIES	CARBOHYDRATES	PROTEIN	CALCIUM	SODIUM					

2.5 g

9 g

	INGREDIENTS	SERVINGS 25	SERVINGS 50	SERVINGS 75	SERVINGS 100	PREPARATION STEP
1						WASH HANDS before beginning preparation & SANITIZE surfaces & equipment.
2						Portion according to serving size.
3						CCP Maintain <40F/4C.
4						Discard unused product.

Potato Sweet Glazed Orange f/Fresh (Glazed Sweet Potatoes)



СООК ТЕМР	COOK TEMP COOK METHOD SERVING UTENSIL		SERVING SIZE						
400.0 °F	400.0 °F Bake #8 scoo		1/2 Cup	□Contains: Potatoes, Sweet, Orange, AllergenSoy, AllergenMilk, C			enMilk, Citrus		
NUTRIENTS PER SERVING									
CALORIE	S	CARBOHYDRATES		PROTEIN	TOTAL FAT	CALCIUM	SODIUM		
180 kcal 36 g			2 g	3.5 g	50 mg	85 mg			

	INGREDIENTS	SERVINGS 25	SERVINGS 50	SERVINGS 75	SERVINGS 100	PREPARATION STEP
1	Potato, Sweet Fresh	5 lb	10 lb	15 lb	20 lb	WASH HANDS before beginning preparation & SANITIZE surfaces & equipment. Pre-prep: Zest Oranges. Select small even-sized Sweet Potatoes or Yams. Scrub then arrange on baking sheet. Steam or boil until tender. When cool enough to handle, peel and cut in half lengthwise. Arrange in shallow pan. *Maintain <40F/4C. until ready to complete.
	Sugar, Brown Light	1 3/4 Cup	3 1/2 Cup	1 1/4 Qt	1 3/4 Qt	Mix Sugar, Margarine, Orange Zest and Juice. Heat to boiling point to make a syrup.
	Margarine, Solids	4 Oz	8 Oz	12 Oz	1 lb	
2	Orange Fresh Whole	1 whole	2 whole	3 whole	4 whole	
	Juice Orange f/BIB 6 flz	1 Cup	2 Cup	3 Cup	1 Qt	
3						Pour Syrup over Potatoes and Bake to *internal temp 145F/62C for 15 sec.

Potato Sweet Glazed Orange f/Fresh (Glazed Sweet Potatoes)

	INGREDIENTS	SERVINGS 25	SERVINGS 50	SERVINGS 75	SERVINGS 100	PREPARATION STEP
4						CCP Maintain >140F/60C. Temperature should be taken every 2 hours during holding. *Maintaining at the proper temperature will present no food safety issue; long hot holding times can affect food quality. Refer to local or regional public health regulations for specific times. CCP Cool: Product must reach 140F/60C to 70F/21C within 2 hrs and 70F/21C to 40F/4C within 4 hrs. CCP Reheat: To internal temp of 165F/74C held 15 sec within 2 hrs - one time only.
5						Cook Time: 20-30Minutes

Page 14 of

dietary

solutions

Dakota

Be Legendary.

Health & Human Services



COOK METH	OD SERV	ING SIZE	ALLERGENS				
Make	6	fl. oz	□Contains: Orange, Citrus				
		NUTRIENTS PER SER	RVING				
CALORIES	CARBOHYDRATES	PROTEIN	TOTAL FAT	CALCIUM	SODIUM		
60 kcal	14 g	1 g	0 g	20 mg	10 mg		

	INGREDIENTS	SERVINGS 25	SERVINGS 50	SERVINGS 75	SERVINGS 100	PREPARATION STEP
1						WASH HANDS before beginning preparation & SANITIZE surfaces & equipment.
2	Water, Tap	3 3/4 Qt	1 Gal 5 Cup	2 Gal 5 Cup	3 Gal 5 Cup	Prepare product as per package instructions.
_	Juice, Orange Conc BIB 4:1	3 3/4 Cup	2.0 Qt	2 3/4 Qt	3 3/4 Qt	
3						+CCP - Serve Chilled <40F/4C.

Peas Green w/Paprika f/Frz (Seasoned Green Peas)



COOK TIME	COOK METHOD	SERVING SIZE	ALLERGENS					
6 Min	Steam	1/2 Cup	Contains	□Contains: AllergenSoy, Peas, AllergenMilk				
		NUTRIEN	TS PER SERVING					
CALORIES	CARBOHYDRATE	S PROT	EIN TOTAL FAT	CALCIUM	SODIUM			
90 kcal	13 g	5 <u>c</u>	2 g	30 mg	115 mg			

	INGREDIENTS	SERVINGS 25	SERVINGS 50	SERVINGS 75	SERVINGS 100	PREPARATION STEP
1						WASH HANDS before beginning preparation & SANITIZE surfaces & equipment.
	Peas, Green Frz	5 lb	10 lb	15 lb	20 lb	Steam or boil peas until tender. Add seasonings and mix well.
2	Margarine, Solids	1/4 Cup	1/2 Cup	3/4 Cup	1 Cup	
	Paprika	1 tsp	2 tsp	1 Tbsp	1 Tbsp 1 tsp	
3						CCP Maintain: Product held at >135F/57C Temperature should be taken every 2 hours during holding. *Maintaining at the proper temperature will present no food safety issue; long hot holding times can affect food quality.
4						CCP Cool: Product must reach 135F/57C to 70F/21C within 2 hrs and 70F/21C to 40F/4C within 4 hrs.
5						CCP Reheat: To internal temperature of 165F/74C held for at least 15 seconds.

Apple Slices Hot Cinnamon f/Frz (Hot Spiced Apples)



COOK TIME	СООК ТІМЕ СООК ТЕМР СООК МЕТНОД		SERVING SIZE	SERVING SIZE ALLERGENS				
25 Min	0.0 °F	Simmer	1/2 Cup	Contains: AllergenMilk, Cinnamon, Apples, AllergenSoy				
	NUTRIENTS PER SERVING							
CALORIES	CALORIES CARE		PROT	IN TOTAL FAT	CALCIUM	SODIUM		
100 kcal	100 kcal 18 g		0 g	4 g	10 mg	80 mg		

	INGREDIENTS	SERVINGS 25	SERVINGS 50	SERVINGS 75	SERVINGS 100	PREPARATION STEP
1						WASH HANDS before beginning preparation & SANITIZE surfaces & equipment.
	Cinnamon, Ground	1 tsp	2 tsp	1 Tbsp	1 Tbsp 1 tsp	Combine undrained fruit and seasonings. Heat apples to cook off 1/2 liquid and reach minimum internal temp >135F/57C for 15 sec.
	Salt, Iodized	1/2 tsp	l tsp	1 1/2 tsp	2 tsp	
2	Apple Slices, Frz	5 lb	10 lb	15 lb	20 lb	
	Margarine, Solids	4 Oz	8 Oz	12 Oz	1 lb	
	Sugar, Granulated Bulk	3/4 Cup	1 2/3 Cup	2 1/2 Cup	3 1/3 Cup	
3						CCP Maintain: Product held at >135F/57C Temperature should be taken every 2 hours during holding. *Maintaining at the proper temperature will present no food safety issue; long hot holding times can affect food quality.

100 kcal



110 mg

350 mg

SERVING	SIZE	ALLERGENS					
8 fl. (oz	Contains: AllergenMilk					
		NUTRIENTS PER SERVING					
CALORIES	CARBOHYDRATES	PROTEIN	TOTAL FAT	CALCIUM	SODIUM		

2.5 g

9 g

	INGREDIENTS	SERVINGS 25	SERVINGS 50	SERVINGS 75	SERVINGS 100	PREPARATION STEP
1						WASH HANDS before beginning preparation & SANITIZE surfaces & equipment.
2						Portion according to serving size.
3						CCP Maintain <40F/4C.
4						Discard unused product.



SERVING UTE	NSIL	SERVING SIZE	ALLERGENS		
Tongs		1 each Contains: Pork & Proc			
		NUTRIENTS PER	SERVING		
CALORIES	CARBOHYDRATES	PROTEIN	TOTAL FAT	CALCIUM	SODIUM
380 kcal	4 g	16 g	33 g	40 mg	960 mg

	INGREDIENTS	SERVINGS 25	SERVINGS 50	SERVINGS 75	SERVINGS 100	PREPARATION STEP
1	Sausage, Bratwurst	25 each	50 each	75 each	100 each	WASH HANDS before beginning preparation. SANITIZE surfaces & equipment. Grill according to package instructions.
2						CCP Maintain >140F/60C for only 4 hrs. CCP Cool: Product must reach 140F/60C to 70F/21C within 2 hrs and 70F/21C to 40F/4C within 4 hrs. CCP Reheat: To internal temp of 165F/74C held 15 sec within 2 hrs - one time only.



СООК ТЕМР	COOK METHOD	SERVING UTENSIL	SERVING SIZE	ALLERGENS		
350.0 °F	Bake	Tongs	1 whole	□Contains: Potatoes		
	NUTRIENTS PER SERVING					
CALORIES	CARBOHYDRATES	PROTEIN	TOTAL FAT	CALCIUM	SODIUM	
170 kcal	40 g	4 g	0 g	10 mg	10 mg	

	INGREDIENTS	SERVINGS 25	SERVINGS 50	SERVINGS 75	SERVINGS 100	PREPARATION STEP
1	Potato, Russet/Baking Fresh	25 each	50 each	75 each	100 each	WASH HANDS before beginning preparation. SANITIZE surfaces & equipment. Place Potatoes on baking sheet, puncture with fork several times to allow steam to escape. Bake until fork tender. Cut a lengthwise slit in Potatoes prior to serving.
2						CCP Maintain >140F/60C. Temperature should be taken every 2 hours during holding. *Maintaining at the proper temperature will present no food safety issue; long hot holding times can affect food quality. Refer to local or regional public health regulations for specific times. CCP Cool: Product must reach 140F/60C to 70F/21C within 2 hrs and 70F/21C to 40F/4C within 4 hrs. CCP Reheat: To internal temp of 165F/74C held 15 sec within 2 hrs - one time only.
3						Cook Time: 60-90 min



COOK TIME	COOK TEMP	COOK METHOD	SERVING	SIZE	ALLERGENS		
20 Min	425.0 °F	Roast	1/2 C	up	Contains: AllergenSulphites		
		NUTR	RIENTS PER SERVING	3			
CALORIES	CARBOHYD	RATES PR	OTEIN	TOTAL FAT	CALCIUM	SODIUM	
100 kcal	11 g		5 g	6 g	40 mg	160 mg	

	INGREDIENTS	SERVINGS 25	SERVINGS 50	SERVINGS 75	SERVINGS 100	INGREDIENT PREP	PREPARATION STEP
1							WASH HANDS before beginning preparation & SANITIZE surfaces & equipment.
2	Brussels Sprouts, Frz	6 lb 4 Oz	12 lb 8 Oz	18 lb 12 Oz	25 lb	Halved	Spread frozen brussels sprouts on a large baking sheet in an even layer. Bake for 10 minutes.
	Oil, Olive	1/2 Cup	1 Cup	1 1/2 Cup	2 Cup		Remove sprouts from oven. Carefully toss with oil, salt, and pepper. Return to oven and bake until sprouts are tender, 10-15 minutes.
3	Salt, Iodized	1 1/2 tsp	1 Tbsp	1 Tbsp 2 tsp	2 Tbsp	bake until sprouts are tender, 10-15 minutes.	bake until sprouts are tender, 10-13 minutes.
	Pepper, Black Ground	2 tsp	1 Tbsp 1 tsp	2 Tbsp	2 Tbsp 2 tsp		
	Vinegar, Balsamic	1/4 Cup	1/2 Cup	3/4 Cup	1 Cup		In a small bowl whisk together vinegar, brown sugar, and second portion of oil.
4	Sugar, Brown Light	1 Tbsp 1 tsp	2 Tbsp 2 tsp	1/4 Cup	1/3 Cup		
	Oil, Olive	1 Tbsp 1 tsp	2 Tbsp 2 tsp	1/4 Cup	1/3 Cup		

Brussels Sprouts Balsamic f/Frz (Balsamic Brussels Sprouts)



Dakota

Be Legendary

Health & Human Services

Page 22 of

Fruit Fresh Winter Salad w/Fresh Orange (Winter Fresh Fruit Sala

COOK TEMP	COOK METHOD	SERVING SIZE	ALLERGENS							
0.0 °F	Chill	1 Cup	□Conta	ins: Citrus, AllergenSulphi	ites, Bananas, Orange, Ap	, Bananas, Orange, Apples				
			NUTRIENTS PER SERVI	NG						
CALORIES	CARBO	DHYDRATES	PROTEIN	TOTAL FAT	CALCIUM	SODIUM				
120 kcal		33 g		0 g	30 mg	5 mg				

NORTH

Health & Human Services

solutions

	INGREDIENTS	SERVINGS 25	SERVINGS 50	SERVINGS 75	SERVINGS 100	PREPARATION STEP
4	Orange Fresh Whole	10 each	20 each	30 each	40 each	WASH HANDS before beginning preparation & SANITIZE surfaces & equipment.
'	Grapes, Green Seedless	2 lb 8 Oz	5 lb	7 lb 8 Oz	10 lb	
2	Apple, Red Delicious	15 each	30 each	45 each	60 each	Wash and cut fruit, except bananas and apples, into bite-size pieces. Chill until ready to use.
2	Banana Whole Fresh	2 lb 8 Oz	5 lb	7 lb 8 Oz	10 lb	
3						About 30-60 min before service dice apples and slice bananas. Pour small amount of lemon or orange juice over bananas and apple pieces to keep from browning. Drain before using.
4						Combine fruit and chill.
5						CCP Maintain <40F/4C; discard unused product.
6						Note: fruit may vary from foods listed.



SERVING SIZE	ALLERGENS
1 each	□Contains: Bananas

	NUTRIENTS PER SERVING									
CALORIES	CARBOHYDRATES	PROTEIN	TOTAL FAT	CALCIUM	SODIUM					
100 kcal	26 g	2 g	0 g	10 mg	5 mg					

INGREDIENTS	SERVINGS 25	SERVINGS 50	SERVINGS 75	SERVINGS 100	PREPARATION STEP
1					WASH HANDS before beginning preparation & SANITIZE surfaces & equipment.
2					Portion according to serving size.
3					Discard unused product.

Banana Whole Fresh (Banana)

100 kcal



110 mg

350 mg

SERV	ING SIZE		ALLERGENS	ALLERGENS						
8	fl. oz	□Contains: AllergenMilk								
		NUTRIENTS PER SERVIN	G							
CALORIES	CARBOHYDRATES	PROTEIN TOTAL FAT CALCIUM								

2.5 g

9 g

	INGREDIENTS	SERVINGS 25	SERVINGS 50	SERVINGS 75	SERVINGS 100	PREPARATION STEP
1						WASH HANDS before beginning preparation & SANITIZE surfaces & equipment.
2						Portion according to serving size.
3						CCP Maintain <40F/4C.
4						Discard unused product.

BBQ Pork Ribs (BBQ Pork Ribs)



COOK TIME	COOK TEMP COOK METHOD SERVING SIZE			ALLERGENS						
120 Min	325.0 °F	°F Bake 3 Oz		□Contains: Tomato, Pork & Products, AllergenWheat, AllergenSulphites						
				NUTRIENTS PER SERV	ING					
CALORIE	IS	CARBOHYDRAT	ES	PROTEIN	TOTAL FAT	CALCIUM	SODIUM			
330 kca	30 kcal 21 g			21 g	21 g 18 g 50 mg					

	INGREDIENTS	SERVINGS 25	SERVINGS 50	SERVINGS 75	SERVINGS 100	INGREDIENT PREP	PREPARATION STEP
1	Pork, Ribs Raw	7 lb 3 Oz	14 lb 6 Oz	21 lb 9 Oz	28 lb 12 Oz	Trimmed	WASH HANDS before beginning preparation. SANITIZE surfaces & equipment. Separate ribs into serving size pieces. *Refrigerate at <40F/4C.
2	Sauce, BBQ	1 1/4 Qt	2 1/2 Qt	3 3/4 Qt	1 Gal 2 Cup		Place in roasting pan and brown uncovered in oven at 350F until browned lightly, about 30 min. Pour off fat. *Maintain at >135F57C. Pour Sauce over Ribs.
3							Cover with foil and bake at 350F until Meat is tender and *internal temp 160F/71C for 15 sec is reached, about 1 1/2 hrs.
4							Uncover and bake an additional 20-30 min.
5							CCP Maintain >135F/57C for only 4 hrs.
6							CCP Cool: Product must reach 140F to 70F within 2 hrs and 70F to 40F within 4 hrs.
7							CCP Reheat: To internal temp 165F held 15 sec within 1 hr - one time only.

Beans Baked f/Cnd (Baked Beans)



COOK	COOK	COOK	SERVING	ALLERGENS
TIME	TEMP	METHOD	SIZE	
60 Min	350.0 °F	Bake	1/2 Cup	□Contains: Onion, AllergenSoy, Garlic, AllergenSulphites, Pork & Products, Beans/Legumes, AllergenMilk, Apples, Tomato, Mustard

	NUTRIENTS PER SERVING									
CALORIES	CARBOHYDRATES PROTEIN TOTAL FAT CALCIUM SODIUM									
200 kcal	36 g	7 g	5 g	100 mg	650 mg					

	INGREDIENTS	SERVINGS 25	SERVINGS 50	SERVINGS 75	SERVINGS 100	INGREDIENT PREP	PREPARATION STEP
	Onion, Yellow	1 lb 5 Oz	2 lb 10 Oz	3 lb 15 Oz	5 lb 3 Oz	Chopped Fine	WASH HANDS before beginning preparation. SANITIZE surfaces & equipment.
1	Margarine, Solids	3 Oz	6.5 Oz	9.5 Oz	12.5 Oz		Saute onion in margarine.
	Beans, Baked w/Bacon Cnd	3 1/8 Qt	1 Gal 4 Cup	2 Gal 2 Cup	3 Gal 1 Cup		Add beans, ketchup, vinegar, brown sugar and mustard to onions. Stir to mix well.
	Ketchup, Bulk	1.0 Cup	2 1/8 Cup	3 1/8 Cup	1.0 Qt		
2	Vinegar, Cider Apple	2 Tbsp	1/4 Cup	1/3 Cup	1/2 Cup		
	Sugar, Brown Light	1/2 Cup	1.0 Cup	1 1/2 Cup	2 1/8 Cup		
	Mustard, Powder	3/4 tsp	1 1/2 tsp	2 1/4 tsp	1 Tbsp		

Beans Baked f/Cnd (Baked Beans)



INGR	EDIENTS	SERVINGS 25	SERVINGS 50	SERVINGS 75	SERVINGS 100	INGREDIENT PREP	PREPARATION STEP
5							Scale 3 1/2 qt into steam table pans. Bake, uncovered, in a 350F oven for 1 hour.
•							CCP Maintain >140F/57C for only 4 hrs. CCP Cool: Product must reach 140F to 70F within 2 hrs and 70F to 40F within 4 hrs. CCP Reheat: To internal temp of 165F held 15 sec within 1 hr - one time only.



	COOK-END TEMP	SERVIN	G SIZE	ALLERGENS						
	145 °F	4	Oz	None						
	NUTRIENTS PER SERVING									
CALORIES	CARBOHYDRATES	PROTEIN TOTAL FAT		CALCIUM	SODIUM					
110 kcal	15 g	3 g	4.5 g	100 mg	500 mg					

	INGREDIENTS	SERVINGS 25	SERVINGS 50	SERVINGS 75	SERVINGS 100	PREPARATION STEP
1						WASH HANDS before beginning preparation & SANITIZE surfaces & equipment.
2						Prepare product as per package instructions.
3						CPP- Cook to internal temp of 145F/62C held for 15 sec.
4						Portion according to serving size.
5						CCP Maintain: Product held at >135F/57C Temperature should be taken every 2 hours during holding. *Maintaining at the proper temperature will present no food safety issue; long hot holding times can affect food quality.
6						Discard unused product.



	СООК МЕТНОД	SERVING S	IZE	ALLERGENS							
	Chill	1 Cup		None							
	NUTRIENTS PER SERVING										
CALORIES	CARBOHYDRATES	PROTEIN	TOTAL FAT	CALCIUM	SODIUM						
50 kcal	13 g	2 g	0 g	20 mg	25 mg						

	INGREDIENTS	SERVINGS 25	SERVINGS 50	SERVINGS 75	SERVINGS 100	PREPARATION STEP
1	Melon, Cantaloupe Fresh	8 lb 10 Oz	17 lb 3 Oz	25 lb 13 Oz	34 lb 6 Oz	WASH HANDS before beginning preparation & SANITIZE surfaces & equipment.
2						Remove peel. Remove seeds in center. Cut into 1/2" cubes.
3						CCP Maintain <40F/4C; discard unused product.

100 kcal



110 mg

350 mg

SERV	ING SIZE	ALLERGENS								
8	fl. oz	□Contains: AllergenMilk								
NUTRIENTS PER SERVING										
CALORIES	CARBOHYDRATES	PROTEIN	TOTAL FAT	CALCIUM	SODIUM					

2.5 g

9 g

	INGREDIENTS	SERVINGS 25	SERVINGS 50	SERVINGS 75	SERVINGS 100	PREPARATION STEP
1						WASH HANDS before beginning preparation & SANITIZE surfaces & equipment.
2						Portion according to serving size.
3						CCP Maintain <40F/4C.
4						Discard unused product.



СООК ТЕМР	COOK TEMP COOK-END TEMP		SERVING SIZE	ALLERGENS							
325.0 °F	325.0 °F 145 °F		Bake 3 Oz		Products						
	NUTRIENTS PER SERVING										
CALORIES	CARBOHYDRATES	PROTEIN	TOTAL FAT	CALCIUM	SODIUM						
100 kcal	100 kcal 4 g		3 g	0 mg	607 mg						

	INGREDIENTS	SERVINGS 25	SERVINGS 50	SERVINGS 75	SERVINGS 100	PREPARATION STEP
1						*WASH HANDS before beginning preparation & SANITIZE surfaces & equipment.
2						Prepare product as per package instructions.
3						Portion according to serving size.
4						CPP-Cook to internal temp of 145F/63C held for 15 sec.
5						CCP Maintain: Product held at >135F/57C Temperature should be taken every 2 hours during holding. *Maintaining at the proper temperature will present no food safety issue; long hot holding times can affect food quality.
6						Discard unused product.



COOK TEMP	COOK METHOD	SERVING SIZE	ALLERGENS								
350.0 °F	Bake	1/2 Cup	□Contains: Cinnamon, AllergenSoy, Potatoes, Potatoes, Sweet, AllergenMilk								
NUTRIENTS PER SERVING											
CALORIES		CARBOHYDRATES	PROTEIN	TOTAL FAT	CALCIUM	SODIUM					
200 kcal		44 g	2 g	2 g	40 mg	70 mg					

	INGREDIENTS	SERVINGS 25	SERVINGS 50	SERVINGS 75	SERVINGS 100	INGREDIENT PREP	PREPARATION STEP
1	Potato, Sweet Syrup Cnd	1.5 no. 10 can	3 no. 10 can	4.5 no. 10 can	6 no. 10 can	Drained	WASH HANDS before beginning preparation. SANITIZE surfaces & equipment. Drain 1/2 of liquid from Potatoes and place Potatoes in mixer bowl. Add Margarine, Brown Sugar and Cinnamon to potatoes.
	Sugar, Brown Light	1/2 Cup	1 Cup	1 1/2 Cup	2 Cup		Mash using whip attachment at low speed until there are no lumps.
2	Margarine, Solids	1/4 Cup	1/2 Cup	3/4 Cup	1 Cup	Melted	
	Cinnamon, Ground	1/2 tsp	l tsp	1 1/2 tsp	2 tsp		
3							Arrange mashed Potatoes in 12x20x2 pan(s). Steam to internal temperature of >140F.
4		4					CCP Cool: Product must reach 140F to 70F within 2 hrs and 70F to 40F within 4 hrs.
5	0						CCP Reheat: To internal temp of >165F for at least 15 sec within 1 hr - one time only.



	INGREDIENTS	SERVINGS 25	SERVINGS 50	SERVINGS 75	SERVINGS 100	INGREDIENT PREP	PREPARATION STEP
6							NOTES: 8 lbs fresh =1#10 can Sweet Potatoes = 3 qts canned.
7							Cook Time: 50-60 min

Tomato Stewed f/Cnd (Stewed Tomatoes)



COOK TIME	COOK TEMP	COOK METHOD	SERVING SIZE	ALLERGENS					
20 Min	0.0 °F	Saute	1/2 Cup	Contains: Tomato, Peppers Bell, Onion, Corn, Celery					
			NUTRIENTS	PER SERVING					
CALORIES		CARBOHYDRATES	PROTEI	N TOTAL FAT	CALCIUM	SODIUM			
45 kcal		11 g	2 g	0 g	50 mg	280 mg			

	INGREDIENTS	SERVINGS 25	SERVINGS 50	SERVINGS 75	SERVINGS 100	INGREDIENT PREP	PREPARATION STEP
	Onion, Yellow	3/4 Cup	1 2/3 Cup	2 1/2 Cup	3 1/3 Cup	Diced	WASH HANDS before beginning preparation & SANITIZE surfaces &
1	Celery, Fresh	3/4 Cup	1 2/3 Cup	2 1/2 Cup	3 1/3 Cup	Diced	equipment.
	Pepper, Green Fresh	3/4 Cup	1 2/3 Cup	2 1/2 Cup	3 1/3 Cup	Diced	
	Cornstarch	1/3 Cup	2/3 Cup	1.0 Cup	1 1/4 Cup		Saute Vegetables until tender.
2	Tomato, Diced Cnd	1 no. 10 can	2 no. 10 can	3 no. 10 can	4 no. 10 can		
2	Sugar, Granulated Bulk	2 Tbsp	1/4 Cup	1/3 Cup	1/2 Cup		
	Pepper, Black Ground	3/4 tsp	1 3/4 tsp	2 1/2 tsp	1 Tbsp		



Tomato Stewed f/Cnd (Stewed Tomatoes)

	INGREDIENTS	SERVINGS 25	SERVINGS 50	SERVINGS 75	SERVINGS 100	INGREDIENT PREP	PREPARATION STEP
3							Add cornstarch to small amount of juice from tomatoes; make paste. Combine tomatoes with seasonings and heat to boiling. Add cornstarch paste; stirring constantly cook until thick and clear.
4							CCP Maintain: Product held at >135F/57C Temperature should be taken every 2 hours during holding. *Maintaining at the proper temperature will present no food safety issue; long hot holding times can affect food quality.
5							CCP Cool: Product must reach 135F/57C to 70F/21C within 2 hrs and 70F/21C to 40F/4C within 4 hrs.
6	5				ō	÷	CCP Reheat: To internal temperature of 165F/74C held for at least 15 seconds.



SERVING SIZE	ALLERGENS				
1 each	Contains: Bananas				

		NUTRIENTS PER SERV	ING		
CALORIES	CARBOHYDRATES	PROTEIN	TOTAL FAT	CALCIUM	SODIUM
100 kcal	26 g	2 g	0 g	10 mg	5 mg

INC	GREDIENTS	SERVINGS 25	SERVINGS 50	SERVINGS 75	SERVINGS 100	PREPARATION STEP
1						WASH HANDS before beginning preparation & SANITIZE surfaces & equipment.
2						Portion according to serving size.
3						Discard unused product.





--- ----

13 g

100 kcal



110 mg

350 mg

SER	VING SIZE	ALLERGENS							
8	ß fl. oz	Contains: AllergenMilk							
		NUTRIENTS PER SERVIN	G						
CALORIES	CARBOHYDRATES	PROTEIN	TOTAL FAT	CALCIUM	SODIUM				

2.5 g

9 g

	INGREDIENTS	SERVINGS 25	SERVINGS 50	SERVINGS 75	SERVINGS 100	PREPARATION STEP
1						WASH HANDS before beginning preparation & SANITIZE surfaces & equipment.
2						Portion according to serving size.
3						CCP Maintain <40F/4C.
4						Discard unused product.



соок м	ETHOD	SERVING SIZE		ALLERGENS	ALLERGENS		
Ch	ill	1 Cup		□Contains: Tomato			
		NUTRIENTS PER	RSERVING				
CALORIES	CARBOHYDRATE	ES PROTEIN	TOTAL FAT	CALCIUM	SODIUM		
15 kcal	4 g	1 g	0 g	20 mg	10 mg		

	INGREDIENTS	SERVINGS 25	SERVINGS 50	SERVINGS 75	SERVINGS 100	INGREDIENT PREP	PREPARATION STEP
1							WASH HANDS before beginning preparation & SANITIZE surfaces & equipment.
2							WASH ALL PRODUCE under cool, running water. Drain well.
3	Tomato, Fresh	3.13 each	6.25 each	9.38 each	12.5 each	Diced	Remove stem end of tomato and dice. Chill until ready to serve.
4	Lettuce Mix, Salad	4 lb 11 Oz	9 lb 6 Oz	14 lb 1 Oz	18 lb 12 Oz		Portion 1 cup lettuce into each individual serving bowl. Sprinkle 1 Tablespoon tomatoes over each salad. Serve desired dressing separately.
5							CCP Maintain <40F/4C; discard unused product.



COOK TIME COO	К ТЕМР	COOK-END TEMP	COOK METHOD	SERVING SIZE		ALLERGENS					
20 Min 32	5.0 °F	145 ° F	Cook	Cook 1 Cup		□Contains: Onion, Carrots, Tomato, AllergenMilk, AllergenWheat, AllergenSoy, Garlic					
	NUTRIENTS PER SERVING										
CALORIES	IES CARBOHYDRATES				PROTEIN	TOTAL FAT	CALCIUM	SODIUM			
490 kcal			70 g		23 g	14 g	400 mg	1000 mg			

INGREDIENTS	SERVINGS 25	SERVINGS 50	SERVINGS 75	SERVINGS 100	INGREDIENT PREP	PREPARATION STEP		
Onion, Yellow	1/2 Cup	1.0 Cup	1 1/3 Cup	1 3/4 Cup	Minced	WASH HANDS before beginning preparation & SANITIZE surfaces & equipment.		
Carrot, Fresh	1/3 Cup	3/4 Cup	1 1/8 Cup	1 1/2 Cup	Minced			
Oil, Vegetable	1 Tbsp	2 Tbsp	3 Tbsp	1/4 Cup				
Pepper, Black Ground	1/2 tsp	1 tsp	1 1/2 tsp	2 tsp				
Garlic, Powder	1/4 tsp	1/2 tsp	1/2 tsp	3/4 tsp				
Tomato, Diced Cnd	1 Qt	2 Qt	3 Qt	1 Gal				
Sauce, Marinara	1 1/2 Qt	3 Qt	1 Gal 1 Cup	1 Gal 3 Cup				
Water, Tap	1 Gal 2 Cup	2 Gal 5 Cup	4 Gal 1 Cup	5 Gal 3 Cup		Prepare Sauce: Saute onions and carrots in oil until the onions are soft. Add pepper, to tomatoes and marinara sauce; cook uncovered, for 20 min stirring often.		
Ravioli, Cheese No Sauce Frz	7 lb 3 Oz	14 lb 6 Oz	21 lb 9 Oz	28 lb 12 Oz				



Ravioli Cheese w/Sauce f/RTC (Cheese Ravioli & Sauce)

INGREDIENTS	SERVINGS 25	SERVINGS 50	SERVINGS 75	SERVINGS 100	INGREDIENT PREP	PREPARATION STEP
3 Cheese, Mozzarella Shredded	14 Oz	1 lb 12 Oz	2 lb 10 Oz	3 lb 8 Oz		Bring water to a boil. Drop in frozen pasta and cook until done, about 8 min. DO NOT OVERCOOK.
4						Drain water from cooked ravioli. Put ravioli in shallow baking dish. Pour sauce over pasta. Grate cheese over cauce in baking dish.
5						Bake until cheese melts; about 15-20 min.
6						For Milk & Cheese or non-hazardous items: Cook to internal temp of 145F/62C held for 15 sec.
7						CCP Maintain: Product held at >135F/57C Temperature should be taken every 2 hours during holding. *Maintaining at the proper temperature will present no food safety issue; long hot holding times can affect food quality.
B						CCP Cool: Product must reach 135F/57C to 70F/21C within 2 hrs and 70F/21C to 40F/4C within 4 hrs.
9						CCP Reheat: To internal temperature of 165F/74C held for at least 15 seconds.



СООК ТЕМР	COOK METHOD	SERVING UTENSIL	SERVING SIZE		ALLERGENS						
350.0 °F	Cook	Slotted Spoon	1/2 Cup	□Conta	ins: AllergenMilk, Garlic	, Spinach					
			NUTRIENTS PER SERVIN	IG							
CALORIES	CALORIES CARBOHYDRATES PROTEIN TOTAL FAT CALCIUM SODIUM										
45 kcal	2	۶	3 g	3.5 g	100 mg	125 mg					

	INGREDIENTS	SERVINGS 25	SERVINGS 50	SERVINGS 75	SERVINGS 100	INGREDIENT PREP	PREPARATION STEP
1	Spread Garlic Butter	3 Oz	6 Oz	9 Oz	12 Oz	Prepared	WASH HANDS before beginning preparation & SANITIZE surfaces & equipment.
	Spinach, Fresh	4 lb 8 Oz	9 lb	13 lb 8 Oz	18 lb	Trimmed	
	Salt, Iodized	1/2 tsp	3/4 tsp	1 1/8 tsp	1 1/2 tsp		Prepare Garlic Butter per separate recipe. Blanch Spinach in hot Water for 2 minutes. Drain and place in ice water bath immediately to cool. Drain thoroughly; squeeze out any remaining liquid.
2	Pepper, Black Ground	1/2 tsp	3/4 tsp	1 1/8 tsp	1 1/2 tsp		
3							Place Spinach in pan(s). Sprinkle with Salt and Pepper. Dot with Garlic Butter. Cover and Bake at 350F for 10-15 minutes.
4							CCP Maintain: Product held at >135F/57C Temperature should be taken every 2 hours during holding. *Maintaining at the proper temperature will present no food safety issue; long hot holding times can affect food quality.



Spinach w/Garlic Butter (Spinach with Garlic Butter)

	INGREDIENTS	SERVINGS 25	SERVINGS 50	SERVINGS 75	SERVINGS 100	INGREDIENT PREP	PREPARATION STEP	
5							CCP Cool: Product must reach 135F/57C to 70F/21C within 2 hrs and 70F/21C to 40F/4C within 4 hrs.	
6							CCP Reheat: To internal temperature of 165F/74C held for at least 15 seconds.	



COOK METHOD	SERVING SIZE	ALLERGENS
Mix & Chill	1 O z	Contains: AllergenMilk, Garlic
	NUTR	IENTS PER SERVING

CALORIES	CARBOHYDRATES	PROTEIN	TOTAL FAT	CALCIUM	SODIUM	
220 kcal	0 g	0 g	25 g	20 mg	200 mg	

	INGREDIENTS	SERVINGS 25	SERVINGS 50	SERVINGS 75	SERVINGS 100	INGREDIENT PREP	PREPARATION STEP
1							WASH HANDS before beginning preparation & SANITIZE surfaces & equipment.
2	Butter, Unsalted Bulk	1 lb 11 Oz	3 lb 5 Oz	5 lb	6 lb 11 Oz		Blend Butter with a mixer 10 minutes until light and fluffy.
	Garlic, Whole Fresh	2 Tbsp 2 tsp	1/3 Cup	1/2 Cup	2/3 Cup	Minced	Add Garlic and blend for 1 minute. Add Thyme and blend for 1 minute. Add Parsley and blend for 5 minutes until mixed thoroughly.
3	Thyme, Ground	1 1/4 tsp	3 tsp	1 Tbsp 1 tsp	1 Tbsp 2 tsp		
	Parsley, Fresh	1 Tbsp 1 tsp	2 Tbsp 2 tsp	1/4 Cup	1/3 Cup	Minced	
4							CCP Maintain <40F/4C; discard unused product.



COOK METHOD	SERVING SIZE	ALLERGENS							
Boil	1/2 Cup	Contains: Corn, Cinnamon, AllergenSoy, AllergenMilk, Peach							
		NUTRIENTS PER SERVIN	NG						
CALORIES CARBOHYDRATES PROTEIN TOTAL FAT CALCIUM SODIUM									
130 kcal	31 g	1 g	1 g	10 mg	15 mg				

	INGREDIENTS	SERVINGS 25	SERVINGS 50	SERVINGS 75	SERVINGS 100	PREPARATION STEP	
1						WASH HANDS before beginning preparation & SANITIZE surfaces & equipment.	
2	Peaches, Sliced JcPk	3 Qt	1 Gal 3 Cup	2 Gal 2 Cup	3 Gal	Drain fruit and reserve liquid. Measure drained liquid and water to make 2 quarts of liquid per 50 servings. Bring 3/4 of the total liquid to boiling point.	
3	Cornstarch	1.0 Cup	1 3/4 Cup	2 2/3 Cup	3 1/2 Cup	Mix remaining 1/4 of liquid with cornstarch and add gradually to hot liquid, while stirring with a wire whip. Cook until thick and clear.	
	Cinnamon, Ground	1 1/2 tsp	1 Tbsp	1 Tbsp 2 tsp	2 Tbsp	While still hot, add sugar, margarine and spices. Mix thoroughly and bring to boiling point.	
	Cloves, Ground	1/2 tsp	1 tsp	1 1/2 tsp	2 tsp		
4	Sugar, Granulated Bulk	1 1/2 Cup	3 Cup	1 1/8 Qt	1 1/2 Qt		
	Margarine, Solids	1 Oz	2 Oz	3 Oz	4 Oz		
	Nutmeg, Ground	1 tsp	2 tsp	1 Tbsp	1 Tbsp 1 tsp		

Peaches Spiced Slices Hot Cold f/Cnd (Spiced Peaches)

	INGREDIENTS	SERVINGS 25	SERVINGS 50	SERVINGS 75	SERVINGS 100	PREPARATION STEP	
5						Carefully add drained fruit and mix carefully to avoid breaking or mashing fruit.	
6						Serve warm	
7						CCP Maintain: Product held at >135F/57C Temperature should be taken every 2 hours during holding. *Maintaining at the proper temperature will present no food safety issue; long hot holding times can affect food quality.	
8						Discard unused product.	
9						Note: If serving cold: Quick-chill after Step 5 and chill until served.	

NORTH Dakota

Be Legendary.

Health & Human Services

Page 48 of dieta

V



SERVING SIZE	ALLERGENS
8 fl. oz	Contains: AllergenMilk

NUTRIENTS PER SERVING									
	CALORIES	CARBOHYDRATES	PROTEIN	TOTAL FAT	CALCIUM	SODIUM			
	100 kcal	13 g	9 g	2.5 g	350 mg	110 mg			

	INGREDIENTS	SERVINGS 25	SERVINGS 50	SERVINGS 75	SERVINGS 100	PREPARATION STEP
1						WASH HANDS before beginning preparation & SANITIZE surfaces & equipment.
2						Portion according to serving size.
3						CCP Maintain <40F/4C.
4						Discard unused product.



СООК ТІМЕ	COOK TEMP	COOK-END TEMP	COOK METHOD	SERVING SIZE	ALLERGENS					
60 Min	325.0 °F	325.0 °F 160 °F Bake		3 each	□Contains: Potatoes, AllergenWheat, Beef, Onion, Garlic, AllergenMilk					
				NUTRIENTS	PER SERV	ING				
CALOF	RIES	CARBOHY	DRATES	PROTEI	N	TOTAL FAT	CALCIUM	SODIUM		
290 k	cal	17 <u>c</u>]	18 g		17 g	125 mg	350 mg		

	INGREDIENTS	SERVINGS 25	SERVINGS 50	SERVINGS 75	SERVINGS 100	INGREDIENT PREP	PREPARATION STEP
1							WASH HANDS before beginning preparation & SANITIZE surfaces & equipment.
2	Bread White	1 lb	2 lb	3 lb	4 lb		Soak bread in milk for 1 hr.
2	Milk, 2% Bulk	2 Cup	1 Qt	1 1/2 Qt	2 Qt		
	Beef, Ground 80-85/20-15 Raw	6 lb	12 lb	18 lb	24 lb		Combine meat, potatoes, onion and seasonings in mixer bowl. Refrigerate until ready to cook.
3	Potato, Russet/Baking Fresh	8 Oz	1 lb	1 lb 8 Oz	2 lb	Grated Fine	
	Onion, Yellow	1/4 Cup	1/2 Cup	3/4 Cup	1 Cup	Chopped Fine	
	Garlic, Powder	3/4 tsp	1 1/2 tsp	2 1/4 tsp	1 Tbsp		
4							Make Meatballs: Add bread to meat mixture. Mix to blend, do not overmix. Working 1/4 cup at a time, shape meat-bread mixture into balls. Place on baking pan(s) in a single layer. Bake 400F/204C to brown. Transfer to steamtable pans, reserving drippings.



Meatballs Swedish w/Sauce (Swedish Meatballs)

	INGREDIENTS	SERVINGS 25	SERVINGS 50	SERVINGS 75	SERVINGS 100	INGREDIENT PREP	PREPARATION STEP
	Salt, Iodized	2.0 tsp	1 Tbsp 1 tsp	1 Tbsp 3 tsp	2 Tbsp 2 tsp		Gravy: Whisk flour into meat drippings and blend. Add salt and pepper. Add milk gradually, stirring constantly. Cook until smooth and thickened.
5	Pepper, Black Ground	1 tsp	2 tsp	1 Tbsp	1 Tbsp 1 tsp		
	Flour, All Purpose	3/4 Cup	1 1/2 Cup	2 1/4 Cup	3 Cup		
	Milk, 2% Bulk	1 Qt	2 Qt	3 Qt	1 Gal		
6							Pour gravy over meatballs. Bake at 325F/162C, approximately 1 hr.
7							For Ground Meat (Beef, Pork, Veal, Lamb) and Meat Mixtures: Cook to internal temp of 160F/71C held for 3 minutes.
8							CCP Maintain: Product held at >135F/57C Temperature should be taken every 2 hours during holding. *Maintaining at the proper temperature will present no food safety issue; long hot holding times can affect food quality.
9							CCP Cool: Product must reach 135F/57C to 70F/21C within 2 hrs and 70F/21C to 40F/4C within 4 hrs.
10							CCP Reheat: To internal temperature of 165F/74C held for at least 15 seconds.



COOK TEMP	COOK METHOD	SERVING SIZE	ALLERGENS							
0.0 °F	Boil	1/2 Cup	□Contains: AllergenWheat, AllergenEggs, AllergenSoy, AllergenMilk							
			NUTRIENTS PER SERVING							
CALORIES	CALORIESCARBOHYDRATES120 kcal20 g			TOTAL FAT	CALCIUM	SODIUM				
120 kcal				3 g	20 mg	125 mg				

	INGREDIENTS	SERVINGS 25	SERVINGS 50	SERVINGS 75	SERVINGS 100	INGREDIENT PREP	PREPARATION STEP
	Noodles, Egg Dry	1 lb 8 Oz	3 lb	4 lb 8 Oz	6 lb		WASH HANDS before beginning preparation & SANITIZE surfaces & equipment.
1	Water, Tap	1 Gal 3 Cup	3 Gal	4 Gal 3 Cup	6 Gal		
	Salt, Iodized	1 tsp	2 tsp	1 Tbsp	1 Tbsp 1 tsp		
0	Margarine, Solids	1/4 Cup	1/2 Cup	3/4 Cup	1 Cup	Melted	Bring water to a boil.
2	Parsley, Dried	1/4 Cup	1/2 Cup	3/4 Cup	1 Cup		
3							Add pasta gradually while stirring. Reheat to boiling temp. Cook uncovered at a fast boil until tender, about 10 min. Test for doneness. Noodles should still be firm to the bite. Stir occasionally to help prevent sticking. Drain.
4							Stir in margarine and seasonings.



Noodles Parslied (Parslied Noodles)

	INGREDIENTS	SERVINGS 25	SERVINGS 50	SERVINGS 75	SERVINGS 100	INGREDIENT PREP	PREPARATION STEP
5							CCP Maintain: Product held at >135F/57C Temperature should be taken every 2 hours during holding. *Maintaining at the proper temperature will present no food safety issue; long hot holding times can affect food quality.
6							CCP Cool: Product must reach 135F/57C to 70F/21C within 2 hrs and 70F/21C to 40F/4C within 4 hrs.
7							CCP Reheat: To internal temperature of 165F/74C held for at least 15 seconds.

Carrot Dilled f/Frz Bias (Seasoned Carrots)

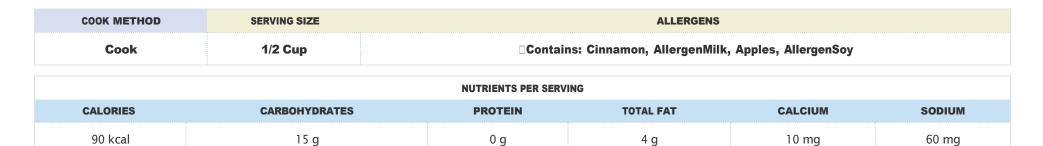


COOK METHOD	SERVING SIZE	ALLERGENS					
Steam	1/2 Cup	Contains: AllergenMilk, Carrots, AllergenSoy					

		NUTRIENTS PER SERV	ING		
CALORIES	CARBOHYDRATES	PROTEIN	TOTAL FAT	CALCIUM	SODIUM
50 kcal	8 g	lg	2.5 g	40 mg	70 mg

	INGREDIENTS	SERVINGS 25	SERVINGS 50	SERVINGS 75	SERVINGS 100	INGREDIENT PREP	PREPARATION STEP
1							WASH HANDS before beginning preparation & SANITIZE surfaces & equipment.
	Carrot, Bias Cut Orange Frz	5 lb	10 lb	15 lb	20 lb		Steam or boil vegetables until tender. Add seasoning and mix well.
2	Margarine, Solids	1/4 Cup	1/2 Cup	3/4 Cup	1 Cup		
	Dill, Weed Dried	1 tsp	2 tsp	1 Tbsp	1 Tbsp 1 tsp	Crushed	
3							CCP Maintain: Product held at >135F/57C Temperature should be taken every 2 hours during holding. *Maintaining at the proper temperature will present no food safety issue; long hot holding times can affect food quality.
4							CCP Cool: Product must reach 135F/57C to 70F/21C within 2 hrs and 70F/21C to 40F/4C within 4 hrs.
5							CCP Reheat: To internal temperature of 165F/74C held for at least 15 seconds.





	INGREDIENTS	SERVINGS 25	SERVINGS 50	SERVINGS 75	SERVINGS 100	PREPARATION STEP
1						WASH HANDS before beginning preparation & SANITIZE surfaces & equipment.
	Salt, Iodized	1/4 tsp	1/2 tsp	3/4 tsp	1 tsp	Combine undrained fruit and seasonings. Cook off 3/4 Liquid and apples until tenser or minimum internal temp of >135F/57C held for 15sec.
	Cinnamon, Ground	1 1/2 tsp	1 Tbsp	1 Tbsp 2 tsp	p 2 2 Thsp	
2	Margarine, Solids	1/2 Cup 1 Cup 1 1/2 Cup 2 Cup				
	Apple Slices, Frz	3 1/2 Qt	1 Gal 5 Cup	2 Gal 4 Cup	3 Gal 3 Cup	
	Sugar, Granulated Bulk	3/4 Cup	1 1/2 Cup	2 1/4 Cup	3 Cup	
3						CCP Maintain: Product held at >135F/57C Temperature should be taken every 2 hours during holding. *Maintaining at the proper temperature will present no food safety issue; long hot holding times can affect food quality.

Apple Scalloped Hmd f/Frz (Scalloped Apples)

	INGREDIENTS	SERVINGS 25	SERVINGS 50	SERVINGS 75	SERVINGS 100	PREPARATION STEP
4						Optional: To serve cool, maintain <40F/4C.
5						NOTES: Can add thin slices of lemon. Peaches/pears may be substituted for apples.

Page 56 of





SERVING SIZE	ALLERGENS					
8 fl. oz	Contains: AllergenMilk					

		NUTRIENTS PER SERV	ING		
CALORIES	CARBOHYDRATES	PROTEIN	TOTAL FAT	CALCIUM	SODIUM
100 kcal	13 g	9 g	2.5 g	350 mg	110 mg

	INGREDIENTS	SERVINGS 25	SERVINGS 50	SERVINGS 75	SERVINGS 100	PREPARATION STEP
1						WASH HANDS before beginning preparation & SANITIZE surfaces & equipment.
2						Portion according to serving size.
3						CCP Maintain <40F/4C.
4						Discard unused product.

COOK	COOK	SERVING	ALLERGENS
TEMP	METHOD	SIZE	
350.0 °F	Bake	1 each	□Contains: Beef, AllergenWheat, AllergenSoy, Peppers Bell, Tomato, Onion, Citrus, Garlic, Lemon, Mustard, Mushroom, AllergenFish, AllergenSulphites

	NUTRIENTS PER SERVING						
CALORIES	CARBOHYDRATES	PROTEIN	TOTAL FAT	CALCIUM	SODIUM		
250 kcal	7 g	21 g	16 g	40 mg	470 mg		

	INGREDIENTS	SERVINGS 25	SERVINGS 50	SERVINGS 75	SERVINGS 100	INGREDIENT PREP	PREPARATION STEP
1	Marinade Beef	1 Qt	2 Qt	3 Qt	1 Gal		WASH HANDS before beginning preparation & SANITIZE surfaces & equipment. Prepare Meat Marinade per separate recipe. Pour 3/4 of the Marinade over Beef Cubes. Refrigerate at <40F/4C overnight. Drain. Soak skewers in Water overnight if wooden skewers
1	Beef, Steak Sirloin 6z	5 lb 12 Oz	11 lb 8 Oz	17 lb 4 Oz	23 lb	Cubed	are used.
	Pepper, Green Fresh	13 Oz	1 lb 10 Oz	2 lb 7 Oz	3 lb 4 Oz	Cut 3/4" Pieces	Wash & trim Vegetables, as appropriate. Place ingredients on each skewer in the following order: Green Pepper, Beef Cube, Onion Wedge, Green Pepper, Beef Cube, Onion Wedge, Mushroom, Beef Cube, and end with a Cherry Tomato
	Onion, Yellow	1 lb 8 Oz	3 lb	4 lb 8 Oz	6 lb	Cut into Wedges	Mushroom, Beef Cube, and end with a Cherry Tomato.
2	Mushrooms, Fresh	12 Oz	1 lb 8 Oz	2 lb 4 Oz	3 lb		
	Tomato, Cherry Fresh	1 lb	2 lb	3 lb	4 lb		

Page 58 of

vr

dietar

solutions

Health & Human Services

Dakota

Be Legendary.

Beef Kabobs Marinated (Marinated Beef Kabob)

	INGREDIENTS	SERVINGS 25	SERVINGS 50	SERVINGS 75	SERVINGS 100	INGREDIENT PREP	PREPARATION STEP
3							Brush Kabobs with reserved Marinade. Bake to *internal temperature of >145F/63C held for at least 15 seconds.
4							CCP Maintain >140F/60C. Temperature should be taken every 2 hours during holding. *Maintaining at the proper temperature will present no food safety issue; long hot holding times can affect food quality. Refer to local or regional public health regulations for specific times. CCP Cool: Product must reach 140F/60C to 70F/21C within 2 hrs and 70F/21C to 40F/4C within 4 hrs. CCP Reheat: To internal temp of 165F/74C held 15 sec within 2 hrs - one time only.
5					•		Cook Time: 15-20 min

Marinade Beef (Beef Marinade)

2 g



330 mg

10 mg

СООК МЕТНОД	SERVING SIZE	SERVING SIZE ALLERGENS					
Make	1 fl. oz						
			NUTRIENTS PER SERVI	NG			
CALORIES CARBOHYDRATES PROTEIN TOTAL FAT CALCIUM						SODIUM	

1 g

9 g

INGREDIENTS	SERVINGS 25	SERVINGS 50	SERVINGS 75	SERVINGS 100	PREPARATION STEP
Sauce, Soy Bulk LS	1/2 Cup	1 Cup	1 1/2 Cup	2 Cup	WASH HANDS before beginning preparation & SANITIZE surfaces & equipment.
Oil, Vegetable	1.0 Cup	2 1/8 Cup	3 1/4 Cup	1 1/8 Qt	
Wine, Burgundy	3 Tbsp	1/3 Cup	1/2 Cup	3/4 Cup	
Sauce, Worcestershire	3 Tbsp	1/3 Cup	1/2 Cup	3/4 Cup	
Mustard, Powder	1 1/2 tsp	1 Tbsp	1 Tbsp 2 tsp	2 Tbsp	
Salt, Iodized	1 1/8 tsp	2 1/4 tsp	1 Tbsp	1 Tbsp 2 tsp	
Pepper, Black Ground	1/2 tsp	3/4 tsp	1 1/8 tsp	1 1/2 tsp	
Parsley, Dried	1 Tbsp	2 Tbsp	3 Tbsp 1 tsp	1/4 Cup	
Vinegar, Wine White	1/4 Cup	1/2 Cup	3/4 Cup	1 Cup	
Water, Tap	1/4 Cup	1/2 Cup	3/4 Cup	1 Cup	
Garlic, Powder	2 Tbsp	1/4 Cup	1/3 Cup	1/2 Cup	
Juice, Lemon RTS	1/2 Cup	1 Cup	1 1/2 Cup	2 Cup	

90 kcal

Marinade Beef (Beef Marinade)



	INGREDIENTS	SERVINGS 25	SERVINGS 50	SERVINGS 75	SERVINGS 100	PREPARATION STEP
2						Combine all Ingredients until well blended. CCP- Refrigerate at <40F/4C. Use within 3 days.
3						CCP Maintain <40F/4C; discard unused product.



COOK TIME	COOK METHOD	SERVING SIZE	ALLERGENS							
35 Min	Simmer	1/2 Cup	□Contains: Peppers Bell, Carrots, Onion, AllergenSoy, AllergenMilk, Rice, Celery							
			NUTRIENTS PER SERVI	NG						
CALORIES		CARBOHYDRATES	PROTEIN	TOTAL FAT	CALCIUM	SODIUM				
170 kcal		33 g	4 g	2.5 g	40 mg	25 mg				

	INGREDIENTS	SERVINGS 25	SERVINGS 50	SERVINGS 75	SERVINGS 100	INGREDIENT PREP	PREPARATION STEP
1							WASH HANDS before beginning preparation & SANITIZE surfaces & equipment.
	Margarine, Solids	1/4 Cup	1/2 Cup	3/4 Cup	1 Cup		In a large sauce pan, heat margarine until melted. Stir in rice blend and heat until beginning to toast.
2	Rice, Wild & Long Grain Blend	2 lb 2 Oz	4 lb 4 Oz	6 lb 6 Oz	8 lb 8 Oz		
	Onion, Yellow	4 Oz	7.5 Oz	11.5 Oz	15 Oz	Diced	Add onion, celery, and carrot. Saute over medium-low heat until onion is translucent. Stir frequently to avoid burning rice.
3	Celery, Fresh	4 Oz	7.5 Oz	11.5 Oz	15 Oz	Diced	
	Carrot, Fresh	4 Oz	7.5 Oz	11.5 Oz	15 Oz	Diced	
4	Water, Tap	1 1/2 Qt	2 3/4 Qt	1 Gal	1 Gal 2 Cup		Add enough water to cook rice according to package instructions. Simmer rice for 25-30 min or until rice is tender and liquid is absorbed. CCP Cook to *internal temp of 145F/62C held for 15 sec. Add more water if necessary to cook rice until tender.
5	Pepper, Red Fresh	4 Oz	7.5 Oz	11.5 Oz	15 Oz	Diced	Stir in peppers and parsley.



Rice Pilaf Wild f/Rice Blend (Wild Rice Pilaf)

	INGREDIENTS	SERVINGS 25	SERVINGS 50	SERVINGS 75	SERVINGS 100	INGREDIENT PREP	PREPARATION STEP
	Parsley, Fresh	1.0 Cup	1 3/4 Cup	2 2/3 Cup	3 1/2 Cup	Chopped	
6							CCP - Maintain >135F/57C for only 4 hrs.
7							CCP - Cool: Product must reach 135F to 70F within 2 hrs and 70F to 40F within 4 hrs.
8							CCP - Reheat: To internal temp of 165F held 15 sec within 1 hr - one time only.



COOK METHOD	OOK METHOD SERVING SIZE			ALLERGENS						
Steam	1/2 Cup		□Contains: Carrots, AllergenSoy, Broccoli, Cauliflower, AllergenMilk							
	NUTRIENTS PER SERVING									
CALORIES	CARBOHYDRATES		PROTEIN	TOTAL FAT	CALCIUM	SODIUM				
50 kcal	7 g		3 g	2 g	40 mg	55 mg				

	INGREDIENTS	SERVINGS 25	SERVINGS 50	SERVINGS 75	SERVINGS 100	PREPARATION STEP
	Vegetable Mix, Broc Normandy Frz	5 lb	10 lb	15 lb	20 lb	WASH HANDS before beginning preparation & SANITIZE surfaces & equipment.
1	Margarine, Solids	1/4 Cup	1/2 Cup	3/4 Cup	1 Cup	
	Paprika	1 tsp	2 tsp	1 Tbsp	1 Tbsp 1 tsp	
2						Steam or boil Vegetables until tender. Add Seasoning and mix well.
3						CCP Maintain: Product held at >135F/57C Temperature should be taken every 2 hours during holding. *Maintaining at the proper temperature will present no food safety issue; long hot holding times can affect food quality.
4						CCP Cool: Product must reach 135F/57C to 70F/21C within 2 hrs and 70F/21C to 40F/4C within 4 hrs.
5						CCP Reheat: To internal temperature of 165F/74C held for at least 15 seconds.



COOK METHOD	SERVING SIZE		ALLERGEN	IS					
Chill	1/2 Cup	Contains: Pineapple, Citrus, Bananas, Orange							
	NUTRIENTS PER SERVING								
CALORIES	CARBOHYDRATES	PROTEIN	TOTAL FAT	CALCIUM	SODIUM				
70 kcal	19 g	1 g	0 g	20 mg	5 mg				

	INGREDIENTS	SERVINGS 25	SERVINGS 50	SERVINGS 75	SERVINGS 100	INGREDIENT PREP	PREPARATION STEP		
	Orange, Mandarin JcPk	0.42 no. 10 can	0.83 no. 10 can	1.25 no. 10 can	1.67 no. 10 can		WASH HANDS before beginning preparation. SANITIZE surfaces & equipment.		
1	Pineapple, Chunks JcPk	1 1/4 Qt	2 1/2 Qt	3 3/4 Qt	1 Gal 2 Cup		Pour undrained Mandarian Oranges into undrained Pineapple. Mix gently. Fold in sliced Bananas. Portion with slotted spoon. Chill <40F.		
	Banana Whole Fresh	2 lb 1 Oz	4 lb 3 Oz	6 lb 4 Oz	8 lb 5 Oz	Sliced			
2							CCP Keep chilled at 40F.		



SERVING SIZE	ALLERGENS	
1 each	□Contains: Bananas	

		NUTRIENTS PER SERV	ING		
CALORIES	CARBOHYDRATES	PROTEIN	TOTAL FAT	CALCIUM	SODIUM
100 kcal	26 g	2 g	0 g	10 mg	5 mg

INGREDIENTS	SERVINGS 25	SERVINGS 50	SERVINGS 75	SERVINGS 100	PREPARATION STEP
1					WASH HANDS before beginning preparation & SANITIZE surfaces & equipment.
2					Portion according to serving size.
3					Discard unused product.

Banana Whole Fresh (Banana)	Page 67 of Dakota Be Legendary. Health & Human Services



SERVING SIZE	ALLERGENS				
8 fl. oz	Contains: AllergenMilk				
NUTRIENTS DER SERVING					

		NOTRIENTS PER SERV			
CALORIES	CARBOHYDRATES	PROTEIN	TOTAL FAT	TAL FAT CALCIUM	
100 kcal	13 g	9 g	2.5 g	350 mg	110 mg

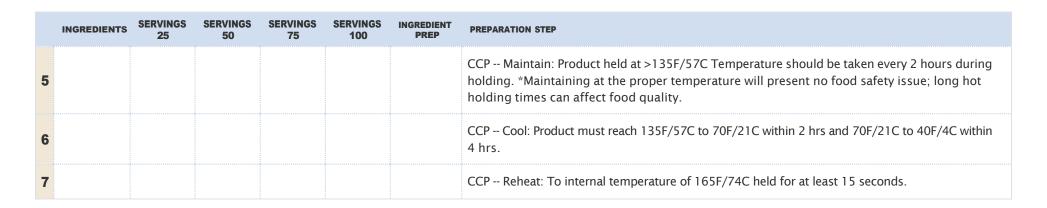
	INGREDIENTS	SERVINGS 25	SERVINGS 50	SERVINGS 75	SERVINGS 100	PREPARATION STEP
1						WASH HANDS before beginning preparation & SANITIZE surfaces & equipment.
2						Portion according to serving size.
3						CCP Maintain <40F/4C.
4						Discard unused product.



СООК ТЕМР	COOK METHOD	SERVING SIZE	ALLERGENS					
0.0 °F	Simmer	6 fl. oz	□Coi	□Contains: Celery, Pork & Products, Beans/Legumes, Onion				
			NUTRIENTS PER SERVI	NG				
CALORIES	CARBOI	HYDRATES	PROTEIN	TOTAL FAT	CALCIUM	SODIUM		
160 kcal	1	17 g	15 g	4 g	50 mg	850 mg		

	INGREDIENTS	SERVINGS 25	SERVINGS 50	SERVINGS 75	SERVINGS 100	INGREDIENT PREP	PREPARATION STEP
1							WASH HANDS before beginning preparation & SANITIZE surfaces & equipment.
2	Beans, Navy Cnd	0.63 no. 10 can	1.25 no. 10 can	1.88 no. 10 can	2.5 no. 10 can		Preprep: Dice Onions and Celery. Cube Ham in small pieces. Combine all ingredients and simmer 50-80 min to *internal temp >165F for
	Water, Tap	2 1/2 Qt	1 Gal 2 Cup	1 Gal 5 Cup	2 Gal 3 Cup		15 sec.
3	Ham, Buffet Flat Bnls	2 lb 8 Oz	5 lb	7 lb 8 Oz	10 lb	Cubed	Cube cooked Ham. Add to above.
	Onion, Yellow	1/4 Cup	1/2 Cup	3/4 Cup	1 Cup	Diced	Add remaining ingredients to above and simmer for 1-1 1/2 hrs or until Beans are tender.
4	Celery, Fresh	1/2 Cup	1 Cup	1 1/2 Cup	2 Cup	Chopped	שבמוזג מוכ נכוועכו.
	Pepper, Black Ground	1 1/2 tsp	1 Tbsp	1 Tbsp 2 tsp	2 Tbsp		

Soup Ham & Bean Hmd f/Cnd Beans (Ham & Bean Soup)



Page 70 of



Greens Collard f/Frz (Collard Greens)



COOK METHOD	SERVING SIZE		ALLERGENS					
Boil	1/2 Cup	□Contains: AllergenSoy, Celery, Garlic, Onion, Tomato, AllergenMilk, Carrots, Corn						
			NUTRIENTS PER SERV	NG				
CALORIES	CARBOH	YDRATES	PROTEIN	TOTAL FAT	CALCIUM	SODIUM		
50 kcal	7	g	3 g	3 g	225 mg	75 mg		

	INGREDIENTS	SERVINGS 25	SERVINGS 50	SERVINGS 75	SERVINGS 100	PREPARATION STEP
1	Water, Tap	3 1/4 Qt	1 Gal 4 Cup	2 Gal 3 Cup	3 Gal 2 Cup	WASH HANDS before beginning preparation & SANITIZE surfaces & equipment.
2	Greens, Collard Chopped Frz	5 lb 7 Oz	10 lb 13 Oz	16 lb 4 Oz	21 lb 11 Oz	Bring Water to a boil in a large pot.
	Sugar, Granulated Bulk	1 1/4 tsp	2 3/4 tsp	1 Tbsp 1 tsp	1 Tbsp 2 tsp	
	Pepper, Black Ground	1/4 tsp	1/2 tsp	3/4 tsp	3/4 tsp	
	Base, Vegetable Paste LS G-F	l tsp	2 tsp	1 Tbsp	1 Tbsp 1 tsp	
	Margarine, Solids	2.5 Oz	5.5 Oz	8 Oz	10.5 Oz	

Greens

reens Co	ollard f	/Frz (C	Collard	5) DCKOTO Be Legendary. Health & Human Services dictary solutions						
INGREDIENTS	SERVINGS 25	SERVINGS 50	SERVINGS 75	SERVINGS 100	PREPARATION STEP					
					Add Collard Greens, Sugar, Pepper, Base and Margarine. SImmer uncovered for 50-60 min or until Greens are very tender. Drain remaining liquid. CCP Maintain >140F for only 4 hrs.					
					CCP Maintain: Product held at >135F/57C Temperature should be taken every 2 hours during holding. *Maintaining at the proper temperature will present no food safety issue; long hot holding times can affect food quality.					
					CCP Cool: Product must reach 135F/57C to 70F/21C within 2 hrs and 70F/21C to 40F/4C within 4 hrs.					

CCP -- Reheat: To internal temperature of 165F/74C held for at least 15 seconds.

3

4

5

6



Crisp Pineapple Hmd (Pineapple Crisp)



COOK TEMP COOK METHOD SERVING SIZE ALLERGENS											
350.0 °F	Bake	1/2 Cup	□Contains: AllergenWheat, AllergenSoy, Lemon, AllergenMilk, Pineapple, Citrus, Cinnamon								
	NUTRIENTS PER SERVING										
CALORIE	CALORIES CARBOHYDRATES			PROTEIN	TOTAL FAT	CALCIUM	SODIUM				
240 kca	240 kcal 44 g		2 g		8 g	40 mg	65 mg				

	INGREDIENTS	SERVINGS 25	SERVINGS 50	SERVINGS 75	SERVINGS 100	PREPARATION STEP				
1						WASH HANDS before beginning preparation & SANITIZE surfaces & equipment.				
	Pineapple, Crushed JcPk	2 1/2 Qt	1 Gal 2 Cup	1 Gal 6 Cup	2 Gal 3 Cup	Mix Cinnamon, Sugar and Lemon Juice with Fruit. Arrange in greased baking pan(s). 8 lb per pan.				
2	Cinnamon, Ground	1.0 tsp	2.0 tsp	3.0 tsp	1 Tbsp 1 tsp					
	Sugar, Granulated Bulk	2/3 Cup	1 1/3 Cup	2.0 Cup	2 2/3 Cup					
	Juice, Lemon RTS	2 Tbsp	1/4 Cup	1/3 Cup	1/2 Cup					
3	Margarine, Solids	8 Oz	0 lb 16 Oz	1 lb 7 Oz	1 lb 15 Oz	Cut cold Margarine into Flour until small crumbs develop. Combine remaining ingredients and stir mixture until crumbly.				
	Flour, All Purpose	1 1/8 Cup	2 1/3 Cup	3 1/2 Cup	1 1/8 Qt					





Crisp Pineapple Hmd (Pineapple Crisp)

INGREDIENTS	SERVINGS 25	SERVINGS 50	SERVINGS 75	SERVINGS 100	PREPARATION STEP
Cereal, Oatmeal Quick	1 1/2 Cup	3 1/8 Cup	1 1/8 Qt	1 1/2 Qt	
Sugar, Brown Light	1 1/2 Cup	3 1/8 Cup	1 1/8 Qt	1 1/2 Qt	
					Spread evenly over Fruit. 2 lb 4 oz per pan.
					Cook Time: 45-50 min.
					CCP Maintain: Product held at >135F/57C Temperature should be taken every 2 hours during holding. *Maintaining at the proper temperature will present no food safety issue; long hot holding times can affect food quality.
					CCP Reheat: To internal temperature of 165F/74C held for at least 15 seconds.
					CCP Cool: Product must reach 135F/57C to 70F/21C within 2 hrs and 70F/21C to 40F/4C within 4 hrs.
					NOTES: Fruit Crisp may be served warm or cold. If served cold maintain <40F. If served hot, maintain >140F.

Cornbread f/Mix (Cornbread)



COOK TIME	COOK TEMP	COOK METHOD	SERVING SIZE	ALLERGENS								
16 Min	425.0 °F	425.0 °F Bake 1 (2x3) Contains: AllergenWheat, Corn, AllergenSoy, AllergenEggs										
	NUTRIENTS PER SERVING											
CALORIES	CALORIES CARBOHYDRATES			TEIN	TOTAL FAT	CALCIUM	SODIUM					
120 kcal	120 kcal 20 g			g	4 g	20 mg	240 mg					

	INGREDIENTS	SERVINGS 25	SERVINGS 50	SERVINGS 75	SERVINGS 100	INGREDIENT PREP	PREPARATION STEP		
1							WASH HANDS before beginning preparation & SANITIZE surfaces & equipment.		
	Egg, Liquid Frz	1/2 Cup	1.0 Cup	1 1/3 Cup	1 3/4 Cup	Thawed	Prepare product as per package instructions.		
2	Water, Tap	2 1/4 Cup	1 1/8 Qt	1 3/4 Qt	2 1/4 Qt				
	Baking Mix, Corn Muffin	1 lb 9 Oz	3 lb 2 Oz	4 lb 11 Oz	6 lb 4 Oz				
3							Mix just until smooth. Spread batter into well-greased baking sheet(s). Bake as directed or until golden brown, approximately 12-18 minutes. Cut into 2x3" squares.		
4							CCP Maintain: Product held at >135F/57C Temperature should be taken every 2 hours during holding. *Maintaining at the proper temperature will present no food safety issue; long hot holding times can affect food quality.		
5							Discard unused product.		

13 g

100 kcal



110 mg

350 mg

SERVING	SIZE	ALLERGENS								
8 fl. (oz	Contains: AllergenMilk								
NUTRIENTS PER SERVING										
CALORIES	CARBOHYDRATES	PROTEIN	TOTAL FAT	CALCIUM	SODIUM					

2.5 g

9 g

	INGREDIENTS	SERVINGS 25	SERVINGS 50	SERVINGS 75	SERVINGS 100	PREPARATION STEP
1						WASH HANDS before beginning preparation & SANITIZE surfaces & equipment.
2						Portion according to serving size.
3						CCP Maintain <40F/4C.
4						Discard unused product.

Meatloaf No Sauce (Meatloaf)



СООК ТІМЕ	COOK TEMP	COOK-END TEMP	COOK METHOD	SERVING SIZE		1	ALLERGENS	ERGENS				
90 Min	325.0 °F	160 °F	Bake	3 Oz	□Contains: Beef, Garlic, AllergenEggs, AllergenWheat, AllergenMilk, Or							
	NUTRIENTS PER SERVING											
CALO	CALORIES CARBOHYDRATES				EIN	TOTAL FAT	CALCIUM	SODIUM				
240 k	240 kcal 5 g			16 9	9	17 g	75 mg	160 mg				

	INGREDIENTS	SERVINGS 25	SERVINGS 50	SERVINGS 75	SERVINGS 100	INGREDIENT PREP	PREPARATION STEP
1							WASH HANDS before beginning preparation & SANITIZE surfaces & equipment.
	Onion, Yellow	1/4 Cup	1/2 Cup	3/4 Cup	1 Cup	Chopped Fine	
	Bread White	6 slice	12 slice	18 slice	24 slice	Day-Old Cubes	mix.
	Beef, Ground 80-85/20-15 Raw	6 lb	12 lb	18 lb	24 lb		
2	Egg, Liquid Frz	1 Cup	2 Cup	3 Cup	1 Qt		
2	Milk, 2% Bulk	2 Cup	1 Qt	1 1/2 Qt	2 Qt		
	Salt, Iodized	1/2 tsp	1 tsp	1 1/2 tsp	2 tsp		
	Pepper, Black Ground	l tsp	2 tsp	1 Tbsp	1 Tbsp 1 tsp		
	Garlic, Powder	1 tsp	2 tsp	1 Tbsp	1 Tbsp 1 tsp		

Page 78 of dietary NORTH Dakota Health & Human Services Be Legendary solutions

Meatloaf No Sauce (Meatloaf)

INGREDIENTS	SERVINGS 25	SERVINGS 50	SERVINGS 75	SERVINGS 100	INGREDIENT PREP	PREPARATION STEP
Paprika	1 tsp	2 tsp	1 Tbsp	1 Tbsp 1 tsp		
Parsley, Dried	1/2 tsp	1 tsp	1 1/2 tsp	2 tsp		
3						Press mixture into loaf pans, or form loaves on 18x26" baking sheet 22" long and 4" wide. Chill until ready to cook.
4						For Ground Meat (Beef, Pork, Veal, Lamb) and Meat Mixtures: Cook to internal temp of 160F/71C held for 3 minutes.
5						Drain fat. Let stand a few minutes before slicing. Portion into 3 oz pieces.
6						CCP Maintain: Product held at >135F/57C Temperature should be taken every 2 hours during holding. *Maintaining at the proper temperature will present no food safety issue; long hot holding times can affect food quality.
7						CCP Cool: Product must reach 135F/57C to 70F/21C within 2 hrs and 70F/21C to 40F/4C within 4 hrs.
8						CCP Reheat: To internal temperature of 165F/74C held for at least 15 seconds.
9						Note: 2 cups frozen egg product = 10 shell eggs.

Potato Mashed f/Inst Granules (Mashed Potatoes)



COOK METHOD	SERVING SIZE	ALLERGENS									
Make	1/2 Cup	[enMilk, AllergenSoy	k, AllergenSoy							
	NUTRIENTS PER SERVING										
CALORIES	CARBOHYDRATES	PROTEIN	TOTAL FAT	CALCIUM	SODIUM						
110 kcal	24 g	3 g	1.5 g	20 mg	125 mg						

	INGREDIENTS	SERVINGS 25	SERVINGS 50	SERVINGS 75	SERVINGS 100	INGREDIENT PREP	PREPARATION STEP
1	Water, Tap	1 3/4 Qt	3 1/2 Qt	1 Gal 2 Cup	1 Gal 5 Cup	Boiled	WASH HANDS before beginning preparation. SANITIZE surfaces & equipment. Heat Water to boil.
2	Potato, Mashed Granules Milk Free	1 lb 8 Oz	3 lb	4 lb 8 Oz	6 lb		Add Potato Flakes. Stir constantly using wire whip.
	Margarine, Solids	1.5 Oz	2.5 Oz	4 Oz	5 Oz		Add Seasonings.
3	Salt, Iodized	l tsp	2 tsp	1 Tbsp	1 Tbsp 1 tsp		
4							CCP Maintain >140F for only 4 hrs.
5							.CCP Cool: Product must reach 140F to 70F within 2 hrs and 70F to 40F within 4 hrs.
6							CCP Reheat: To internal temp of 165F held 15 sec within 1 hr - one time only.



COOK METHO	DD SERVI	NG SIZE	ALLERGENS				
Steam	1/2	Сир	Contains: Pork & Products				
	NUTRIENTS PER SERVING						
CALORIES	CARBOHYDRATES	PROTEIN	TOTAL FAT	CALCIUM	SODIUM		
50 kcal	8 g	4 g	1.5 g	30 mg	45 mg		

	INGREDIENTS	SERVINGS 25	SERVINGS 50	SERVINGS 75	SERVINGS 100	PREPARATION STEP
1						WASH HANDS before beginning preparation & SANITIZE surfaces & equipment.
	Brussels Sprouts, Frz	5 lb	10 lb	15 lb	20 lb	Dice bacon. Add to skillet and cook until bacon is browned.
2	Paprika	1 tsp	2 tsp	1 Tbsp	1 Tbsp 1 tsp	
	Bacon, Pork 18-26 ct	8 Oz	1 lb	1 lb 8 Oz	2 lb	
3						Steam or boil Brussels sprouts until tender; drain. Combine bacon and bacon fat, seasoning and vegetables, toss lightly to distribute.
4						CCP Maintain: Product held at >135F/57C Temperature should be taken every 2 hours during holding. *Maintaining at the proper temperature will present no food safety issue; long hot holding times can affect food quality.
5						CCP Cool: Product must reach 135F/57C to 70F/21C within 2 hrs and 70F/21C to 40F/4C within 4 hrs.
6						CCP Reheat: To internal temperature of 165F/74C held for at least 15 seconds.

Fruit Fresh Fall/Winter (Seasonal Fresh Fruit)



COOK METHOD	SERVING SIZE		ALLERGENS					
Mix & Chill	1 Cup	□Contains: A	Contains: Apples, Orange, AllergenSulphites, Bananas, Citrus					
	NUTRIENTS PER SERVING							
CALORIES	CARBOHYDRATES	B PROTEIN	TOTAL FAT	CALCIUM	SODIUM			
30 kcal	9 g	0 g	0 g	20 mg	0 mg			

	INGREDIENTS	SERVINGS 25	SERVINGS 50	SERVINGS 75	SERVINGS 100	INGREDIENT PREP	PREPARATION STEP		
1							WASH HANDS before beginning preparation & SANITIZE surfaces & equipment. WASH ALL PRODUCE under cool, running water. Drain well.		
	Banana Whole Fresh	5 each	10 each	15 each	20 each		Fruit may vary from foods listed. Ask Manager which Fruit to use. The fresh Fruit includes Banana, Apple & Orange. Pla prepared Fruit in serving dish.		
2	Orange Fresh Whole	5 whole	10 whole	15 whole	20 whole				
	Apple Whole Fresh	5 whole	10 whole	15 whole	20 whole	Sliced			
3							Chill <40F/4C.		



SERVING SIZE	ALLERGENS		
1 each	□Contains: Bananas		

	NUTRIENTS PER SERVING							
CALORIES	CARBOHYDRATES	PROTEIN	TOTAL FAT	CALCIUM	SODIUM			
100 kcal	26 g	2 g	0 g	10 mg	5 mg			

INGREDIENTS	SERVINGS 25	SERVINGS 50	SERVINGS 75	SERVINGS 100	PREPARATION STEP
1					WASH HANDS before beginning preparation & SANITIZE surfaces & equipment.
2					Portion according to serving size.
3					Discard unused product.

Banana Whole Fresh (Banana)	Page 83 of Dickoto Be Legendary. Health & Human Services Be Legendary.



COOK METHOD	SERVING SIZE	ALLERGENS					
Boil	2 fl. oz	□Contains: AllergenWheat, AllergenSoy, AllergenMilk					
	NUTRIENTS PER SERVING						

CALORIES	CARBOHYDRATES	PROTEIN	TOTAL FAT	CALCIUM SODIUM		
20 kcal	4 g	۱g	0.5 g	10 mg	300 mg	

	INGREDIENTS	SERVINGS 25	SERVINGS 50	SERVINGS 75	SERVINGS 100	PREPARATION STEP
1						WASH HANDS before beginning preparation & SANITIZE surfaces & equipment.
2	Gravy Mix, Brown Dry	5.5 Oz	11 Oz	1 lb 0 Oz	1 lb 6 Oz	Follow package directions for preparation. Heat until product reaches 165F/74C held for 15 sec.
2	Water, Tap	1 1/2 Qt	3 1/8 Qt	1 Gal 1 Cup	1 Gal 4 Cup	
3						CCP Maintain: Product held at >135F/57C Temperature should be taken every 2 hours during holding. *Maintaining at the proper temperature will present no food safety issue; long hot holding times can affect food quality.
4						CCP Cool: Product must reach 135F/57C to 70F/21C within 2 hrs and 70F/21C to 40F/4C within 4 hrs.
5						CCP Reheat: To internal temperature of 165F/74C held for at least 15 seconds.

13 g

100 kcal



110 mg

350 mg

SERVIN	NG SIZE	ALLERGENS				
8 fl	. oz	Contains: AllergenMilk				
NUTRIENTS PER SERVING						
CALORIES	CARBOHYDRATES	PROTEIN	TOTAL FAT	CALCIUM	SODIUM	

2.5 g

9 g

	INGREDIENTS	SERVINGS 25	SERVINGS 50	SERVINGS 75	SERVINGS 100	PREPARATION STEP
1						WASH HANDS before beginning preparation & SANITIZE surfaces & equipment.
2						Portion according to serving size.
3						CCP Maintain <40F/4C.
4						Discard unused product.

Lunch Alternate Meals- S/ S 2023 - Week 1

Dakota Be Legendary.	ietary
-------------------------	--------

MONDAY		TUESDAY		WEDNESDAY		THURSDAY		FRIDAY	
PROVIDER CH	OICE			PROVIDER C	HOICE	LUNCH			
Spinach/Chicken Salad	1 each	BBQ Beef	2 Oz	Grilled Bratwurst	1 each	BBQ Pork Ribs	3 Oz	Grilled Salmon Ckd	4 Oz
Seasonal Fresh Fruit	1 Cup	Glazed Sweet Potatoes	1/2 Cup	French Fries	4 Oz	Rosemary Potatoes	1/2 Cup	Seasoned Roasted Baby	
Whole Wheat Bread	2 slices	Seasoned Green Peas	1/2 Cup	Balsamic Brussels		Broccoli Slaw	1/2 Cup	Potatoes	1/2 Cup
1.5 oz FF Italian Dressing	1 each	Hot Spiced Apples	1/2 Cup	Sprouts	1/2 Cup	Fresh Cantaloupe	1 Cup	Artichoke Salad	1/2 Cup
Margarine Cup	1 each	WW Hamburger Bun	1 each	Seasonal Fresh Fruit	1 Cup	Whole Wheat Bread	2 slices	Banana	1 each
1% Milk	8 fl. oz	Margarine Cup	1 each	WW Hot Dog Bun	1 each	Margarine Cup	1 each	Whole Wheat Bread	2 slices
		1% Milk	8 fl. oz	Margarine Cup	1 each	1% Milk	8 fl. oz	Margarine Cup	1 each
				Mustard Pack	1 each			1% Milk	8 fl. oz
				1% Milk	8 fl. oz				

*Meals labeled as "Provider Choice" are intended to be served on a one time per month basis. Only one labeled meal may be used per month as they vary from the standard nutritional requirements. *Meals >/=1400mg Sodium are considered "Provider Choice"

Lunch Alternate Meals- S/ S 2023 - Week 2



MONDAY		TUESDAY		WEDNESDAY		THURSDAY		FRIDAY	
						LUNCH			
Broccoli Cheese Soup	6 fl. oz	Artichoke Salad	1/2 Cup	Liver & Onions	3 Oz	Chicken Salad Stuffed		Meatloaf	3 Oz
Coleslaw	1/2 Cup	Swedish Meatballs	3 each	Mashed Potatoes	1/2 Cup	Tomato	12 Oz	Mashed Potatoes	1/2 Cup
Cottage Cheese & Fruit	1 each	Brown Rice Pilaf	1 #8 sc.	Steamed Buttered Greens	1/2 Cup	Fresh Berries w/Whip		Sauteed Greens & Garlic	1/2 Cup
Banana Bran Muffin	1 each	Riviera Blend Vegetables	1/2 Cup	Banana	1 each	Topping Whole Grain Banana	1 Cup	Kiwi & Strawberries	1/2 Cup
LS Crackers	2 pkg	Scalloped Apples	1/2 Cup	Whole Wheat Bread	2 slices	Bread	1 each	Whole Wheat Bread	2 slices
Margarine Cup	1 each	Whole Wheat Bread	1 slices	Margarine Cup	1 each	Margarine Cup	1 each	Margarine Cup	1 each
Choice of Dressing	1 each	Margarine Cup	1 each	1% Milk	8 fl. oz	1% Milk	8 fl. oz	Brown Gravy	2 fl. oz
1% Milk	8 fl. oz	1% Milk	8 fl. oz					1% Milk	8 fl. oz

TABLE OF CONTENTS

Spinach Salad w/Chicken (Spinach/Chicken Salad)	5
Dressing Asian Style (Asian Style Dressing)	7
Juice Pineapple f/Frz Conc 6 flz (Pineapple Juice)	8
Fruit Fresh Spring/Summer (Seasonal Fresh Fruit)	9
Banana Whole Fresh (Banana)	10
Grapes Fresh (Fresh Grapes)	12
Strawberries f/Fresh (Fresh Strawberries)	13
Apple Slices f/Fresh (Chilled Apple Slices)	14
Dressing Italian Fat Free PC (FF Italian Dressing)	15
Milk 1% 8 flz PC (1% Milk)	16
Potato Sweet Glazed Orange f/Fresh (Glazed Sweet Potatoes)	17
Juice Orange f/BIB 6 flz (Orange Juice)	19
Peas Green w/Paprika f/Frz (Seasoned Green Peas)	20
Apple Slices Hot Cinnamon f/Frz (Hot Spiced Apples)	21
Milk 1% 8 flz PC (1% Milk)	22
Bratwurst Grilled (Grilled Bratwurst)	23
Potato Fries French f/Prepared (French Fries)	24

Brussels Sprouts Balsamic f/Frz (Balsamic Brussels Sprouts)	25
Fruit Fresh Spring/Summer (Seasonal Fresh Fruit)	27
Banana Whole Fresh (Banana)	28
Grapes Fresh (Fresh Grapes)	30
Strawberries f/Fresh (Fresh Strawberries)	31
Apple Slices f/Fresh (Chilled Apple Slices)	32
Bun Hot Dog Whole Wheat (WW Hot Dog Bun)	33
Milk 1% 8 flz PC (1% Milk)	34
BBO Pork Ribs (BBO Pork Ribs)	35
Potato Wedges Rosemary f/Fresh (Rosemary Potatoes)	36
Broccoli Slaw f/Broc Slaw Mix (Broccoli Slaw)	38
Melon Cantaloupe Cubes f/Fresh (Fresh Cantaloupe)	40
Milk 1% 8 flz PC (1% Milk)	41
Potato Baby Roasted Seasoned RTC (Seasoned Roasted Baby Potatoes)	42
Artichoke Salad w/Vinaigrette (Artichoke Salad)	44
Sauce Vinaigrette (Vinaigrette)	45
Banana Whole Fresh (Banana)	47
Milk 1% 8 flz PC (1% Milk)	49
Soup Broccoli Cheese Hmd (Broccoli Cheese Soup)	50

Coleslaw f/Shredded Mix & Dressing (Coleslaw)	52
Cottage Cheese w/Fruit (Cottage Cheese & Fruit)	53
Muffin Banana Bran f/Bran Mix (Banana Bran Muffin)	54
Banana Whole Fresh (Banana)	55
Dressing Italian LoCal PC (LoCal Italian Dressing)	57
Milk 1% 8 flz PC (1% Milk)	58
Artichoke Salad w/Vinaigrette (Artichoke Salad)	59
Sauce Vinaigrette (Vinaigrette)	60
Meatballs Swedish w/Sauce (Swedish Meatballs)	62
Rice Brown Pilaf (Brown Rice Pilaf)	64
Vegetable Mix Riviera f/Frz (Riviera Blend Vegetables)	66
Apple Scalloped Hmd f/Frz (Scalloped Apples)	67
Milk 1% 8 flz PC (1% Milk)	69
Liver & Onions (Liver & Onions)	70
Potato Mashed f/Inst Granules (Mashed Potatoes)	72
Greens Mixed/Veg Base f/Frz (Steamed Buttered Greens)	73
Banana Whole Fresh (Banana)	74
Milk 1% 8 flz PC (1% Milk)	76
Berries Mixed Fresh w/Whip Topping (Fresh Berries w/Whip Topping)	77

Chicken Salad Stuffed Tomato (Chicken Salad Stuffed Tomato)	78
Chicken Salad w/Egg & Celery (Chicken Salad)	79
Bread Banana Whole Grain PC (Whole Grain Banana Bread)	
Milk 1% 8 flz PC (1% Milk)	
Meatloaf No Sauce (Meatloaf)	
Potato Mashed f/Inst Granules (Mashed Potatoes)	
Spinach & Kale Saute f/Fresh (Sauteed Greens & Garlic)	
Kiwi & Strawberries f/Fresh (Kiwi & Strawberries)	
Gravy Brown f/Mix (Brown Gravy)	88
Milk 1% 8 flz PC (1% Milk)	

Spinach Salad w/Chicken (Spinach/Chicken Salad)



COOK	COOK	COOK	SERVING	ALLERGENS
TIME	TEMP	METHOD	SIZE	
15 Min	375.0 °F	Bake	1 each	□Contains: Chicken, AllergenWheat, Pineapple, AllergenSoy, Peppers Bell, Onion, Orange, Mushroom, AllergenSesame, Spinach, Citrus

NUTRIENTS PER SERVING						
CALORIES	CARBOHYDRATES	PROTEIN	PROTEIN TOTAL FAT		SODIUM	
500 kcal	28 g	25 g	34 g	100 mg	910 mg	

	INGREDIENTS	SERVINGS 25	SERVINGS 50	SERVINGS 75	SERVINGS 100	INGREDIENT PREP	PREPARATION STEP
	Sauce, Soy Bulk LS	1 1/3 Cup	2 2/3 Cup	1.0 Qt	1 1/4 Qt		WASH HANDS before beginning preparation. SANITIZE surfaces & equipment. Combine Soy Sauce and Pineapple Juice. Pour over Chicken Breasts. Refrigerate <40F
1	Juice Pineapple f/Frz Conc 6 flz	3 2/3 Cup	1 3/4 Qt	2 3/4 Qt	3 1/2 Qt		overnight. Drain and discard excess Marinade. CCP-Maintain <40F.
	Chicken, Breast Bnls Sknls	6 lb 8 Oz	13 lb	19 lb 8 Oz	26 lb		
2	Dressing Asian Style	1 1/4 Qt	2 3/4 Qt	1 Gal	1 Gal 2 Cup		Bake Chicken at 375F for 15 min until *internal temp >165F held for 15 sec. Cool to <40F and cut into 1inch pieces. CCP-Maintain <40F. Prepare Asian Style Dressing per separate recipe.
	Spinach, Fresh	2 lb 11 Oz	5 lb 6 Oz	8 lb 1 Oz	10 lb 12 Oz	Chopped	Wash and trim Vegetables. Chop Spinach. Slice Peppers, Mushrooms and Onions. Peel and slice Oranges.
2	Pepper, Red Fresh	1 lb 2 Oz	2 lb 4 Oz	3 lb 6 Oz	4 lb 7 Oz	Sliced	
3	Mushrooms, Fresh	6.5 Oz	13 Oz	1 lb 3 Oz	1 lb 10 Oz	Sliced	
	Onion, Red/Burmuda	4 Oz	8.5 Oz	12.5 Oz	1 lb 1 Oz	Sliced	

Spinach Salad w/Chicken (Spinach/Chicken Salad)



INGREDIENTS	SERVINGS 25	SERVINGS 50	SERVINGS 75	SERVINGS 100	INGREDIENT PREP	PREPARATION STEP
Orange Fresh Whole	4 lb 15 Oz	9 lb 13 Oz	14 lb 12 Oz	19 lb 10 Oz		
Lettuce, Green Leaf	10.5 Oz	1 lb 5 Oz	2 lb 0 Oz	2 lb 11 Oz		
						To Assemble: Top 1 Lettuce Leaf with 2z Spinach, 3z Chicken, 2 Orange slices, 3/4z Red Peppers, 1/3z Mushrooms and 3 Onion slices.
	•	•	•		•	CCP - Maintain <40F.



SERVING SIZE	ALLERGENS										
2 Tbsp		□Contains: AllergenWheat, AllergenSoy, AllergenSesame									
NUTRIENTS PER SERVING											
CALORIES	CARBOHYDRATES	PROTEIN	TOTAL FAT	CALCIUM	SODIUM						
190 kcal	7 g	1 g	18 g	0 mg	200 mg						

	INGREDIENTS	SERVINGS 25	SERVINGS 50	SERVINGS 75	SERVINGS 100	PREPARATION STEP
1						WASH HANDS before beginning preparation & SANITIZE surfaces & equipment.
	Oil, Olive	2 1/8 Cup	1.0 Qt	1 1/2 Qt	2 1/8 Qt	Combine all Ingredients. Mix thoroughly.
	Sauce, Soy Bulk LS	1/2 Cup	1.0 Cup	1 1/2 Cup	2 1/8 Cup	
2	Honey, Bulk	1/2 Cup	1.0 Cup	1 1/2 Cup	2 1/8 Cup	
	Ginger, Ground	1 Tbsp 1 tsp	2 Tbsp 2 tsp	1/4 Cup	1/3 Cup	
	Oil, Sesame	2 1/8 tsp	1 Tbsp 1 tsp	2 Tbsp	2 Tbsp 2 tsp	
3						CCP Maintain <40F/4C; discard unused product.



соок ме	THOD	SERVING SIZE		ALLERGENS						
Mal	(e	6 fl. oz	Contains: Pineapple							
	NUTRIENTS PER SERVING									
CALORIES	CARBOHYDRATES	PROTEIN	TOTAL FAT	CALCIUM	SODIUM					
80 kcal	20 g	lg	0 g	30 mg	10 mg					

	INGREDIENTS	SERVINGS 25	SERVINGS 50	SERVINGS 75	SERVINGS 100	PREPARATION STEP
1						WASH HANDS before beginning preparation & SANITIZE surfaces & equipment.
2	Juice, Pineapple Conc Frz	30.63 fl. oz	61.25 fl. oz	91.88 fl. oz	122.5 fl. oz	Dilute in cool water; stirring well. Refrigerate <40F/4C.
2	Water, Tap	3 3/4 Qt	1 Gal 5 Cup	2 Gal 5 Cup	3 Gal 5 Cup	
3						CCP Keep chilled at 40F/4C.



COOK TEMP	COOK METHOD	SERVING SIZE	ALLERGENS								
0.0 °F	Chill	1 Cup	Contains: Orange, AllergenSulphites, Strawberry, Bananas, Citrus, Apples								
	NUTRIENTS PER SERVING										
CALORIES		CARBOHYDRATES	PROTEIN	TOTAL FAT	CALCIUM	SODIUM					
80 kcal	80 kcal 22 g		2 g	0 g	30 mg	5 mg					

	INGREDIENTS	SERVINGS 25	SERVINGS 50	SERVINGS 75	SERVINGS 100	PREPARATION STEP		
	Banana Whole Fresh	5 each	10 each	15 each	20 each	WASH HANDS before beginning preparation. SANITIZE surfaces & equipment.		
	Orange Fresh Whole	5 whole	10 whole	15 whole	20 whole	Fruit may vary from foods listed. Ask Manager which Fruit to use. These Fresh fruits include Bananas, Apple Slices, Oranges, Strawberries, & Grapes.		
1	Grapes Fresh	1 1/4 Qt	2 1/2 Qt	3 3/4 Qt	1 Gal 2 Cup			
	Strawberries f/Fresh	1 1/4 Qt	2 1/2 Qt	3 3/4 Qt	1 Gal 2 Cup			
	Apple Slices f/Fresh	1 1/4 Qt	2 1/2 Qt	3 3/4 Qt	1 Gal 2 Cup			
						Wash & prepare as appropriate for the Fruit.		
2						Place prepared Fruit in serving dish. Chill <40F.		

Banana Whole Fresh (Banana)



SERVING SIZE	ALLERGENS			
1 each	□Contains: Bananas			

	NUTRIENTS PER SERVING									
CALORIES	CALORIES CARBOHYDRATES PROTEIN TOTAL FAT CALCIUM SODIUM									
100 kcal	26 g	2 g	0 g	10 mg	5 mg					

	INGREDIENTS	SERVINGS 25	SERVINGS 50	SERVINGS 75	SERVINGS 100	PREPARATION STEP
1						WASH HANDS before beginning preparation & SANITIZE surfaces & equipment.
2						Portion according to serving size.
3						Discard unused product.





SERVING SIZE	ALLERGENS							
1/2 Cup	Contains: AllergenSulphites							

	NUTRIENTS PER SERVING										
CALORIES	CARBOHYDRATES	PROTEIN	TOTAL FAT	CALCIUM	SODIUM						
80 kcal	21 g	1 g	0 g	20 mg	5 mg						

	INGREDIENTS	SERVINGS 25	SERVINGS 50	SERVINGS 75	SERVINGS 100	PREPARATION STEP
1						WASH HANDS before beginning preparation & SANITIZE surfaces & equipment.
2	Grapes, Green Seedless	6 lb 4 Oz	12 lb 8 Oz	18 lb 12 Oz	25 lb	Remove stems, portion into 4 oz servings
3						CCP Maintain <40F/4C; discard unused product.



COOK MET	НОД	SERVING SIZE	ALLERGENS			
Chill		1/2 Cup	□Contains: Strawberry			
		NUTRIENTS PER SERV	/ING			
CALORIES	CARBOHYDRATES	PROTEIN	TOTAL FAT	CALCIUM	SODIUM	
35 kcal	9 g	1 g	0 g	20 mg	5 mg	

	INGREDIENTS	SERVINGS 25	SERVINGS 50	SERVINGS 75	SERVINGS 100	PREPARATION STEP
1	Strawberries, Fresh	6 lb 4 Oz	12 lb 8 Oz	18 lb 12 Oz	25 lb	WASH HANDS before beginning preparation & SANITIZE surfaces & equipment.
2						WASH ALL PRODUCE under cool, running water. Drain well.
3						Remove stems and cut into quarters.
4						CCP Maintain <40F/4C; discard unused product.



COOK METHOD		SERVING SIZE	ALLERGENS				
Chill		1/2 Cup		□Contains: Apples			
		NUTRIENTS PER SERV	/ING				
CALORIES	CARBOHYDRATE	S PROTEIN	TOTAL FAT	CALCIUM	SODIUM		
40 kcal	11 g	0 g	0 g	0 mg	5 mg		

	INGREDIENTS	SERVINGS 25	SERVINGS 50	SERVINGS 75	SERVINGS 100	INGREDIENT PREP	PREPARATION STEP
1	Apple, Red Delicious	12.5 each	25 each	37.5 each	50 each	Sliced	WASH HANDS before beginning preparation & SANITIZE surfaces & equipment.
2							WASH ALL PRODUCE under cool, running water. Drain well.
3							Core and cut into 1/2 " slices and serve.
4							CCP Maintain <40F/4C; discard unused product.



SERVING	SIZE	ALLERGENS							
1 eac	h	□Contains: AllergenSulphites							
		NUTRIENTS PER SERV	/ING						
CALORIES CARBOHYDRA		S PROTEIN	TOTAL FAT	CALCIUM	SODIUM				
20 kcal 4 g		0 g	0 g	20 mg	490 mg				

	INGREDIENTS	SERVINGS 25	SERVINGS 50	SERVINGS 75	SERVINGS 100	PREPARATION STEP
1						WASH HANDS before beginning preparation & SANITIZE surfaces & equipment.
2						Portion according to serving size.
3						Discard unused product.



SER	VING SIZE	ALLERGENS						
8	fl. oz	Contains: AllergenMilk						
		NUTRIENTS PER SERVIN	G					
	CARROUVDRATES	PROTEIN	TOTAL EAT	CALCIUM	SODIUM			

CALORIES	CARBOHYDRATES	PROTEIN	TOTAL FAT	CALCIUM	SODIUM	
100 kcal	13 g	9 g	2.5 g	350 mg	110 mg	

INGREDIENTS	SERVINGS 25	SERVINGS 50	SERVINGS 75	SERVINGS 100	PREPARATION STEP
1					WASH HANDS before beginning preparation & SANITIZE surfaces & equipment.
2					Portion according to serving size.
3					CCP Maintain <40F/4C.
4					Discard unused product.

Potato Sweet Glazed Orange f/Fresh (Glazed Sweet Potatoes)



СООК ТЕМР СООК МЕТНО		SERVING UTENSIL	SERVING SIZE	SERVING SIZE ALLERGENS					
400.0 °F Bake		#8 scoop	1/2 Cup	□Cont	□Contains: Potatoes, Sweet, Orange, AllergenSoy, AllergenMilk, Citrus				
				UTRIENTS PER SERV	ING				
CALORIE	S	CARBOHYDRATES		PROTEIN	TOTAL FAT	CALCIUM	SODIUM		
180 kcal		36 g	36 g		3.5 g	50 mg	85 mg		

	INGREDIENTS	SERVINGS 25	SERVINGS 50	SERVINGS 75	SERVINGS 100	PREPARATION STEP
1	Potato, Sweet Fresh	5 lb	10 lb	15 lb	20 lb	WASH HANDS before beginning preparation & SANITIZE surfaces & equipment. Pre-prep: Zest Oranges. Select small even-sized Sweet Potatoes or Yams. Scrub then arrange on baking sheet. Steam or boil until tender. When cool enough to handle, peel and cut in half lengthwise. Arrange in shallow pan. *Maintain <40F/4C. until ready to complete.
	Sugar, Brown Light	1 3/4 Cup	3 1/2 Cup	1 1/4 Qt	1 3/4 Qt	Mix Sugar, Margarine, Orange Zest and Juice. Heat to boiling point to make a syrup.
	Margarine, Solids	4 Oz	8 Oz	12 Oz	1 lb	
	Orange Fresh Whole	1 whole	2 whole	3 whole	4 whole	
	Juice Orange f/BIB 6 flz	1 Cup	2 Cup	3 Cup	1 Qt	
3						Pour Syrup over Potatoes and Bake to *internal temp 145F/62C for 15 sec.

Potato Sweet Glazed Orange f/Fresh (Glazed Sweet Potatoes)



	INGREDIENTS	SERVINGS 25	SERVINGS 50	SERVINGS 75	SERVINGS 100	PREPARATION STEP
4						CCP Maintain >140F/60C. Temperature should be taken every 2 hours during holding. *Maintaining at the proper temperature will present no food safety issue; long hot holding times can affect food quality. Refer to local or regional public health regulations for specific times. CCP Cool: Product must reach 140F/60C to 70F/21C within 2 hrs and 70F/21C to 40F/4C within 4 hrs. CCP Reheat: To internal temp of 165F/74C held 15 sec within 2 hrs - one time only.
5						Cook Time: 20-30Minutes



COOK METHOD	SERVI	NG SIZE	ALLERGENS			
Make	6 f	l. oz	□Contains: Orange, Citrus			
		NUTRIENTS PER SERV	/ING			
CALORIES	CARBOHYDRATES	PROTEIN	TOTAL FAT	CALCIUM	SODIUM	
60 kcal	14 g	1 g	0 g	20 mg	10 mg	

	INGREDIENTS	SERVINGS 25	SERVINGS 50	SERVINGS 75	SERVINGS 100	PREPARATION STEP
1						WASH HANDS before beginning preparation & SANITIZE surfaces & equipment.
2	Water, Tap	3 3/4 Qt	1 Gal 5 Cup	2 Gal 5 Cup	3 Gal 5 Cup	Prepare product as per package instructions.
_	Juice, Orange Conc BIB 4:1	3 3/4 Cup	2.0 Qt	2 3/4 Qt	3 3/4 Qt	
3						+CCP - Serve Chilled <40F/4C.

Peas Green w/Paprika f/Frz (Seasoned Green Peas)



COOK TIME	COOK METHOD	SERVING SIZE	ALLERGENS				
6 Min	6 Min Steam		□Contains: AllergenSoy, Peas, AllergenMilk				
		NUTRIE	ITS PER SERVING				
CALORIES	CARBOHYDRATE	S PROT	TOTAL FAT	CALCIUM	SODIUM		
90 kcal	13 g	5	g 2 g	30 mg	115 mg		

	INGREDIENTS	SERVINGS 25	SERVINGS 50	SERVINGS 75	SERVINGS 100	PREPARATION STEP
1						WASH HANDS before beginning preparation & SANITIZE surfaces & equipment.
	Peas, Green Frz	5 lb	10 lb	15 lb	20 lb	Steam or boil peas until tender. Add seasonings and mix well.
2	Margarine, Solids	1/4 Cup	1/2 Cup	3/4 Cup	1 Cup	
	Paprika	1 tsp	2 tsp	1 Tbsp	1 Tbsp 1 tsp	
3						CCP Maintain: Product held at >135F/57C Temperature should be taken every 2 hours during holding. *Maintaining at the proper temperature will present no food safety issue; long hot holding times can affect food quality.
4						CCP Cool: Product must reach 135F/57C to 70F/21C within 2 hrs and 70F/21C to 40F/4C within 4 hrs.
5						CCP Reheat: To internal temperature of 165F/74C held for at least 15 seconds.

Apple Slices Hot Cinnamon f/Frz (Hot Spiced Apples)



COOK TIME	COOK TEMP	COOK TEMP COOK METHOD		SERVING SIZE ALLERGENS						
25 Min	0.0 °F	Simmer	1/2 Cup	Contains: AllergenMilk, Cinnamon, Apples, AllergenSoy						
			NUTRIEN	TS PER SERVING						
CALORIES	CALORIES CAI		PROT	EIN TOTAL FAT		CALCIUM	SODIUM			
100 kcal		18 g	0 g	4 g		10 mg	80 mg			

	INGREDIENTS	SERVINGS 25	SERVINGS 50	SERVINGS 75	SERVINGS 100	PREPARATION STEP					
1						WASH HANDS before beginning preparation & SANITIZE surfaces & equipment.					
	Cinnamon, Ground	1 tsp	2 tsp	1 Tbsp	1 Tbsp 1 tsp	Combine undrained fruit and seasonings. Heat apples to cook off 1/2 liquid and reach minimum internal temp >135F/57C for 15 sec.					
	Salt, Iodized	1/2 tsp	l tsp	1 1/2 tsp	2 tsp						
2	Apple Slices, Frz	5 lb	10 lb	15 lb	20 lb						
	Margarine, Solids	4 Oz	8 Oz	12 Oz	1 lb						
	Sugar, Granulated Bulk	3/4 Cup	1 2/3 Cup	2 1/2 Cup	3 1/3 Cup						
3						CCP Maintain: Product held at >135F/57C Temperature should be taken every 2 hours during holding. *Maintaining at the proper temperature will present no food safety issue; long hot holding times can affect food quality.					



SER	VING SIZE	ALLERGENS							
8	fl. oz	□Contains: AllergenMilk							
		NUTRIENTS PER SERVIN	G						
	CARROUVDRATES	PROTEIN	TOTAL EAT	CALCIUM	SODIUM				

CALORIES	CARBOHYDRATES	PROTEIN	TOTAL FAT	CALCIUM SODIUM		
100 kcal	13 g	9 g	2.5 g	350 mg	110 mg	

INGREDIENTS	SERVINGS 25	SERVINGS 50	SERVINGS 75	SERVINGS 100	PREPARATION STEP
1					WASH HANDS before beginning preparation & SANITIZE surfaces & equipment.
2					Portion according to serving size.
3					CCP Maintain <40F/4C.
4					Discard unused product.



SERVING UTE	NSIL SERVI	NG SIZE	ALLERGENS				
Tongs	1 e	each	Contains: Pork & Products				
		NUTRIENTS PER SERV	ING				
CALORIES	CARBOHYDRATES	PROTEIN	TOTAL FAT	CALCIUM	SODIUM		
380 kcal	4 g	16 g	33 g	40 mg	960 mg		

	INGREDIENTS	SERVINGS 25	SERVINGS 50	SERVINGS 75	SERVINGS 100	PREPARATION STEP	
1	Sausage, Bratwurst	25 each	50 each	75 each	100 each	WASH HANDS before beginning preparation. SANITIZE surfaces & equipment. Grill according to package instructions.	
2						CCP Maintain >140F/60C for only 4 hrs. CCP Cool: Product must reach 140F/60C to 70F/21C within 2 hrs and 70F/21C to 40F/4C within 4 hrs. CCP Reheat: To internal temp of 165F/74C held 15 sec within 2 hrs - one time only.	

Potato Fries French f/Prepared (French Fries)



COOK TIME	СООК ТЕМР	COOK METHOD	SERVING SIZE	ALLERGENS			
20 Min	400.0 °F	Bake	4 Oz	□Contains: Potatoes			
	NUTRIENTS PER SERVING						
CALORIES	CARBOHYDRATES	PROTEIN	TOTAL FAT	CALCIUM	SODIUM		
250 kcal	39 g	4 g	9 g	20 mg	55 mg		

	INGREDIENTS	SERVINGS 25	SERVINGS 50	SERVINGS 75	SERVINGS 100	PREPARATION STEP
1	Potato, Fries Krinkle Cut RTC	6 lb 4 Oz	12 lb 8 Oz	18 lb 12 Oz	25 lb	WASH HANDS before beginning preparation. SANITIZE surfaces & equipment.
	Polato, mes kninkle cut krc	0 10 4 02 1 2 10 8 02 1 8 01 2 02		Spread fries in single layer on sheet pan(s). Bake until golden brown.		
2						CCP Maintain >135F/57C for 4 hrs only.
3						Discard unused product.

Brussels Sprouts Balsamic f/Frz (Balsamic Brussels Sprouts)



COOK TIME	COOK TEMP	COOK METHOD	SERVING SIZE		ALLERGENS		
20 Min	425.0 °F Roast		1/2 Cup		□Contains: AllergenSt	ns: AllergenSulphites	
		NUTRI	ENTS PER SERVING				
CALORIES	CARBOHYD	RATES PRO	OTEIN T	OTAL FAT	CALCIUM	SODIUM	
100 kcal	11 g		5 g	6 g	40 mg	160 mg	

	INGREDIENTS	SERVINGS 25	SERVINGS 50	SERVINGS 75	SERVINGS 100	INGREDIENT PREP	PREPARATION STEP
1							WASH HANDS before beginning preparation & SANITIZE surfaces & equipment.
2	Brussels Sprouts, Frz	6 lb 4 Oz	12 lb 8 Oz	18 lb 12 Oz	25 lb	Halved	Spread frozen brussels sprouts on a large baking sheet in an even layer. Bake for 10 minutes.
	Oil, Olive	1/2 Cup	1 Cup	1 1/2 Cup	2 Cup		Remove sprouts from oven. Carefully toss with oil, salt, and pepper. Return to oven and bake until sprouts are tender, 10-15 minutes.
3	Salt, Iodized	1 1/2 tsp	1 Tbsp	1 Tbsp 2 tsp	2 Tbsp	bake until sprouts are tender, 10-13 minutes.	
	Pepper, Black Ground	2 tsp	1 Tbsp 1 tsp	2 Tbsp	2 Tbsp 2 tsp		
	Vinegar, Balsamic	1/4 Cup	1/2 Cup	3/4 Cup	1 Cup		In a small bowl whisk together vinegar, brown sugar, and second portion of oil.
4	Sugar, Brown Light	1 Tbsp 1 tsp	2 Tbsp 2 tsp	1/4 Cup	1/3 Cup		
	Oil, Olive	1 Tbsp 1 tsp	2 Tbsp 2 tsp	1/4 Cup	1/3 Cup		

Brussels Sprouts Balsamic f/Frz (Balsamic Brussels Sprouts)



	INGREDIENTS	SERVINGS 25	SERVINGS 50	SERVINGS 75	SERVINGS 100	INGREDIENT PREP	PREPARATION STEP
5							Remove brussels sprouts from oven, and toss to coat in vinegar mixture while still warm. Serve immediately.
6							CCP Maintain: Product held at >135F/57C Temperature should be taken every 2 hours during holding. *Maintaining at the proper temperature will present no food safety issue; long hot holding times can affect food quality.
7							Discard unused product.



COOK TEMP	COOK METHOD	SERVING SIZE	ALLERGENS							
0.0 °F	Chill	1 Cup	□Contains: Orange, AllergenSulphites, Strawberry, Bananas, Citrus, Ap			Apples				
	NUTRIENTS PER SERVING									
CALORIES	CALORIES CARBOHYDRATES		PROTEIN	TOTAL FAT	CALCIUM	SODIUM				
80 kcal		22 g	2 g	0 g	30 mg	5 mg				

	INGREDIENTS	SERVINGS 25	SERVINGS 50	SERVINGS 75	SERVINGS 100	PREPARATION STEP
	Banana Whole Fresh	5 each	10 each	15 each	20 each	WASH HANDS before beginning preparation. SANITIZE surfaces & equipment.
	Orange Fresh Whole	5 whole	10 whole	15 whole		Fruit may vary from foods listed. Ask Manager which Fruit to use. These Fresh fruits include Bananas, Apple Slices, Oranges, Strawberries, & Grapes.
1	Grapes Fresh	1 1/4 Qt	2 1/2 Qt	3 3/4 Qt	1 Gal 2 Cup	
	Strawberries f/Fresh	1 1/4 Qt	2 1/2 Qt	3 3/4 Qt	1 Gal 2 Cup	
	Apple Slices f/Fresh	1 1/4 Qt	2 1/2 Qt	3 3/4 Qt	1 Gal 2 Cup	
						Wash & prepare as appropriate for the Fruit.
2						Place prepared Fruit in serving dish. Chill <40F.

Banana Whole Fresh (Banana)



SERVING SIZE	ALLERGENS		
1 each	□Contains: Bananas		

		NUTRIENTS PER SERV	ING		
CALORIES	CARBOHYDRATES	PROTEIN	TOTAL FAT	CALCIUM	SODIUM
100 kcal	26 g	2 g	0 g	10 mg	5 mg

	INGREDIENTS	SERVINGS 25	SERVINGS 50	SERVINGS 75	SERVINGS 100	PREPARATION STEP
1						WASH HANDS before beginning preparation & SANITIZE surfaces & equipment.
2						Portion according to serving size.
3						Discard unused product.

Banana Whole Fresh (Banana)	Dakota Be Legendary. Health & Human Services dietary Solutions



SERVING SIZE	ALLERGENS					
1/2 Cup	Contains: AllergenSulphites					
NUTRIENTS PER SERVING						

CALORIES	CARBOHYDRATES	PROTEIN	TOTAL FAT	CALCIUM	SODIUM
80 kcal	21 g	1 g	0 g	20 mg	5 mg

	INGREDIENTS	SERVINGS 25	SERVINGS 50	SERVINGS 75	SERVINGS 100	PREPARATION STEP
1						WASH HANDS before beginning preparation & SANITIZE surfaces & equipment.
2	Grapes, Green Seedless	6 lb 4 Oz	12 lb 8 Oz	18 lb 12 Oz	25 lb	Remove stems, portion into 4 oz servings
3						CCP Maintain <40F/4C; discard unused product.



COOK MET	НОД	SERVING SIZE	ALLERGENS						
Chill		1/2 Cup	□Contains: Strawberry						
	NUTRIENTS PER SERVING								
CALORIES	CARBOHYDRATES	PROTEIN	TOTAL FAT	CALCIUM	SODIUM				
35 kcal	9 g	1 g	0 g	20 mg	5 mg				

	INGREDIENTS	SERVINGS 25	SERVINGS 50	SERVINGS 75	SERVINGS 100	PREPARATION STEP
1	Strawberries, Fresh	6 lb 4 Oz	12 lb 8 Oz	18 lb 12 Oz	25 lb	WASH HANDS before beginning preparation & SANITIZE surfaces & equipment.
2						WASH ALL PRODUCE under cool, running water. Drain well.
3						Remove stems and cut into quarters.
4						CCP Maintain <40F/4C; discard unused product.



COOK METHOD SERVING SIZE ALLERGENS Chill 1/2 Cup **Contains: Apples** NUTRIENTS PER SERVING CARBOHYDRATES CALORIES PROTEIN TOTAL FAT CALCIUM SODIUM 40 kcal 11 g 0 g 0 g 0 mg 5 mg

	INGREDIENTS	SERVINGS 25	SERVINGS 50	SERVINGS 75	SERVINGS 100	INGREDIENT PREP	PREPARATION STEP
1	Apple, Red Delicious	12.5 each	25 each	37.5 each	50 each	Sliced	WASH HANDS before beginning preparation & SANITIZE surfaces & equipment.
2							WASH ALL PRODUCE under cool, running water. Drain well.
3							Core and cut into 1/2 " slices and serve.
4							CCP Maintain <40F/4C; discard unused product.

Bun Hot Dog Whole Wheat (WW Hot Dog Bun)



COOK METHOD	SERVING UTENSIL	SERVING SIZE	ALLERGENS			
Bake	Gloved	1 each	Contains: AllergenWheat, AllergenSoy, Bran			
		NUTRIENTS	PER SERVING			
CALORIES	CARBOHYDRATES	PROTEIN	TOTAL FAT	CALCIUM	SODIUM	
120 kcal	21 g	6 g	1.5 g	100 mg	200 mg	

	INGREDIENTS	SERVINGS 25	SERVINGS 50	SERVINGS 75	SERVINGS 100	PREPARATION STEP
1						WASH HANDS before beginning preparation & SANITIZE surfaces & equipment.
2	2					Portion according to serving size.
~	5					Discard unused product.



SER	VING SIZE	ALLERGENS						
8	fl. oz	Contains: AllergenMilk						
		NUTRIENTS PER SERVIN	G					
	CARROUVDRATES	PROTEIN	TOTAL EAT	CALCIUM	SODIUM			

CALORIES	CARBOHYDRATES	PROTEIN	TOTAL FAT	OTAL FAT CALCIUM	
100 kcal	13 g	9 g	2.5 g	350 mg	110 mg

INGREDIENTS	SERVINGS 25	SERVINGS 50	SERVINGS 75	SERVINGS 100	PREPARATION STEP
1					WASH HANDS before beginning preparation & SANITIZE surfaces & equipment.
2					Portion according to serving size.
3					CCP Maintain <40F/4C.
4					Discard unused product.

BBQ Pork Ribs (BBQ Pork Ribs)



COOK TIME	COOK TEMP	COOK METHOD	OD SERVING SIZE ALLERGENS						
120 Min	325.0 °F	Bake	3 Oz	□Contains: Tomato, Pork & Products, AllergenWheat, AllergenSulphites					
				NUTRIENTS PER SERV	ING				
CALORIE	ES	CARBOHYDRATI	ES	PROTEIN	TOTAL FAT	CALCIUM	SODIUM		
330 kca	330 kcal 21 g			21 g	18 g	50 mg	610 mg		

	INGREDIENTS	SERVINGS 25	SERVINGS 50	SERVINGS 75	SERVINGS 100	INGREDIENT PREP	PREPARATION STEP
1	Pork, Ribs	7 lb 3 Oz	14 lb 6	21 lb 9	28 lb 12	Trimmed	WASH HANDS before beginning preparation. SANITIZE surfaces & equipment.
	Raw		Oz	Oz	Oz		Separate ribs into serving size pieces. *Refrigerate at <40F/4C.
2	Sauce, BBQ	1 1/4 Qt	2 1/2 Qt	3 3/4 Qt	1 Gal 2 Cup		Place in roasting pan and brown uncovered in oven at 350F until browned lightly, about 30 min. Pour off fat. *Maintain at >135F57C. Pour Sauce over Ribs.
3							Cover with foil and bake at 350F until Meat is tender and *internal temp 160F/71C for 15 sec is reached, about 1 1/2 hrs.
4							Uncover and bake an additional 20-30 min.
5							CCP Maintain >135F/57C for only 4 hrs.
6							CCP Cool: Product must reach 140F to 70F within 2 hrs and 70F to 40F within 4 hrs.
7							CCP Reheat: To internal temp 165F held 15 sec within 1 hr - one time only.

Potato Wedges Rosemary f/Fresh (Rosemary Potatoes)



COOK TIME	СООК ТІМЕ СООК ТЕМР		SERVING UTENS	SIL SERVING SIZ	ZE A	LLERGENS
35 Min 400.0 °F		Roast 4z Spo		1/2 Cup	□Conta	ains: Potatoes
			NUTRIENTS PER SERVIN	G		
CALORIES	CARB	DHYDRATES	PROTEIN	TOTAL FAT	CALCIUM	SODIUM
170 kcal	170 kcal 30 g		3 g	4.5 g	20 mg	150 mg

	INGREDIENTS	SERVINGS 25	SERVINGS 50	SERVINGS 75	SERVINGS 100	INGREDIENT PREP	PREPARATION STEP
1	Potato, Russet/Baking Fresh	7 lb 8 Oz	15 lb	22 lb 8 Oz	30 lb	Cut into Wedges	WASH HANDS before beginning preparation & SANITIZE surfaces & equipment.
2	Oil, Vegetable	1/2 Cup	1 Cup	1 1/2 Cup	2 Cup		Wash & peel potatoes. Cut into pieces approximately 2 inches in size. (Pre-peeled and wedged potatoes may also be used.) Place potatoes in bowl.
	Salt, Iodized	1 1/2 tsp	1 Tbsp	1 Tbsp 2 tsp	2 Tbsp		Pour oil over potatoes. Stir to coat. Drain excess oil from potatoes.
3	Pepper, Black Ground	1 1/2 tsp	1 Tbsp	1 Tbsp 2 tsp	2 Tbsp		
	Rosemary, Dried Whole	2 Tbsp	1/4 Cup	1/3 Cup	1/2 Cup		
4							Spread potatoes in a single layer on oiled baking sheets. Combine salt, pepper and rosemary. Sprinkle a light coat of mixture over potatoes. Roast potatoes until tender & golden brown.
5							CCP Maintain: Product held at >135F/57C Temperature should be taken every 2 hours during holding. *Maintaining at the proper temperature will present no food safety issue; long hot holding times can affect food quality.

Potato Wedges Rosemary f/Fresh (Rosemary Potatoes)



	INGREDIENTS	SERVINGS 25	SERVINGS 50	SERVINGS 75	SERVINGS 100	INGREDIENT PREP	PREPARATION STEP
6							CCP Cool: Product must reach 135F/57C to 70F/21C within 2 hrs and 70F/21C to 40F/4C within 4 hrs.
7							CCP Reheat: To internal temperature of 165F/74C held for at least 15 seconds.



Broccoli Slaw f/Broc Slaw Mix (Broccoli Slaw)

COOK TEMP	COOK METHOD	SERVING SIZE	ALLERGENS
0.0 °F	Mix & Chill	1/2 Cup	Contains: Broccoli, AllergenSulphites, AllergenEggs, Mustard
			NUTRIENTS PER SERVING

	CALORIES	CARBOHYDRATES	PROTEIN	TOTAL FAT	CALCIUM SODIUM						
	200 kcal	9 g	4 g	18 g	75 mg	280 mg					

	INGREDIENTS	SERVINGS 25	SERVINGS 50	SERVINGS 75	SERVINGS 100	INGREDIENT PREP	PREPARATION STEP		
1							WASH HANDS before beginning preparation & SANITIZE surfaces & equipment.		
	Broccoli, Slaw Mix	6 lb 2 Oz	12 lb 4 Oz	18 lb 6 Oz	24 lb 8 Oz		Combine all Ingredients. Mix well. *Chill at <40F/4C for at least 2 hrs before		
	Mayonnaise, Bulk	2 1/2 Cup	1 1/4 Qt	2.0 Qt	2 1/2 Qt		service.		
	Vinegar, White	1/3 Cup	2/3 Cup	1.0 Cup	1 1/4 Cup				
	Parsley, Fresh	1/3 Cup	2/3 Cup	1.0 Cup	1 1/4 Cup	Chopped			
2	Sugar, Granulated Bulk	2.5 Oz	5 Oz	7.5 Oz	10 Oz				
	Salt, Iodized	1 1/2 tsp	1 Tbsp	1 Tbsp 2 tsp	2 Tbsp				
	Pepper, Black Ground	1.0 tsp	2.0 tsp	2 3/4 tsp	1 Tbsp 1 tsp				
	Dill, Fresh	1 Tbsp 1 tsp	2 Tbsp 2 tsp	1/4 Cup	1/3 Cup				



Broccoli Slaw f/Broc Slaw Mix (Broccoli Slaw)

	INGREDIENTS	SERVINGS 25	SERVINGS 50	SERVINGS 75	SERVINGS 100	INGREDIENT PREP	PREPARATION STEP
	Mustard, Powder	2.0 tsp	1 Tbsp 1 tsp	1 Tbsp 3 tsp	2 Tbsp 2 tsp		
3							CCP Maintain <40F/4C; discard unused product.



c	COOK METHOD	SERVING SI	ZE	ALLERGENS		
	Chill	1 Cup		None		
		NUTRIENTS PER SERVIN	3			
CALORIES	CARBOHYDRATES	PROTEIN	TOTAL FAT	CALCIUM	SODIUM	
50 kcal	13 g	2 g	0 g	20 mg	25 mg	

	INGREDIENTS	SERVINGS 25	SERVINGS 50	SERVINGS 75	SERVINGS 100	PREPARATION STEP
1	Melon, Cantaloupe Fresh	8 lb 10 Oz	17 lb 3 Oz	25 lb 13 Oz	34 lb 6 Oz	WASH HANDS before beginning preparation & SANITIZE surfaces & equipment.
2						Remove peel. Remove seeds in center. Cut into 1/2" cubes.
3						CCP Maintain <40F/4C; discard unused product.



SER	VING SIZE	ALLERGENS						
8	fl. oz		Contains: Allerge	enMilk				
		NUTRIENTS PER SERVIN	G					
	CARROUVDRATES	PROTEIN	TOTAL EAT	CALCIUM	SODIUM			

CALORIES	CARBOHYDRATES	PROTEIN	TOTAL FAT	CALCIUM	SODIUM
100 kcal	13 g	9 g	2.5 g	350 mg	110 mg

	INGREDIENTS	SERVINGS 25	SERVINGS 50	SERVINGS 75	SERVINGS 100	PREPARATION STEP
1						WASH HANDS before beginning preparation & SANITIZE surfaces & equipment.
2						Portion according to serving size.
3						CCP Maintain <40F/4C.
4						Discard unused product.

rv

di

solutions

Health & Human Services

Be Legendary.

Potato Baby Roasted Seasoned RTC (Seasoned Roasted Baby Pot



CALORIES	CARBOHYDRATES	PROTEIN	TOTAL FAT	CALCIUM	SODIUM
60 kcal	15 g	2 g	0 g	10 mg	160 mg

	INGREDIENTS	SERVINGS 25	SERVINGS 50	SERVINGS 75	SERVINGS 100	PREPARATION STEP
1						WASH HANDS before beginning preparation & SANITIZE surfaces & equipment.
2						Oven: Bake at 375F for 15 minutes in a single layer on a greased sheet pan.
3						Deep Fry: Fry at 345F for 9.5 minutes, shaking basket after 1 minute. Remove from fryer and let stand for 3 minutes.
4						Microwave: Microwave 1/2 bag on high for 10 minutes, covered, stirring halfway through cook time. Let stand for 1 minute.
5						CCP Cook to internal temp of 165F/74C held for 15 sec.
6						Portion according to serving size.
7						CCP Maintain: Product held at >135F/57C Temperature should be taken every 2 hours during holding. *Maintaining at the proper temperature will present no food safety issue; long hot holding times can affect food quality.

ietary

.

Potato Baby Roasted Seasoned RTC (Seasoned Roasted Baby Pot

8 Discard unused product.	



SERVING SIZE	ALLERGENS
1/2 Cup	□Contains: Onion, Tomato, Garlic, AllergenSulphites, Mushroom

		NUTRIENTS PER SERV	ING		
CALORIES	CARBOHYDRATES	PROTEIN TOTAL FAT		CALCIUM	SODIUM
170 kcal	9 g	3 g	15 g	20 mg	210 mg

	INGREDIENTS	SERVINGS 25	SERVINGS 50	SERVINGS 75	SERVINGS 100	INGREDIENT PREP	PREPARATION STEP
1	Mushrooms, Fresh	2 lb	4 lb	6 lb	8 lb	Quartered	WASH HANDS before beginning preparation. SANITIZE surfaces & equipment. Brush mushrooms free from any dirt. Steam mushrooms. Chill at <40F.
2	Sauce Vinaigrette	2 Cup	1 Qt	1 1/2 Qt	2 Qt		Combine vegetables.
	Tomato, Fresh	2 lb	4 lb	6 lb	8 lb	Cubed	Pour vinaigrette over vegetables. Mix lightly to distribute evenly.
3	Onion, Yellow	1 lb	2 lb	3 lb	4 lb	Diced	
	Artichoke, Hearts Cnd	2 lb	4 lb	6 lb	8 lb		
4							CCP Maintain <40F/4C.

Sauce Vinaigrette (Vinaigrette)



SERVING SIZE	ALLERGENS
1 fl. oz	□Contains: AllergenSulphites, Garlic

		NUTRIENTS PER SERV	ING		
CALORIES	CARBOHYDRATES	PROTEIN	TOTAL FAT	CALCIUM	SODIUM
210 kcal	0 g	0 g	23 g	0 mg	290 mg

	INGREDIENTS	SERVINGS 25	SERVINGS 50	SERVINGS 75	SERVINGS 100	INGREDIENT PREP	PREPARATION STEP
1							WASH HANDS before beginning preparation & SANITIZE surfaces & equipment.
	Vinegar, White	1 Cup	2 Cup	3 Cup	1 Qt		Combine Vinegar and Seasoning in mixer bowl.
	Salt, Iodized	1 Tbsp	2 Tbsp	3 Tbsp	1/4 Cup		
2	Pepper, White	l tsp	2 tsp	1 Tbsp	1 Tbsp 1 tsp		
	Pepper, Cayenne	l tsp	2 tsp	1 Tbsp	1 Tbsp 1 tsp		
5	Oil, Vegetable	1 1/4 Cup	2 1/2 Cup	3 3/4 Cup	1 1/4 Qt		Combine Oils. Slowly add to Vinegar mixture. Mix on low speed until Oil is blended in.
	Oil, Vegetable	1 1/3 Cup	2 3/4 Cup	1.0 Qt	1 1/2 Qt		blended m.
	Parsley, Dried	1 Tbsp 1 tsp	2 Tbsp 2 tsp	3 Tbsp 2 tsp	1/3 Cup		Add Herbs to Vinaigrette. *Chill <40F. Stir before using.
	Garlic, Whole Fresh	1 Tbsp 2 tsp	3 Tbsp	1/4 Cup	1/3 Cup	Minced	

Sauce Vinaigrette (Vinaigrette)



	INGREDIENTS	SERVINGS 25	SERVINGS 50	SERVINGS 75	SERVINGS 100	INGREDIENT PREP	PREPARATION STEP
	Chives, Dry	1 Tbsp 1 tsp	2 Tbsp 2 tsp	3 Tbsp 2 tsp	1/3 Cup		
5							CCP Maintain <40F/4C; discard unused product.
6							NOTES: Fresh Herbs may be substituted for dry. 1 Tbsp fresh = 1 tsp dry.



SB6	SERVING SIZE ALLERGENS			
1 each	□Contains: Bananas			

	NUTRIENTS PER SERVING						
CALORIES	CARBOHYDRATES	PROTEIN	TOTAL FAT	CALCIUM	SODIUM		
100 kcal	26 g	2 g	0 g	10 mg	5 mg		

	INGREDIENTS	SERVINGS 25	SERVINGS 50	SERVINGS 75	SERVINGS 100	PREPARATION STEP
1						WASH HANDS before beginning preparation & SANITIZE surfaces & equipment.
2						Portion according to serving size.
3						Discard unused product.

Banana Whole Fresh (Banana)	Dakota Be Legendary. Health & Human Services



SERVING SIZE	ALLERGENS				
8 fl. oz	Contains: AllergenMilk				

		NUTRIENTS PER SERVI	ING		
CALORIES	CARBOHYDRATES	PROTEIN	TOTAL FAT	CALCIUM	SODIUM
100 kcal	13 g	9 g	2.5 g	350 mg	110 mg

	INGREDIENTS	SERVINGS 25	SERVINGS 50	SERVINGS 75	SERVINGS 100	PREPARATION STEP
1						WASH HANDS before beginning preparation & SANITIZE surfaces & equipment.
2						Portion according to serving size.
3						CCP Maintain <40F/4C.
4						Discard unused product.

Soup Broccoli Cheese Hmd (Broccoli Cheese Soup)



COOK TIME	COOK METHOD	SERVING SIZE	ALLERGENS						
30 Min	Simmer	6 fl. oz	□Contains: Broccoli, Onion, AllergenSoy, Corn, Garlic, AllergenMilk, AllergenWheat, Chicken						
		:	NUTRIENTS PER SERVING						

		NOTRIENTO PER CERV				
CALORIES	CARBOHYDRATES	PROTEIN	TOTAL FAT	CALCIUM SODIU		
150 kcal	11 g	8 g	9 g	225 mg	170 mg	

	INGREDIENTS	SERVINGS 25	SERVINGS 50	SERVINGS 75	SERVINGS 100	INGREDIENT PREP	PREPARATION STEP			
1							WASH HANDS before beginning preparation & SANITIZE surfaces & equipment.			
2	Margarine, Solids	3.5 Oz	6.5 Oz	10 Oz	13 Oz		In a stock pot or kettle melt margarine. Add onions and saute until tender.			
	Onion, Yellow	1/2 Cup	1 Cup	1 1/2 Cup	2 Cup	Diced				
	Flour, All Purpose	1 Cup	2 Cup	3 Cup	1 Qt		Add flour and pepper. Stir until blended. Cook 5 min stirring often. Add chicken base. Blend in milk and water stirring constantly. Reduce heat and cook until thickened, stirring often.			
	Pepper, Black Ground	1/2 tsp	1 tsp	1 1/2 tsp	2 tsp					
3	Base, Chicken Paste LS G-F	1 Tbsp 2 tsp	3 Tbsp	1/4 Cup	1/3 Cup					
	Milk, 2% Bulk	2 Qt	1 Gal	1 Gal 3 Cup	2 Gal					
	Water, Tap	1 Qt	2 Qt	3 Qt	1 Gal					

Soup Broccoli Cheese Hmd (Broccoli Cheese Soup)



	INGREDIENTS	SERVINGS 25	SERVINGS 50	SERVINGS 75	SERVINGS 100	INGREDIENT PREP	PREPARATION STEP
4	Cheese, Cheddar Shredded	12 Oz	1 lb 8 Oz	2 lb 4 Oz	3 lb		Blend in cheese to soup mixture.
5	Broccoli, Florets Frz	1 lb 8 Oz	3 lb	4 lb 8 Oz	6 lb		Steam broccoli to tender crisp. Add to soup mixture. Let simmer on low heat for 30 min.
6							CCP Maintain: Product held at >135F/57C Temperature should be taken every 2 hours during holding. *Maintaining at the proper temperature will present no food safety issue; long hot holding times can affect food quality.
7							CCP Cool: Product must reach 135F/57C to 70F/21C within 2 hrs and 70F/21C to 40F/4C within 4 hrs.
8						•	CCP Reheat: To internal temperature of 165F/74C held for at least 15 seconds.



COOK TEMP	COOK METHOD	SERVING SIZE	ALLERGENS						
0.0 °F	Chill	1/2 Cup	□Contains: AllergenEggs, AllergenMilk, Cabbage						
	NUTRIENTS PER SERVING								
CALORIES	CARBOHYDRA	TES	PROTEIN	TOTAL FAT	CALCIUM	SODIUM			
100 kcal	8 g		1 g	7 g	30 mg	190 mg			

	INGREDIENTS	SERVINGS 25	SERVINGS 50	SERVINGS 75	SERVINGS 100	PREPARATION STEP
1	Cabbage, Green Shredded Mix	3 lb 2 Oz	6 lb 4 Oz	9 lb 6 Oz	12 lb 8 Oz	WASH HANDS before beginning preparation. SANITIZE surfaces & equipment. Pour Coleslaw mix into large mixing bowl. *Maintain <40F.
	Dressing, Coleslaw Bulk	2 Cup	1 Qt	1 1/2 Qt	2 Qt	Pour Colesiam mix muo large mixing bowl. Mamam <40r.
2						Combine Dressing Mix and mix lightly.
3						CCP Keep chilled at 40F.



СООК ТЕМР	COOK METHOD	SERVING SIZE	E ALLERGENS					
0.0 °F	Chill	1 each	Contains: AllergenMilk, Cherry, Strawberry					
	NUTRIENTS PER SERVING							
CALORIES	CARBOHYDRATE	ES PRO	TEIN TOTAL FA	r calcium	SODIUM			
170 kcal	25 g	1	5 g 3 g	175 mg	390 mg			

	INGREDIENTS	SERVINGS 25	SERVINGS 50	SERVINGS 75	SERVINGS 100	INGREDIENT PREP	PREPARATION STEP
	Lettuce, Green Leaf	2 lb 8 Oz	5 lb	7 lb 8 Oz	10 lb	Separated	WASH HANDS before beginning preparation. SANITIZE surfaces & equipment. Place 1 Lettuce Leaf on each plate. Top with 1/2 cup of Cheese. Arrange Fruits around
	Cottage Cheese, 2% Fat	3 1/8 Qt	1 Gal 4 Cup	2 Gal 2 Cup	3 Gal 1 Cup		Cheese. Cover and chill <40F.
1	Melon, Cantaloupe Fresh	6.25 each	12.5 each	18.75 each	25 each	Peeled & Sliced	
	Strawberries, Fresh	2 lb 8 Oz	5 lb	7 lb 8 Oz	10 lb	Hulled & Sliced	
	Cherries, Maraschino	1/3 Cup	3/4 Cup	1 1/8 Cup	1 1/2 Cup		
2							CCP - Maintain <40F.

Muffin Banana Bran f/Bran Mix (Banana Bran Muffin)



COOK TIME	COOK TEMP	COOK METHOD	COOK METHOD SERVING SIZE		ALLERGENS					
20 Min	400.0 ° F	Bake 1 each		□Contains: AllergenEggs, AllergenWheat, Bran, Bananas, AllergenSoy						
				NUTRIENTS PER SER	/ING					
CALORIE	S CARBOHYDRATES		PROTEIN	TOTAL FAT	CALCIUM	SODIUM				
100 kca	l	19 g		2 g	3 g	20 mg	170 mg			

	INGREDIENTS	SERVINGS 25	SERVINGS 50	SERVINGS 75	SERVINGS 100	INGREDIENT PREP	PREPARATION STEP
1							WASH HANDS before beginning preparation & SANITIZE surfaces & equipment.
	Muffin Mix, Bran	1 lb 12 Oz	3 lb 7 Oz	5 lb 3 Oz	6 lb 14 Oz		Prepare muffin mix according to package directions. Fold in sliced bananas.
2	Water, Tap	1 1/3 Cup	2 3/4 Cup	1.0 Qt	1 1/2 Qt		
	Banana Whole Fresh	1 2/3 Cup	3 1/3 Cup	1 1/4 Qt	1 3/4 Qt	Sliced	
3							Place #16 scoop prepared dough in muffin pan(s) to bake. Bake at 400F/204C for 20-25 min, or until golden brown, or bake per manufacturer's instructions.
4							Remove muffins from pan(s) as soon as baked.
5							CCP Cool: Product must reach 135F/57C to 70F/21C within 2 hrs and 70F/21C to 40F/4C within 4 hrs.

Banana Whole Fresh (Banana)



SERVING SIZE	ALLERGENS	
1 each	□Contains: Bananas	

NUTRIENTS PER SERVING									
CALORIES	CARBOHYDRATES	PROTEIN TOTAL FAT		CALCIUM	SODIUM				
100 kcal	26 g	2 g	0 g	10 mg	5 mg				

INGREDIENTS	SERVINGS 25	SERVINGS 50	SERVINGS 75	SERVINGS 100	PREPARATION STEP
1					WASH HANDS before beginning preparation & SANITIZE surfaces & equipment.
2					Portion according to serving size.
3					Discard unused product.





	SERVING SIZE		ALLERGENS			
	1 each			None		
		NUTRIENTS PER SERVI	NG			
CALORIES	CARBOHYDRATES	PROTEIN	TOTAL FAT	CALCIUM	SODIUM	
15 kcal	2 g	0 g	1 g	0 mg	135 mg	

	INGREDIENTS	SERVINGS 25	SERVINGS 50	SERVINGS 75	SERVINGS 100	PREPARATION STEP
1						WASH HANDS before beginning preparation & SANITIZE surfaces & equipment.
2						Portion according to serving size.
3						Discard unused product.



SER	VING SIZE	ALLERGENS							
8 fl. oz		□Contains: AllergenMilk							
		NUTRIENTS PER SERVIN	G						
	CAPROHYDDATES	PROTEIN	TOTAL EAT		SODIUM				

CALORIES	CARBOHYDRATES	PROTEIN	TOTAL FAT	CALCIUM	SODIUM	
100 kcal	13 g	9 g	2.5 g	350 mg	110 mg	

	INGREDIENTS	SERVINGS 25	SERVINGS 50	SERVINGS 75	SERVINGS 100	PREPARATION STEP
1						WASH HANDS before beginning preparation & SANITIZE surfaces & equipment.
2						Portion according to serving size.
3						CCP Maintain <40F/4C.
4						Discard unused product.



SERVING SIZE			ALLERGENS						
1/2 Cup	Contains: Onion, Tomato, Garlic, AllergenSulphites, Mushroom								
		NUTRIENTS PER SERVI	NG						
CALORIES	CARBOHYDRATES	PROTEIN	TOTAL FAT	CALCIUM	SODIUM				
170 kcal	9 g	3 g	15 g	20 mg	210 mg				

	INGREDIENTS	SERVINGS 25	SERVINGS 50	SERVINGS 75	SERVINGS 100	INGREDIENT PREP	PREPARATION STEP
1	Mushrooms, Fresh	2 lb	4 lb	6 lb	8 lb	Quartered	WASH HANDS before beginning preparation. SANITIZE surfaces & equipment. Brush mushrooms free from any dirt. Steam mushrooms. Chill at <40F.
2	Sauce Vinaigrette	2 Cup	1 Qt	1 1/2 Qt	2 Qt		Combine vegetables.
	Tomato, Fresh	2 lb	4 lb	6 lb	8 lb	Cubed	Pour vinaigrette over vegetables. Mix lightly to distribute evenly.
3	Onion, Yellow	1 lb	2 lb	3 lb	4 lb	Diced	
	Artichoke, Hearts Cnd	2 lb	4 lb	6 lb	8 lb		
4							CCP Maintain <40F/4C.

Sauce Vinaigrette (Vinaigrette)

Dakota Be Legendary. | Health & Human Services

SERVING SIZE	ALLERGENS
1 fl. oz	Contains: AllergenSulphites, Garlic

		NUTRIENTS PER SERV	ING		
CALORIES	CARBOHYDRATES	PROTEIN	TOTAL FAT	CALCIUM	SODIUM
210 kcal	0 g	0 g	23 g	0 mg	290 mg

	INGREDIENTS	SERVINGS 25	SERVINGS 50	SERVINGS 75	SERVINGS 100	INGREDIENT PREP	PREPARATION STEP
I							WASH HANDS before beginning preparation & SANITIZE surfaces & equipment.
	Vinegar, White	1 Cup	2 Cup	3 Cup	1 Qt		Combine Vinegar and Seasoning in mixer bowl.
	Salt, Iodized	1 Tbsp	2 Tbsp	3 Tbsp	1/4 Cup		
2	Pepper, White	l tsp	2 tsp	1 Tbsp	1 Tbsp 1 tsp		
	Pepper, Cayenne	l tsp	2 tsp	1 Tbsp	1 Tbsp 1 tsp		
}	Oil, Vegetable	1 1/4 Cup	2 1/2 Cup	3 3/4 Cup	1 1/4 Qt		Combine Oils. Slowly add to Vinegar mixture. Mix on low speed until Oil is blended in.
,	Oil, Vegetable	1 1/3 Cup	2 3/4 Cup	1.0 Qt	1 1/2 Qt		blended m.
	Parsley, Dried	1 Tbsp 1 tsp	2 Tbsp 2 tsp	3 Tbsp 2 tsp	1/3 Cup		Add Herbs to Vinaigrette. *Chill <40F. Stir before using.
•	Garlic, Whole Fresh	1 Tbsp 2 tsp	3 Tbsp	1/4 Cup	1/3 Cup	Minced	

Sauce Vinaigrette (Vinaigrette)



	INGREDIENTS	SERVINGS 25	SERVINGS 50	SERVINGS 75	SERVINGS 100	INGREDIENT PREP	PREPARATION STEP
	Chives, Dry	1 Tbsp 1 tsp	2 Tbsp 2 tsp	3 Tbsp 2 tsp	1/3 Cup		
5							CCP Maintain <40F/4C; discard unused product.
6							NOTES: Fresh Herbs may be substituted for dry. 1 Tbsp fresh = 1 tsp dry.



Meatballs Swedish w/Sauce (Swedish Meatballs)

COOK TIME	COOK TEMP	COOK-END TEMP	COOK METHOD	SERVING SIZE	ALLERGENS
60 Min	325.0 °F	160 °F	Bake	3 each	□Contains: Potatoes, AllergenWheat, Beef, Onion, Garlic, AllergenMilk

	NUTRIENTS PER SERVING								
CALORIES	CARBOHYDRATES	PROTEIN	TOTAL FAT	CALCIUM	SODIUM				
290 kcal	17 g	18 g	17 g	125 mg	350 mg				

	INGREDIENTS	SERVINGS 25	SERVINGS 50	SERVINGS 75	SERVINGS 100	INGREDIENT PREP	PREPARATION STEP
1							WASH HANDS before beginning preparation & SANITIZE surfaces & equipment.
2	Bread White	1 lb	2 lb	3 lb	4 lb		Soak bread in milk for 1 hr.
2	Milk, 2% Bulk	2 Cup	1 Qt	1 1/2 Qt	2 Qt		
	Beef, Ground 80-85/20-15 Raw	6 lb	12 lb	18 lb	24 lb		Combine meat, potatoes, onion and seasonings in mixer bowl. Refrigerate until ready to cook.
3	Potato, Russet/Baking Fresh	8 Oz	1 lb	1 lb 8 Oz	2 lb	Grated Fine	
	Onion, Yellow	1/4 Cup	1/2 Cup	3/4 Cup	1 Cup	Chopped Fine	
	Garlic, Powder	3/4 tsp	1 1/2 tsp	2 1/4 tsp	1 Tbsp		
4							Make Meatballs: Add bread to meat mixture. Mix to blend, do not overmix. Working 1/4 cup at a time, shape meat-bread mixture into balls. Place on baking pan(s) in a single layer. Bake 400F/204C to brown. Transfer to steamtable pans, reserving drippings.



Meatballs Swedish w/Sauce (Swedish Meatballs)

	INGREDIENTS	SERVINGS 25	SERVINGS 50	SERVINGS 75	SERVINGS 100	INGREDIENT PREP	PREPARATION STEP
	Salt, Iodized	2.0 tsp	1 Tbsp 1 tsp	1 Tbsp 3 tsp	2 Tbsp 2 tsp		Gravy: Whisk flour into meat drippings and blend. Add salt and pepper. Add milk gradually, stirring constantly. Cook until smooth and thickened.
5	Pepper, Black Ground	l tsp	2 tsp	1 Tbsp	1 Tbsp 1 tsp		
	Flour, All Purpose	3/4 Cup	1 1/2 Cup	2 1/4 Cup	3 Cup		
	Milk, 2% Bulk	1 Qt	2 Qt	3 Qt	1 Gal		
6							Pour gravy over meatballs. Bake at 325F/162C, approximately 1 hr.
7							For Ground Meat (Beef, Pork, Veal, Lamb) and Meat Mixtures: Cook to internal temp of 160F/71C held for 3 minutes.
8							CCP Maintain: Product held at >135F/57C Temperature should be taken every 2 hours during holding. *Maintaining at the proper temperature will present no food safety issue; long hot holding times can affect food quality.
9							CCP Cool: Product must reach 135F/57C to 70F/21C within 2 hrs and 70F/21C to 40F/4C within 4 hrs.
10							CCP Reheat: To internal temperature of 165F/74C held for at least 15 seconds.



Rice Brown Pilaf (Brown Rice Pilaf) cook TIME SERVING UTENSIL SERVING SIZE

1 #8 sc.

#8 scoop

□Contains: Rice, Onion, Garlic, Chicken, Corn

ALLERGENS

	NUTRIENTS PER SERVING							
CALORIES	CARBOHYDRATES	PROTEIN	TOTAL FAT	CALCIUM	SODIUM			
120 kcal	25 g	3 g	1 g	20 mg	10 mg			

	INGREDIENTS	SERVINGS 25	SERVINGS 50	SERVINGS 75	SERVINGS 100	INGREDIENT PREP	PREPARATION STEP
1	Rice, Brown Raw	3 1/4 Cup	1 3/4 Qt	2 1/2 Qt	3 1/4 Qt		WASH HANDS before beginning preparation & SANITIZE surfaces &
	Rice, White Parboiled	3/4 Cup	1 2/3 Cup	2 1/2 Cup	3 1/4 Cup		equipment.
	Water, Tap	2 Qt	1 Gal	1 Gal 3 Cup	2 Gal		Place rice in steamtable pans.
	Base, Chicken Paste LS G-F	1 Tbsp 2 tsp	3 Tbsp 1 tsp	1/3 Cup	1/3 Cup		
	Pepper, Black Ground	1/8 tsp	1/4 tsp	1/2 tsp	1/2 tsp		
	Onion, Yellow	2 Tbsp 2 tsp	1/3 Cup	1/2 Cup	2/3 Cup	Chopped	
3							Bring chicken base, water, pepper and onions to a boil.

40 Min



Rice Brown Pilaf (Brown Rice Pilaf)

	INGREDIENTS	SERVINGS 25	SERVINGS 50	SERVINGS 75	SERVINGS 100	INGREDIENT PREP	PREPARATION STEP
4							Add 2.25qt. of hot stock mixture to each pan. Cover with foil or metal lid and bake at 350F/176C for 40 minutes.
5							CCP Maintain: Product held at >135F/57C Temperature should be taken every 2 hours during holding. *Maintaining at the proper temperature will present no food safety issue; long hot holding times can affect food quality.
6							Discard unused product.

Vegetable Mix Riviera f/Frz (Riviera Blend Vegetables)



COOK TEMP	СООК ТЕМР СООК МЕТНОД		SERVING SIZE A			LLERGENS		
0.0 °F	Steam	1/2 Cup	Contains: Carrots, AllergenSoy, AllergenMilk					
NUTRIENTS PER SERVING								
CALORIES	CARBOHYDRATI	ES PR	ROTEIN	TOTAL FAT	CALCIUM	SODIUM		
50 kcal	5 g		2 g	2 g	30 mg	35 mg		

	INGREDIENTS	SERVINGS 25	SERVINGS 50	SERVINGS 75	SERVINGS 100	PREPARATION STEP
	Vegetable Mix, Riviera Frz	5 lb	10 lb	15 lb	20 lb	WASH HANDS before beginning preparation & SANITIZE surfaces & equipment.
1	Margarine, Solids	1/4 Cup	1/2 Cup	3/4 Cup	1 Cup	
	Parsley, Dried	1 1/2 tsp	1 Tbsp	1 Tbsp 2 tsp	2 Tbsp	
2						Steam or boil Vegetables until tender. Add Seasoning and mix well.
3						CCP Maintain: Product held at >135F/57C Temperature should be taken every 2 hours during holding. *Maintaining at the proper temperature will present no food safety issue; long hot holding times can affect food quality.
4						CCP Cool: Product must reach 135F/57C to 70F/21C within 2 hrs and 70F/21C to 40F/4C within 4 hrs.
5				-		CCP Reheat: To internal temperature of 165F/74C held for at least 15 seconds.

Apple Scalloped Hmd f/Frz (Scalloped Apples)



COOK METHOD	COOK METHOD SERVING SIZE		ALLERGENS						
Cook	1/2 Cup	□Contains: Cinnamon, AllergenMilk, Apples, AllergenSoy							
NUTRIENTS PER SERVING									

CALORIES	CARBOHYDRATES	PROTEIN	TOTAL FAT	CALCIUM SODIUM		
90 kcal	15 g	0 g	4 g	10 mg	60 mg	

	INGREDIENTS	SERVINGS 25	SERVINGS 50	SERVINGS 75	SERVINGS 100	PREPARATION STEP
1						WASH HANDS before beginning preparation & SANITIZE surfaces & equipment.
	Salt, Iodized	1/4 tsp	1/2 tsp	3/4 tsp	1 tsp	Combine undrained fruit and seasonings. Cook off 3/4 Liquid and apples until tenser or minimum internal temp of >135F/57C held for 15sec.
	Cinnamon, Ground	1 1/2 tsp	1 Tbsp	1 Tbsp 2 tsp	sp 2 2 Tbsp	
2	Margarine, Solids	1/2 Cup	1 Cup	1 1/2 Cup	2 Cup	
	Apple Slices, Frz	3 1/2 Qt	1 Gal 5 Cup	2 Gal 4 Cup	3 Gal 3 Cup	
	Sugar, Granulated Bulk	3/4 Cup	1 1/2 Cup	2 1/4 Cup	3 Cup	
3						CCP Maintain: Product held at >135F/57C Temperature should be taken every 2 hours during holding. *Maintaining at the proper temperature will present no food safety issue; long hot holding times can affect food quality.

Apple Scalloped Hmd f/Frz (Scalloped Apples)



	INGREDIENTS	SERVINGS 25	SERVINGS 50	SERVINGS 75	SERVINGS 100	PREPARATION STEP
4						Optional: To serve cool, maintain <40F/4C.
5						NOTES: Can add thin slices of lemon. Peaches/pears may be substituted for apples.



SERVING SIZE	ALLERGENS
8 fl. oz	□Contains: AllergenMilk

		NUTRIENTS PER SERV	ING		
CALORIES	CALORIES CARBOHYDRATES		TOTAL FAT	CALCIUM	SODIUM
100 kcal	13 g	9 g	2.5 g	350 mg	110 mg

	INGREDIENTS	SERVINGS 25	SERVINGS 50	SERVINGS 75	SERVINGS 100	PREPARATION STEP
1						WASH HANDS before beginning preparation & SANITIZE surfaces & equipment.
2						Portion according to serving size.
3						CCP Maintain <40F/4C.
4						Discard unused product.

Liver & Onions (Liver & Onions)



COOK TIME	COOK-END TEMP	COOK METHOD	SERVING SIZE	ALLERGENS					
15 Min	145 °F	Grill 3 Oz		□Contains: C	nion, Beef, AllergenWhe	at, Garlic			
NUTRIENTS PER SERVING									
CALORIES	CALORIES CARBOHYDRATES		PROTEIN	TOTAL FAT	CALCIUM	SODIUM			
300 kcal	l 18 g		27 g	13 g	30 mg	360 mg			

	INGREDIENTS	SERVINGS 25	SERVINGS 50	SERVINGS 75	SERVINGS 100	INGREDIENT PREP	PREPARATION STEP
1							WASH HANDS before beginning preparation & SANITIZE surfaces & equipment.
	Flour, All Purpose	2 Cup	1 Qt	1 1/2 Qt	2 Qt		Mix seasonings with flour.
	Salt, Iodized	1 Tbsp	2 Tbsp	3 Tbsp	1/4 Cup	up	
2	Pepper, Black Ground	1 Tbsp	2 Tbsp	3 Tbsp	1/4 Cup		
	Garlic, Powder	1 3/4 tsp	1 Tbsp	1 Tbsp 2 tsp	2 Tbsp 1 tsp		
3	Liver, Beef Raw	25 slice	50 slice	75 slice	100 slice		Dredge liver in seasoned flour. Chill until ready to grill.
4	Oil, Vegetable	1 Cup	2 Cup	3 Cup	1 Qt		Oil grill; grill liver slices.
5	Onion, Yellow	3 lb	6 lb	9 lb	12 lb	Sliced Thin	Grill sliced onions until tender. Serve grilled onions over liver.

Liver & Onions (Liver & Onions)



	INGREDIENTS	SERVINGS 25	SERVINGS 50	SERVINGS 75	SERVINGS 100	INGREDIENT PREP	PREPARATION STEP
6							For Fresh Beef, Veal, and Lamb Cuts (Steaks, Roasts, Chops): Cook to internal temp of 145F/63C held for 15 sec.
7							CCP Maintain: Product held at >135F/57C Temperature should be taken every 2 hours during holding. *Maintaining at the proper temperature will present no food safety issue; long hot holding times can affect food quality.
8							Discard unused product.

Potato Mashed f/Inst Granules (Mashed Potatoes)



COOK METHOD	SERVING SIZE	ALLERGENS							
Make	1/2 Cup	Contains: Potatoes, AllergenMilk, AllergenSoy							
NUTRIENTS PER SERVING									
CALORIES	CARBOHYDRATES	PROTEIN	TOTAL FAT	CALCIUM	SODIUM				
110 kcal	24 g	3 g	1.5 g	20 mg	125 mg				

	INGREDIENTS	SERVINGS 25	SERVINGS 50	SERVINGS 75	SERVINGS 100	INGREDIENT PREP	PREPARATION STEP
1	Water, Tap	1 3/4 Qt	3 1/2 Qt	1 Gal 2 Cup	1 Gal 5 Cup	Boiled	WASH HANDS before beginning preparation. SANITIZE surfaces & equipment. Heat Water to boil.
2	Potato, Mashed Granules Milk Free	1 lb 8 Oz	3 lb	4 lb 8 Oz	6 lb		Add Potato Flakes. Stir constantly using wire whip.
	Margarine, Solids	1.5 Oz	2.5 Oz	4 Oz	5 Oz		Add Seasonings.
3	Salt, Iodized	1 tsp	2 tsp	1 Tbsp	1 Tbsp 1 tsp		
4							CCP Maintain >140F for only 4 hrs.
5							.CCP Cool: Product must reach 140F to 70F within 2 hrs and 70F to 40F within 4 hrs.
6							CCP Reheat: To internal temp of 165F held 15 sec within 1 hr - one time only.



COOK METHOD	SERVING SIZE	ALLERGENS
Steam	1/2 Cup	Contains: AllergenSoy, Celery, Garlic, Onion, Tomato, AllergenMilk, Carrots, Corn
		NUTRIENTS PER SERVING

CALORIES	CARBOHYDRATES	PROTEIN	TOTAL FAT	CALCIUM	SODIUM
40 kcal	4 g	3 g	2 g	125 mg	35 mg

	INGREDIENTS	SERVINGS 25	SERVINGS 50	SERVINGS 75	SERVINGS 100	PREPARATION STEP
1						WASH HANDS before beginning preparation & SANITIZE surfaces & equipment.
2	Greens, Mustard Frz	2 lb 8 Oz	5 lb	7 lb 8 Oz	10 lb	Steam Vegetables until tender.
	Greens, Turnip Frz	2 lb 8 Oz	5 lb	7 lb 8 Oz	10 lb	
	Margarine, Solids	1/4 Cup	1/2 Cup	3/4 Cup	1 Cup	Add Margarine and Seasonings.
3	Base, Vegetable Paste LS G-F	1 1/2 tsp	1 Tbsp	1 Tbsp 2 tsp	2 Tbsp	
4						CCP Maintain: Product held at >135F/57C Temperature should be taken every 2 hours during holding. *Maintaining at the proper temperature will present no food safety issue; long hot holding times can affect food quality.
5						CCP Cool: Product must reach 135F/57C to 70F/21C within 2 hrs and 70F/21C to 40F/4C within 4 hrs.
6						CCP Reheat: To internal temperature of 165F/74C held for at least 15 seconds.

Banana Whole Fresh (Banana)



SERVING SIZE	ALLERGENS
1 each	□Contains: Bananas

	NUTRIENTS PER SERVING										
CALORIES	CALORIES CARBOHYDRATES PROTEIN TOTAL FAT CALCIUM SODIUM										
100 kcal	26 g	2 g	0 g	10 mg	5 mg						

INGREDIENTS	SERVINGS 25	SERVINGS 50	SERVINGS 75	SERVINGS 100	PREPARATION STEP
1					WASH HANDS before beginning preparation & SANITIZE surfaces & equipment.
2					Portion according to serving size.
3					Discard unused product.



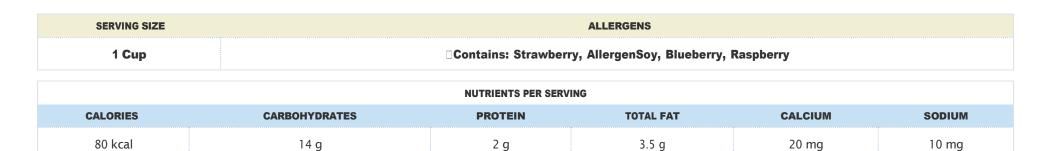


SER	VING SIZE		ALLERGENS				
8	fl. oz	Contains: AllergenMilk					
		NUTRIENTS PER SERVIN	G				
	CARROUVDRATES	PROTEIN	TOTAL EAT	CALCIUM	SODIUM		

CALORIES	CARBOHYDRATES	PROTEIN	TOTAL FAT	CALCIUM SODIUM	
100 kcal	13 g	9 g	2.5 g	350 mg	110 mg

	INGREDIENTS	SERVINGS 25	SERVINGS 50	SERVINGS 75	SERVINGS 100	PREPARATION STEP
1						WASH HANDS before beginning preparation & SANITIZE surfaces & equipment.
2						Portion according to serving size.
3						CCP Maintain <40F/4C.
4						Discard unused product.

Berries Mixed Fresh w/Whip Topping (Fresh Berries w/Whip Top



Health & Human Services

Be Legendary.

d

PT7

hons

	INGREDIENTS	SERVINGS 25	SERVINGS 50	SERVINGS 75	SERVINGS 100	PREPARATION STEP
1	Blueberries, Fresh	1 lb 14 Oz	3 lb 12 Oz	5 lb 10 Oz	7 lb 8 Oz	WASH HANDS before beginning preparation & SANITIZE surfaces & equipment.
2	Strawberries, Fresh	1 lb 14 Oz	3 lb 12 Oz	5 lb 10 Oz	7 lb 8 Oz	WASH ALL PRODUCE under cool, running water. Drain well. Wash blueberries the day of service. Do not prep in advance.
3	Raspberries, Red Fresh	1 lb 14 Oz	3 lb 12 Oz	5 lb 10 Oz	7 lb 8 Oz	Remove tops and hulls from strawberries and cut into quarters.
3	Topping, Whip Non-Dairy Bag Frz	12 Oz	1 lb 8 Oz	2 lb 3 Oz	2 lb 15 Oz	
4						Mix all berries together and portion into 4z tulip cups and top with a dollop of whipped cream on top.
5						CCP Maintain <40F/4C; discard unused product.

Chicken Salad Stuffed Tomato (Chicken Salad Stuffed Tomato)



	NUTRIENTS PER SERVING										
CALORIES	CALORIES CARBOHYDRATES PROTEIN TOTAL FAT CALCIUM SODIUM										
290 kcal	11 g	21 g	19 g	75 mg	210 mg						

	INGREDIENTS	SERVINGS 25	SERVINGS 50	SERVINGS 75	SERVINGS 100	INGREDIENT PREP	PREPARATION STEP
1	Tomato, Fresh	25 each	50 each	75 each	100 each		WASH HANDS before beginning preparation & SANITIZE surfaces & equipment. Prepare Chicken Salad per separate recipe.
	Lettuce, Green Leaf	1 lb 8 Oz	3 lb	4 lb 8 Oz	6 lb	Trimmed	Cut tomatoes into 8 wedges 3/4 of the way through from the core end leaving the bottom of the tomato intact. Gently open the wedges of the tomato to allow for the salad to be stuffed inside.
2	Cucumber, Fresh	1 lb 10 Oz	3 lb 4 Oz	4 lb 14 Oz	6 lb 8 Oz	Sliced 1/4" Halved	
	Carrot, Baby Whole Fresh	1 lb 12 Oz	3 lb 8 Oz	5 lb 4 Oz	7 lb		
3	Chicken Salad w/Egg & Celery	6 lb 4 Oz	12 lb 8 Oz	18 lb 12 Oz	25 lb		Arrange 1-2 lettuce leaves on plate as a base. Place a tomato in the center of the plate. Place 1 #8 scoop of Chicken Salad in center of tomato. Garnish with 1.5 oz. of carrots & 1.5 oz. of cucumber.
4							CCP Maintain <40F/4C.

Dakota Be Legendary. | Health & Human Services

Chicken Salad w/Egg & Celery (Chicken Salad)



COOK TEMP	COOK METHOD	SERVING SIZE	ALLERGENS								
0.0 °F	Chill	1/2 Cup	□Contains: AllergenSulphites, Lemon, AllergenEggs, Celery, AllergenSoy, Chicken, Citrus, Tomato								
			NUTRIENTS PER SERV	ING							
CALORI	CALORIES CARBOHYDRATES PROTEIN TOTAL FAT CALCIUM SODIUM										
190 kcal		2 g	15 g	14 g	20 mg	135 mg					

	INGREDIENTS	SERVINGS 25	SERVINGS 50	SERVINGS 75	SERVINGS 100	INGREDIENT PREP	PREPARATION STEP
1							WASH HANDS before beginning preparation & SANITIZE surfaces & equipment.
2	Egg Boiled Hard Whole RTS	5.26 each	10.53 each	15.79 each	21.05 each	Diced	Combine all ingredients. Toss well. *Chill in refrigerator. Maintain Eggs <40F.
	Mayonnaise, Bulk	1 1/4 Cup	2 1/2 Cup	3 3/4 Cup	1 1/4 Qt		
	Chicken, Meat Pulled Ckd	2 lb 9 Oz	5 lb 2 Oz	7 lb 11 Oz	10 lb 4 Oz		CCP Maintain <40F/4C; discard unused product.
	Celery, Fresh	14 Oz	1 lb 12 Oz	2 lb 10 Oz	3 lb 8 Oz	Diced	
3	Dressing, French Bulk	1/3 Cup	2/3 Cup	1 Cup	1 1/3 Cup		
3	Pepper, White	1/4 tsp	3/4 tsp	1 tsp	1 1/4 tsp		
	Juice, Lemon RTS	3 tsp	1 Tbsp 2 tsp	2 Tbsp 2 tsp	3 Tbsp 2 tsp		



SERVING SIZE	ALLERGENS
1 each	□Contains: AllergenWheat, Bananas, AllergenEggs, AllergenMilk, AllergenSoy

	NUTRIENTS PER SERVING											
CALORIES	CALORIES CARBOHYDRATES PROTEIN TOTAL FAT CALCIUM SODIUM											
180 kcal	31 g	3 g	6 g	20 mg	180 mg							

	INGREDIENTS	SERVINGS 25	SERVINGS 50	SERVINGS 75	SERVINGS 100	PREPARATION STEP
1						WASH HANDS before beginning preparation & SANITIZE surfaces & equipment.
2						Prepare product as per package instructions.
3						Portion according to serving size.
4						CCP Maintain <40F/4C.
5						Discard unused product.



SERVING SIZE	ALLERGENS					
8 fl. oz	Contains: AllergenMilk					
	NUTRIENTS PER SERVING					

CALORIES	CARBOHYDRATES	PROTEIN	TOTAL FAT	CALCIUM	SODIUM
100 kcal	13 g	9 g	2.5 g	350 mg	110 mg

	INGREDIENTS	SERVINGS 25	SERVINGS 50	SERVINGS 75	SERVINGS 100	PREPARATION STEP
1						WASH HANDS before beginning preparation & SANITIZE surfaces & equipment.
2						Portion according to serving size.
3						CCP Maintain <40F/4C.
4						Discard unused product.

Meatloaf No Sauce (Meatloaf)



COOK TIME	СООК ТЕМР	COOK-END TEMP	COOK METHOD	SERVING SIZE	ALLERGENS					
90 Min	325.0 °F	160 ° F	Bake	3 Oz	□Contains: Beef, Garlic, AllergenEggs, AllergenWheat, AllergenMilk, Onion					
NUTRIENTS PER SERVING										
CALO	CALORIES CARBOHYDRATES				EIN	TOTAL FAT	CALCIUM	SODIUM		
240 k	240 kcal 5 g		16 g		17 g	75 mg	160 mg			

	INGREDIENTS	SERVINGS 25	SERVINGS 50	SERVINGS 75	SERVINGS 100	INGREDIENT PREP	PREPARATION STEP
1							WASH HANDS before beginning preparation & SANITIZE surfaces & equipment.
	Onion, Yellow	1/4 Cup	1/2 Cup	3/4 Cup	1 Cup	Chopped Fine	Combine ingredients and mix on low speed until blended. Do not over mix.
	Bread White	6 slice	12 slice	18 slice	24 slice	Day-Old Cubes	1117.
	Beef, Ground 80-85/20-15 Raw	6 lb	12 lb	18 lb	24 lb		
2	Egg, Liquid Frz	1 Cup	2 Cup	3 Cup	1 Qt		
2	Milk, 2% Bulk	2 Cup	1 Qt	1 1/2 Qt	2 Qt		
	Salt, Iodized	1/2 tsp	l tsp	1 1/2 tsp	2 tsp		
	Pepper, Black Ground	l tsp	2 tsp	1 Tbsp	1 Tbsp 1 tsp		
	Garlic, Powder	1 tsp	2 tsp	1 Tbsp	1 Tbsp 1 tsp		

Meatloaf No Sauce (Meatloaf)



INGREDIENTS	SERVINGS	SERVINGS 50	SERVINGS 75	SERVINGS 100	INGREDIENT PREP	PREPARATION STEP
Paprika	l tsp	2 tsp	1 Tbsp	1 Tbsp 1 tsp		
Parsley, Dried	1/2 tsp	1 tsp	1 1/2 tsp	2 tsp		
3						Press mixture into loaf pans, or form loaves on 18x26" baking sheet 22" long and 4" wide. Chill until ready to cook.
4						For Ground Meat (Beef, Pork, Veal, Lamb) and Meat Mixtures: Cook to internal temp of 160F/71C held for 3 minutes.
5						Drain fat. Let stand a few minutes before slicing. Portion into 3 oz pieces.
6						CCP Maintain: Product held at >135F/57C Temperature should be taken every 2 hours during holding. *Maintaining at the proper temperature will present no food safety issue; long hot holding times can affect food quality.
7						CCP Cool: Product must reach 135F/57C to 70F/21C within 2 hrs and 70F/21C to 40F/4C within 4 hrs.
8				•		CCP Reheat: To internal temperature of 165F/74C held for at least 15 seconds.
9						Note: 2 cups frozen egg product = 10 shell eggs.

Potato Mashed f/Inst Granules (Mashed Potatoes)

24 g



125 mg

20 mg

COOK METHOD	SERVING SIZE	ALLERGENS								
Make	1/2 Cup	□Contains: Potatoes, AllergenMilk, AllergenSoy								
		NUTRIENTS PER SERVIN	G							
CALORIES	CARBOHYDRATES	PROTEIN	TOTAL FAT	CALCIUM	SODIUM					

3 g

1.5 g

	INGREDIENTS	SERVINGS 25	SERVINGS 50	SERVINGS 75	SERVINGS 100	INGREDIENT PREP	PREPARATION STEP
1	Water, Tap	1 3/4 Qt	3 1/2 Qt	1 Gal 2 Cup	1 Gal 5 Cup	Boiled	WASH HANDS before beginning preparation. SANITIZE surfaces & equipment. Heat Water to boil.
2	Potato, Mashed Granules Milk Free	1 lb 8 Oz	3 lb	4 lb 8 Oz	6 lb		Add Potato Flakes. Stir constantly using wire whip.
	Margarine, Solids	1.5 Oz	2.5 Oz	4 Oz	5 Oz		Add Seasonings.
3	Salt, Iodized	l tsp	2 tsp	1 Tbsp	1 Tbsp 1 tsp		
4							CCP Maintain >140F for only 4 hrs.
5							.CCP Cool: Product must reach 140F to 70F within 2 hrs and 70F to 40F within 4 hrs.
6							CCP Reheat: To internal temp of 165F held 15 sec within 1 hr - one time only.

110 kcal

Spinach & Kale Saute f/Fresh (Sauteed Greens & Garlic)



COOK TIME	COOK METHOD	SERVING SIZE		ALLERGENS	ALLERGENS			
15 Min	Saute	1/2 Cup		Contains: Garlic, Spinach				
		NUTRIENTS PER SERVI	١G					
CALORIES	CARBOHYDRATES	PROTEIN	TOTAL FAT	CALCIUM	SODIUM			
40 kcal	5 g	4 g	2 g	175 mg	220 mg			

	INGREDIENTS	SERVINGS 25	SERVINGS 50	SERVINGS 75	SERVINGS 100	INGREDIENT PREP	PREPARATION STEP
1							WASH HANDS before beginning preparation & SANITIZE surfaces & equipment.
	Oil, Vegetable	2 Tbsp	1/4 Cup	1/3 Cup	1/2 Cup		Saute Garlic, in Oil over medium heat. DO NOT brown.
2	Garlic, Whole Fresh	2 tsp	1 Tbsp 2 tsp	2 Tbsp 1 tsp	3 Tbsp	Minced	
	Spinach, Fresh	4 lb	8 lb	12 lb	16 lb	Chopped	Add Spinach & Kale; saute just until tender. Season with Salt & Pepper.
	Kale, Fresh	2 lb	4 lb	6 lb	8 lb	Chopped	
	Salt, Iodized	1 1/2 tsp	1 Tbsp	1 Tbsp 2 tsp	2 Tbsp		
	Pepper, Black Ground	l tsp	2 tsp	1 Tbsp	1 Tbsp 1 tsp		

Spinach & Kale Saute f/Fresh (Sauteed Greens & Garlic)



INGREDIENTS	SERVINGS 25	SERVINGS 50	SERVINGS 75	SERVINGS 100	INGREDIENT PREP	PREPARATION STEP
4						CCP Maintain: Product held at >135F/57C Temperature should be taken every 2 hours during holding. *Maintaining at the proper temperature will present no food safety issue; long hot holding times can affect food quality.
5						CCP Cool: Product must reach 135F/57C to 70F/21C within 2 hrs and 70F/21C to 40F/4C within 4 hrs.
6						CCP Reheat: To internal temperature of 165F/74C held for at least 15 seconds.



COOK MET	THOD S	ERVING SIZE	ALLERGENS			
Chill	I	1/2 Cup	□Contains: Strawberry			
		NUTRIENTS PER SERV	ING			
CALORIES	CARBOHYDRATES	PROTEIN	TOTAL FAT	CALCIUM	SODIUM	
40 kcal	40 kcal 10 g		0 g	30 mg	5 mg	

	INGREDIENTS	SERVINGS 25	SERVINGS 50	SERVINGS 75	SERVINGS 100	PREPARATION STEP
	Kiwi, Medium Fresh	15.63 each	31.25 each	46.88 each	62.5 each	WASH HANDS before beginning preparation. SANITIZE surfaces & equipment. Wash Strawberries and drain. Remove stem. Slice Strawberries. Peel and slice Kiwi. Combine fruit to
1	Strawberries, Fresh	1 1/2 Qt	3 1/8 Qt	1 Gal 1 Cup	1 Gal 4 Cup	serve.
2	•					CCP - Maintain <40F.



COOK METHOD	SERVING SIZE	ALLERGENS
Boil	2 fl. oz	Contains: AllergenWheat, AllergenSoy, AllergenMilk
	:	

NUTRIENTS PER SERVING								
CALORIES CARBOHYDRATES PROTEIN TOTAL FAT CALCIUM SODIUM								
20 kcal	4 g	lg	0.5 g	10 mg	300 mg			

	INGREDIENTS	SERVINGS 25	SERVINGS 50	SERVINGS 75	SERVINGS 100	PREPARATION STEP
1						WASH HANDS before beginning preparation & SANITIZE surfaces & equipment.
2	Gravy Mix, Brown Dry	5.5 Oz	11 Oz	1 lb 0 Oz	1 lb 6 Oz	Follow package directions for preparation. Heat until product reaches 165F/74C held for 15 sec.
2	Water, Tap	1 1/2 Qt	3 1/8 Qt	1 Gal 1 Cup	1 Gal 4 Cup	
3						CCP Maintain: Product held at >135F/57C Temperature should be taken every 2 hours during holding. *Maintaining at the proper temperature will present no food safety issue; long hot holding times can affect food quality.
4						CCP Cool: Product must reach 135F/57C to 70F/21C within 2 hrs and 70F/21C to 40F/4C within 4 hrs.
5						CCP Reheat: To internal temperature of 165F/74C held for at least 15 seconds.



SER	VING SIZE	ALLERGENS					
8	fl. oz	Contains: AllergenMilk					
NUTRIENTS PER SERVING							
	CARROUVDRATES	PROTEIN	TOTAL EAT	CALCIUM	SODIUM		

CALORIES	CARBOHYDRATES PROTEIN		TOTAL FAT	CALCIUM	SODIUM
100 kcal	13 g	9 g	2.5 g	350 mg	110 mg

	INGREDIENTS	SERVINGS 25	SERVINGS 50	SERVINGS 75	SERVINGS 100	PREPARATION STEP
1						WASH HANDS before beginning preparation & SANITIZE surfaces & equipment.
2						Portion according to serving size.
3						CCP Maintain <40F/4C.
4						Discard unused product.



MEAL PATTERNS

Standard meal patterns have been provided as a guide showing food components, serving sizes and minimum servings per meal needed to meet general nutritional guidelines for Older Americans.

If an adjustment is made to a meal, it is important to make sure all components in the standard meal pattern are served. Appropriate substitutions for food components can be found on the substitution lists.



Health & Human Services



Standard Breakfast Meal Pattern

Food components	Serving Size	Minimum Servings per meal
Milk, fluid: Low-fat (1%) or fat-free milk, unflavored or flavored	8 fl oz	1 serving
Meat/meat alternates		
Lean meat, poultry, or fish	1 oz	1 serving
Cheese	1 oz	
Cottage cheese	¼ cup	
Egg, large	1 each	
Cooked dry beans or peas	¼ cup	
Peanut butter, soy nut butter, or other nut or seed butters	2 TBSP	
Yogurt or soy yogurt, plain or flavored	4 oz or	
	½ cup	
Fruit (Fresh or packed in juice)	¹ ⁄ ₂ c or 1 small piece	1 serving
Grains	1 oz	2 servings
Whole grain rich (WGR) or enriched bread or bread product, e.g., biscuit, roll, or muffin	1 slice bread= 1oz 1 small roll= 1oz	
WGR, enriched or fortified cooked breakfast cereal	½ cup	
WGR, enriched, or fortified ready-to-eat (RTE) breakfast cereal (dry, cold)	1 cup	

Based on USDA Child and Adult Care Food Program 2022



Health & Human Services




Standard Lunch and Supper Meal Pattern

Food Components	Serving Size	Minimum servings per meal
Milk, fluid: Low-fat (1%) or fat-free milk, unflavored or flavored	8 fl oz	1 serving
Meat/meat alternates Lean meat, poultry, or fish	3 oz	1 serving
Tofu, soy products,	3 oz	
Cheese	2 oz	
Cottage cheese	3/4 cup	
Egg, large	1 each	
Cooked dry beans or peas	³ ∕₄ cup	
Peanut butter, soy nut butter, or other nut or seed butters	4 TBSP	
Peanuts, soy nuts, tree nuts, or seeds	1 1/2 oz	
Yogurt or soy yogurt, plain or	8 oz or	
flavored	1 cup	
Vegetables	½ cup	2 servings
Fruits	½ cup or 1 small piece	1 serving
Grains	1 oz	2 servings
Whole grain rich (WGR) or enriched bread or bread product, e.g., biscuit, roll, or muffin	1 slice bread or 1 small roll	
WGR, pasta or rice	½ cup pasta ½ cup rice	



Health & Human Services





CARBOHYDRATE CONTENT

An outline of the typical carbohydrate content of meals has been provided as a resource to answer potential participant questions related to the amount of carbohydrate in the meals served. The amount of carbohydrates per serving is based on the typical meal patterns used for menu planning. Participants who are diabetic may ask for this information. The charts provided include food components, serving sizes, and grams of carbohydrate per serving.




Carbohydrate Conte 15g= 1 Carbohydrat		
Food components	Serving Size	Carbohydrates per serving
Milk: Low-fat (1%) or fat-free milk, unflavored or flavor	8 fl oz	15 g
Meat/meat alternates Lean meat, poultry, or fish	1 oz	None
Cheese	1 oz	
Cottage cheese	1 oz	
Egg, large	1 each	
Cooked dry beans or peas	N/A	
Peanut butter, soy nut butter, or other nut or seed butters	4 TBSP	
Yogurt or soy yogurt, plain or flavored, unsweetened or sweetened	1 c	
Fruit (Fresh or juice packed)	1∕₂ c or 1 small piece	15 g
Grains	2 oz served each meal	30 g
Whole grain rich (WGR) or enriched bread or bread product, e.g., biscuit, roll, or muffin	1 slice bread= 1oz 1 small roll= 1oz	
WGR, enriched or fortified cooked breakfast cereal	1/2c cooked cereal = 1oz	
WGR, enriched, or fortified ready-to-eat (RTE) breakfast cereal (dry, cold)	1 c= 1 oz	
Total Per Meal (average)		60 g= 4 Exchanges



Carbohydrate Content Lui		
15g= 1 Carbohydrate Food Components	Serving Size	Carbohydrate s per serving
Milk, fluid: Low-fat (1%) or fat-free milk, unflavored or flavored	8 fl oz	15g
Meat/meat alternates Lean meat, poultry, or fish	3 oz	None
Cheese	3 oz	
Cottage cheese	³∕4 C	
Egg, large	2 each	
Cooked dry beans or peas	½ C	
Peanut butter, soy nut butter, or other nut or seed butters	4 TBSP	
Yogurt or soy yogurt, plain or flavored, unsweetened or sweetened	1 c	
Vegetables	¹⁄₂ C	5g
Fruits (Fresh or juice packed)	¹ ∕₂ c or 1 small piece	15g
Grains	2 oz served each meal	30g
WGR or enriched bread or bread product, e.g., biscuit, roll, or muffin	1 slice bread= 1 oz 1 small roll= 1 oz	
WGR, pasta or rice	¹ / ₂ c pasta= 1 oz	
Total Per Meal (average)	½ c rice= 1 oz	65g= 4 Exchanges





MILK ALTERNATIVES

Milk or milk alternatives are required to meet nutritional needs of older adults as outlined in the Dietary Guidelines for Americans 2020-2025 and to meet Dietary Reference Intakes (DRIs). This reference is provided to clarify food items and serving sizes that meet the dairy requirement.



MILK ALTERNATIVES

The daily dairy recommendation for Older Americans is 3 cups of Dairy (or equivalent). Below is a list of 1 cup dairy equivalents. Reduced fat or low-fat choices are recommended.


Fortified soy milk and yogurt with added calcium, vitamin A, and vitamin D are a part of the Dairy Group. This is because their nutritional content is like dairy milk and yogurt.

Other products sold as "milks" but made from plants like almond, rice, coconut, oat, and hemp "milks" may have calcium. But they are not a part of the Dairy Group because their nutrition content is not like dairy milk and fortified soy milk

Amo	ount that Counts as 1 Serving ir	n the Dairy Group
MILK	Milk, (1%-2%), white and flavored	8oz
	Milk, (skim), white and flavored	8oz
	Milk, (whole), white and flavored	8oz
	Buttermilk, low-fat	8oz
	Evaporated Milk	4oz
	Soy Milk, Calcium Fortified	8oz
	Dry Milk, Reconstituted	8oz
	Lactose Free Milk	8oz
YOGURT	Yogurt, plain, nonfat	8oz
	Yogurt, plain, low-fat	8oz
	Yogurt, soy, plain	8oz
	Yogurt, Greek, plain, low-fat	8oz
	Yogurt, Greek, plain, nonfat	8oz
CHEESE	Hard cheese (cheddar, mozzarella, swiss, parmesan)	1 ½ oz
	Shredded Cheese	1/3 cup
	Processed Cheese (American)	1 oz
	Ricotta Cheese	½ cup
	Cottage Cheese	2 cups
OTHER	Kefir, plain, low-fat	1 cup







Substitution lists are intended to be used in the case where menu adjustments are needed for specific items based on short term product outages or production changes.



Substitution lists are intended to be used in the case where menu adjustments are needed for specific items based on short term product outages or production changes.

To ensure substitutions are appropriate and meet the nutritional needs of participants served please follow these general guidelines:

- Milk should be low-fat (1%) or fat-free, unflavored is recommended.
- Vegetable servings include fresh, frozen, canned, rehydrated, or pasteurized 100 percent full-strength vegetable juice.
- The sodium content of vegetables can be reduced by serving fresh, frozen or no added salt products.
- A serving of cooked vegetables must be drained.
- Serving a variety of colors of vegetables throughout the week increases the nutritional value of meals served.
- Fruit Juice must be 100% juice to count as a fruit serving.
- Canned fruit is recommended purchased in extra light syrup. Light syrup, water or juice are also acceptable.
- The choice of fruit served should be adjusted based on service delivery style. For home delivered meals whole fruits may be preferred over fruits such as apple slices.
- Grain substitutions should be Whole Grain Rich products (whole grains, enriched grains, bran, and germ).
- Low sugar cereals should be used.
- Low sodium, low fat meat choices are recommended.
- Salads should be made with dark green lettuce selections such as romaine, kale, spinach, and spring mix.
- Salad dressing should be reduced calorie.
- Substitutions should be similar cooking methods. For example, substituting chicken for beef in a BBQ recipe is an acceptable substitution. Substituting scalloped potatoes for rosemary potatoes is not an acceptable substitution because the scalloped potatoes are much higher in fat, calories, and sodium.





BREADS AND STARCHES:

1oz serving.

Please note meal pattern requires 2oz per meal to meet requirements.

WG= Whole Grain Rich

Food Item	1oz Serving
Whole Wheat Bread	1 slice
Rye Bread	1 slice
Oatmeal Bread	1 slice
Raisin Bread	1 slice
Pumpernickel Bread	1 slice
WG Bagel	½ each
WG English Muffin	½ each
WG Hot Dog Bun	½ each
WG Hamburger Bun	½ each
WG Pita 6 inch	1 each
WG Tortilla 6 inch	1 each
WG Roll, small	1 each
WG Breadsticks	1 each
Graham Crackers 2-1/2" square	3 each
Animal Crackers	8 each
WG soda crackers	6 each
WG cooked cereal	½ cup
WG cold cereal	1 cup
WG granola	1/4 cup
WG Biscuit 2 1/2 inch	1 each
WG Muffin, small 1oz	1 each
WG Pancake 4 inch	2 each
WG Waffle, 4 1/2 inch	1 each
Cornbread 2 inch	1 each
Granola Bar	1 each
WG Cooked Pasta	1/2 cup
WG Cooked Rice	1/2 cup





MEAT AND MEAT ALTERNATES:

Please note lunch meal pattern requires 3oz per meal.

Breakfast pattern requires 1oz per meal to meet requirements.

Food Item	Serving Size
Round Steak	3oz
Sirloin	3oz
Flank Steak	3oz
Beef Tenderloin	3oz
Ground Beef (90 to 95% recommended)	3oz
Chipped Beef	3oz
Pork (tenderloin, roast, chops, cutlets)	3oz
Ground Turkey	3oz
Ground Chicken	3oz
Fresh or Frozen Fish	3oz
Tuna or Salmon (canned in water)	3oz
Crab, Lobster, Scallops, Shrimp, Clams	3oz
Cottage Cheese (reduced sodium recommended)	½ cup
Reduced sodium turkey or chicken sausage	3oz
Reduced sodium bacon or turkey bacon	3oz
Chicken (baked, broiled, roasted without skin)	3oz
Turkey (baked, broiled, roasted without skin)	3oz
Reduced sodium lunchmeat	3oz
Egg substitute	3oz
Egg	3 each
Mozzarella Cheese	3oz
Liver (serve rarely due to high cholesterol item)	3oz
Tofu	4oz
Peanut Butter	4 TBSP



VEGETABLES

Standard Serving Size: 1/2 cup cooked 1/2 cup juice 1 cup raw

Food Item	Good Source Vitamin A	Good Source Vitamin C
Asparagus		
Beans (green, wax, Italian)		
Beats		
Broccoli	Х	Х
Brussels Sprouts		Х
Cooked Cabbage		
Carrots	Х	
Cauliflower		Х
Egg Plant		
Potatoes		
Yams/Sweet Potatoes	X	
Pumpkin	X	Х
Red Peppers	Х	Х
Collard Greens	Х	
Mustard Greens	Х	
Turnip Greens	Х	Х
Cooked Mushrooms		
Okra		
Onions		
Pea Pods		
Green Peppers		Х
Rutabaga		
Spinach (1/2c cooked, 1c	X	Х
raw)		
Summer Squash	Х	Х
Tomato (One Large)		Х
Reduced Sodium Tomato		Х
Juice		
Turnip		
Water Chestnuts		
Zucchini (1/2c cooked, 1c		
raw)		
Raw Cabbage		X
Celery		Λ
Cucumber	V	Y
Dark Green Lettuce	Х	Х
(Romaine, field greens)		





FRUITS

Canned fruit is recommended to be purchased in juice, or extra light syrup.

Light syrup and water are also acceptable.

Food Item- Fresh, Frozen or Canned	Serving Size	Good Source Vitamin A	Good Source Vitamin C
Apple, Raw, 2-inch diameter	1 each		
Applesauce	½ cup		
Apricots, Raw, Medium	4 each	Х	
Apricots, Canned	1 ¹ / ₂ cup or 4 halves	Х	
Banana, 9 inches long	½ each		
Blackberries, Raw	¾ cup		Х
Blueberries, Raw	¾ cup		
Cantaloupe, Cubes	1 cup	Х	Х
Cherries, Large Raw	12 each		
Cherries, Canned	½ cup		
Fruit Cocktail, Canned	½ cup		
Grapefruit, Medium	½ each		Х
Grapefruit, Canned	³ ⁄ ₄ cup		Х
Grapes, Small	15 each		
Honeydew Melon, Cubes	1 cup		Х
Kiwi, Large	1 each		
Mandarin Oranges	½ cup		
Mango, Small	½ each	Х	
Nectarine, 1 1/2 inch	1 each		Х
Orange, 2 1/2 inch	1 each		Х
Рарауа	1 cup		Х
Peaches, Raw	1 each or ³ / ₄ cup	Х	
Peaches, Canned	½ cup or 2 halves	Х	
Pear, Raw, small	1 each		
Pear, Canned	½ cup or 2 halves		
Pineapple, Raw	³ ⁄ ₄ cup		Х
Pineapple, Canned	1/2 cup		Х
Plum, Raw 2 inch	2 each		






FRUITS

Fruit juice must be 100% juice to meet requirements.

Food Item- Fresh, Frozen or Canned	Serving Size	Good Source Vitamin A	Good Source Vitamin C
Raspberries, Raw	1 cup		Х
Strawberries, Raw Whole	1 cup		Х
Tangerine, 2 1/2 in	2 each		Х
Watermelon Cubes	1 cup		
Food Item- Juice	Serving Size	Good Source Vitamin A	Good Source Vitamin C
Apple Juice	½ cup		
Apple Cider	½ cup		
Cranberry Juice Cocktail	1/3 cup		
Grapefruit Juice	½ cup		Х
Grape Juice	1/3 cup		
Orange Juice	½ cup		Х
Pineapple Juice	½ cup		Х
Prune Juice	1/3 cup		
Food Item- Dried Fruit	Serving Size	Good Source Vitamin A	Good Source Vitamin C
Apple Rings	4 each		
Apricot, Halves	7 each		
Dates, Medium	10 each		
Figs	10 each		
Prunes, Medium	3 each		
Raisins	2 TBSP		





PRODUCTION GUIDES

Production guides are intended as a resource to help staff cooking and serving to produce and serve foods in portion sizes to meet the menu requirements.



Production Guides

GUIDE TO BAKING PAN YIELDS

PAN	SIZE	YIELD	CUT	USED FOR
Full Sheet	18 x 26 x 1	80 - 2 x 2-1/2" pieces	8 x 10	Cakes, bar cookies, oven baking
or Cake Pan	18 x 26 x 2	(5lb. cake mix)		
Half Sheet	18 x 13 x 1	40 - 2 x 2-1/2" pieces	8 x 5	Cakes, bar cookies, oven baking
Baking Pan	13-1/2 x 23 x 2	50 - 2 x 2-1/2" pieces	10 x 5	Cakes, gelatin
Baking Pan	11 x 16 x 2	32 - 2 x 2-1/2" pieces	4 x 8	Cakes, gelatin
Loaf Pan	4 x 5 x 2-1/2	10 - 1/2-inch pieces	10	Baked pureed items, quick breads
Loaf Pan	16 x 5 x 4	10 - 1/2-inch pieces	16	Angel food cake, meatloaf, quick breads
Prepared Entrées	96 oz	16 - 6 oz portions	4 x 4	Prepared entrée items



Production Guides

	1	1				
SPOODLE SIZE	LADLE SIZE	SCOOP SIZE	APPROX.NO. SERVINGS PER QUART	PART OF CUP	NO. OF OUNCES	COMMON USE
						Soups, casseroles, creamed
6 oz.	6 oz.	No. 6	6	3/4	6 oz.	dishes
4 oz.	4 oz.	No. 8	8	1/2	4 oz.	Mashed potatoes, vegetables, fruits, dressings, potatoes, starches, pureed meat with bread
						Sandwich fillings. Pureed egg
N/A	N/A	No. 10	10	2/5	3-1/2 oz.	and toast
3 oz.	N/A	No. 12	12	1/3	3 oz.	Salads
2 oz.	2 oz.	No. 16	16	1/4	2 oz.	Meat balls, drop biscuits, muffins, cupcakes
N/A	N/A	No. 20	20	1/5	1-3/4 oz.	Sauces, cookies, drop biscuits
N/A	N/A	No. 24	24	1/8	1-1/2 oz.	Toppings, cookies, drop biscuits
N/A	1 oz.	No. 30	30	2 Tbs.	1 oz.	Gravy, salad dressings, sauces, cookies, toppings
N/A	N/A	No. 40	40	1 Tbs.	1/2 oz.	Cookies, toppings, salad dressings, cranberry sauce

GUIDE TO PORTION CONTROL EQUIPMENT




Production Guides

GUIDE TO CAN SIZES

Can Size (Industry term)	Approximate net weight or fluid measure	Approximate cups per can	Number of portions	Principal products
No. 10	6lb-7 lb. 5 oz	12 - 13	25	Institutional size for fruits, vegetables
No. 5 Squat	4 lb-4-1/4 lb.	8	16 - 20	Institutional size for canned fish, sweet potatoes
No. 3 Cyl	46 Fl oz or 51 oz	5-1/4	10 - 12	Fruit and vegetable juices, condensed soups
No. 2-1/2	26 - 30 oz	3-1/2	5 - 7	Fruits, some vegetables
No. 2	18 Fl oz or 20 oz	2-1/2	5	Juices, fruits, ready-to-serve soups
No. 303	1 lb.	2	4	Fruits, vegetables, ready-to- serve soups
No. 300	14 - 16 oz	1-3/4	3 - 4	Some fruits and meat products
No. 1	10-1/2 - 12 oz	1-1/4	2 - 3	Condensed soups
8 oz	8 oz	1	2	Ready-to-serve soups, fruits, vegetables





NOTES



Dakota Health & Human Services	

Notes:	
	<u>.</u>
	·····
	Dakota Health & Human Services dietary Be Legendary.

Notes:			
	NORTH	4	
	Dakota Health & Human Services Be Legendary.	dietary	