

NORTH DAKOTA AGING SERVICES LUNCH MENUS January 2024





Table of Contents

INTRODUCTION	3
MENU OVERVIEW	4
MENU BEST PRACTICE GUIDE	5
PRINTING RECOMMENDATIONS	6
MENU PACKET	7
WEEKATA GLANCE	8
RECIPES PER MENU ORDER	13
NUTRIENT ANALYSISMONTHLY NUTRIENT ANALYSIS	
DAILY NUTRIENT ANALYSIS	279
ALTERNATE MEALS AND RECIPES	304
FALL WINTER ALTERNATE MEALS	305
FALL WINTER ALTERNATE MEAL RECIPES	30
SPRING SUMMER ALTERNATE MEALS	39
SPRING SUMMERALTERNATE MEAL RECIPES	394
<u>APPENDICIES</u>	
MEAL PATTERNS	483
CARBOHYDRATE CONTENT	486
MILK ALTERNATIVES	489
SUBSTITUTION LISTS	491
PRODUCTION GUIDES	498

PLEASE NOTE THAT ALL RECIPES PAGES HAVE THEIR OWN NUMBERING





INTRODUCTION

This menu resource was developed by Dietary Solutions for the North Dakota Department of Health and Human Services, Adult and Aging Services Section under guidelines established by the Older Americans Act (OAA) Nutrition Programs. These menus are designed to be utilized by congregate and home-delivered nutrition program providers to support the goal of reducing hunger and food insecurity, promoting socialization, promoting health and well-being, and delaying adverse health conditions.

Meals approved for this menu provide at least one-third of the recommended Dietary Reference Intakes established by the Food and Nutrition Board of the Institute of Medicine of the National Academy of Sciences and adhere to the 2020-2025 Dietary Guidelines for Americans, issued by the Secretaries of the Departments of Health and Human Services and Agriculture. Adhering to these criteria ensures the meals provided promote good health and meet nutritional needs of the older adults served. Meals are planned to offer a greater variety of vegetables and fruit, whole grains, lean meats/meat alternatives, and low-fat and fat-free dairy while minimizing added sugar and saturated fat. These menus have been created and approved by registered dietitians. Computer-based nutrient analysis has been used to ensure these menus meet nutrient requirements.

These menus are designed to honor preferences of the participants based on feedback solicited from both home-based and congregate meal recipients. Menus are intended to meet ethnic, cultural and food preferences of participants with a focus on the younger 60 plus American while allowing choice in meals served.

Providing healthy meals that are enjoyed and well accepted by the population served are key components of safe and productive living for the Older Americans we serve.

We welcome any feedback including questions, concerns or additional menu and recipe related needs. Contact NDsupport@dietarysolutions.net if we can assist in any way.







MENU OVERVIEW

These menus are based on the 2020-2025 Dietary Guidelines for Americans and Older Americans Act nutrition requirements. Each meal is designed to provide the required 1/3 of the Dietary Reference Intakes (DRIs). This guide details best practices for food purchasing and preparation to ensure the guidelines are met.



Menus Best Practice Guide

Sta	indard Meal Patterns
ALL MEALS HAVE B	EEN EVALUATED NUTRITIONALLY AND MEET NTS OF OAA NUTRITION GUIDELINES
Meals may be re-o	ordered as desired throughout the menu cycles
Substitutions must be a l	ike for like item (ex 1oz WG bread for 1oz WG pasta)
	ntly. If you choose to provide a small dessert on occasion it is an
-	the nutritional requirements for a reimbursable meal
·	Beverages
All meals should offer	8oz milk- to be low-fat (1%) or fat free unflavored
	8oz Coffee or Tea
	8oz Water
Breakfast to include	4oz 100% juice
	Fruits
Canned	Purchase in water or juice (preferred), extra light syrup, or light syrup
Fresh	Fresh fruit may be substituted in place of canned fruit, whole fruit may be used in place of sliced or cubed fruit
Blends	Fruit cups may be substituted for single fruit (Fresh or canned)
	Vegetables
Canned	Purchase with no added salt
Fresh	Local and seasonal fresh vegetables are preferred and may be used in place of canned or frozen
Frozen	Preferred over canned
Blends	Vegetable blends may be substituted for single vegetable or for another vegetable blend
Salads	Should be made with dark green lettuce selections such as romain, kale, spinach and spring mix. Reduced calorie dressings are preferred
	Grains
Portion size	2oz whole grain serving per meal
Products	Bread, cereal, and pasta served should be whole grain
	Desserts may not be counted toward a grain serving
	Meats
Product	Purchase whole muscle or low-fat products
	Purchase low sodium processed meat (ex ham, bacon)
Portion Size	3oz serving size once cooked; may serve over 3oz if needed (example: 4oz chicken breast)
	Condiments
Dressings	Serve reduced calorie
Ketchup, Mustard, etc.	Industry standard products recommended
Mayo, sour cream	Reduced fat is recommended





PRINTING RECOMMENDATIONS


This menu document has been put together in a way that eliminates the need for reprinting standard guidelines and resources.

It is recommended that the introduction, menu overview, and menu packet are printed with each menu. This will provide the week at a glance menu, recipes, and nutritional analysis for the menu to be used by staff preparing and serving the menus.

The alternative menu and appendices should be printed at least once and our recommendation is these are kept in one menu manual for staff use at each location. These items will not change with each new menu distributed. This will eliminate the need to print these sections with each new menu.







MENU PACKET

The Menu Packet contains menus, recipes, and nutrient analysis for the menu. Each meal is planned to meet 1/3 of the DRI's and follow guidelines set by the 2020-2025 Dietary Guidelines for Americans.

The menus and recipes should be printed and used by staff preparing and serving the meals.





Month Menu January 2024 - Week 1 Diet: Regular / Texture: Regular

MONDAY	TUESDAY	WEDNESDAY	THURSDAY	FRIDAY	
PROVIDER CHOICE	<u>'</u>	LUNCH	<u>'</u>	<u> </u>	
Herbed Pork Loin	3 Oz Beef Stuffed Pepper	1 pepper Coleslaw	1/2 Cup Hamburger on Bun	1 each House Salad	1 Cup
Sauerkraut	1/2 Cup Parslied Potatoes	1/2 Cup Cornflake Catfish	3 Oz Sweet Potato Fries	1/2 Cup Seafood Pasta Primavera	1 Cup
Parslied Carrots	1/2 Cup Green Beans & Pimento	1/2 Cup Calico Corn	1/2 Cup California Blend Vegetables	1/2 Cup Seasoned Green Peas	1/2 Cup
Company Potatoes	1/2 Cup Wheat Bread	1 slice Hushpuppies	2 each Lettuce Tomato Onion	1 each Whole Grain Breadstick	1 each
Soft Bake Pretzel	1 each Soft Margarine Cup	1 each Soft Margarine Cup	1 each Ketchup Mustard Lite Mayo	1 serv Choice of Dressing	1 each
Soft Margarine Cup	1 each Cranberry Peaches	1/2 Cup Banana	1 each Soft Margarine Cup	1 each Soft Margarine Cup	1 each
Pear Crisp	1/2 Cup 1% Milk	8 fl. oz 1% Milk	8 fl. oz Ginger Baked Pears with Spiced	Strawberry Applesauce	1/2 Cup
1% Milk	8 fl. oz		Whip	1/2 Cup 1% Milk	8 fl. oz
			1% Milk	8 fl. oz	

11 Dec 2023 | 7:35 PM Page 2 of 6

^{*}Meals labeled as "Provider Choice" are intended to be served on a one time per month basis. Only one labeled meal may be used per month as they vary from the standard nutritional requirements.

^{*}Meals >/=1400mg Sodium are considered "Provider Choice"

Month Menu January 2024 - Week 2 Diet: Regular / Texture: Regular

			Solutions		
MONDAY	TUESDAY	WEDNESDAY	THURSDAY	FRIDAY	
		LUNCH			
Roast Turkey	3 Oz Chicken Tortilla Soup	6 fl. oz BBQ Chicken Breast	3 Oz Beef Stir Fry	1 Cup Carnitas	2 each
Poultry Gravy	2 fl. oz Beef Taco Salad	1 each Harvest Hash	1/2 Cup Brown Rice Pilaf	1 #8 sc. Ranchero Beans	1/2 Cup
Glazed Sweet Potatoes	1/2 Cup Tortilla Chips	1 Oz Seasoned Kale	1/2 Cup Oriental Mix Vegetables	1/2 Cup Peppers & Onions	1/2 Cup
Sage Bread Dressing	1/4 Cup Soft Margarine Cup	1 each Wheat Bread	2 slice Wheat Dinner Roll	1 each Shredded Lettuce Garnish	1/4 Cup
Brussels Sprouts	1/2 Cup Oranges & Pineapple	1/2 Cup Soft Margarine Cup	1 each Soft Margarine Cup	1 each Pico de Gallo	1 #12 sc.
Wheat Bread	1 slice 1% Milk	8 fl. oz Spiced Peaches	1/2 Cup Orange Pineapple Gelatin	1 (2x3) Soft Margarine Cup	1 each
Soft Margarine Cup	1 each	1% Milk	8 fl. oz 1% Milk	8 fl. oz Cinnamon Pears	1/2 Cup
Strawberry & Pineapple	1/2 Cup			1% Milk	8 fl. oz
1% Milk	8 fl. oz				

11 Dec 2023 | 7:35 PM Page 3 of 6

Month Menu January 2024 - Week 3 Diet: Regular / Texture: Regular / Te

			Solutions		
MONDAY	TUESDAY	WEDNESDAY	THURSDAY	FRIDAY	
	·	LUNCH	<u>'</u>	·	
Chicken Lasagna	1 (3x4) Tuna Noodle Casserole	1 Cup Porcupine Meatballs	3 each Chicken a la Mourtarde	3 Oz Spaghetti & Meat Sauce	1 Cup
Zucchini Parmesan	1 Cup Savory Carrots	1/2 Cup Mashed Potatoes	1/2 Cup Baked Sweet Potato	1 whole Green Beans	1 Cup
Garlic Whole Grain Breadstick	1 each Potato Roll	1 each Prince Edward Vegetable Blend	1/2 Cup Seasoned Green Peas	1/2 Cup Whole Grain Breadstick	1 each
Soft Margarine Cup	1 each Soft Margarine Cup	1 each Wheat Bread	2 slice Wheat Bread	2 slice Parmesan Cheese	1 each
Chilled Peaches	1/2 Cup Cinnamon Applesauce	1/2 Cup Soft Margarine Cup	1 each Soft Margarine Cup	1 each Soft Margarine Cup	1 each
1% Milk	8 fl. oz 1% Milk	8 fl. oz Heavenly Hash	1/2 Cup Chilled Pineapple	1/2 Cup Apple Whole Fresh	1 each
		1% Milk	8 fl. oz 1% Milk	8 fl. oz 1% Milk	8 fl. oz

11 Dec 2023 | 7:35 PM Page 4 of 6

Month Menu January 2024 - Week 4 Diet: Regular / Texture: Regular

			Solutions		
MONDAY	TUESDAY	WEDNESDAY	THURSDAY	FRIDAY	
	·	LUNCH	·	·	
Turkey & Dumplings	1 Cup Swiss Steak	3 Oz House Salad	1 Cup Ginger Apple Pork	3 Oz Fish Tacos	2 each
Mashed Potatoes	1/2 Cup Buttered Red Potatoes	1/2 Cup Orange Chicken	3 Oz Roasted Red Potatoes	1/2 Cup Spanish Rice	1/2 Cup
Parslied Carrots	1/2 Cup Lemon Asparagus	1/2 Cup White & Wild Rice Blend	1/2 Cup Seasoned Zucchini	1/2 Cup Corn Cobbette	1 each
Wheat Bread	1 slice Wheat Bread	2 slice Oriental Blend Vegetables	1/2 Cup Wheat Dinner Roll	1 each Pico de Gallo	1 #12 sc.
Soft Margarine Cup	1 each Soft Margarine Cup	1 each Whole Grain Breadstick	1 each Soft Margarine Cup	1 each Shredded Lettuce Garnish	1/4 Cup
Chilled Pears	1/2 Cup Fresh Fruit Salad	1/2 Cup Choice of Dressing	1 each Strawberry Fruit Cup	1/2 Cup Soft Margarine Cup	1 each
1% Milk	8 fl. oz 1% Milk	8 fl. oz Soft Margarine Cup	1 each 1% Milk	8 fl. oz Orange Sections	1/2 Cup
		Pineapple Angel Cake	1 each	1% Milk	8 fl. oz
		1% Milk	8 fl. oz		

11 Dec 2023 | 7:35 PM Page 5 of 6

Month Menu January 2024 - Week 5 Diet: Regular / Texture: Regular

			bolutions		
MONDAY	TUESDAY	WEDNESDAY	THURSDAY	FRIDAY	
	<u> </u>	LUNCH	<u> </u>	·	
Italian Beef Sandwich	1 each French Chicken	3 Oz Breaded Eggplant	2 each Salisbury Steak & Gravy	3 Oz Pork Wings	1 each
Paprika Potatoes	1/2 Cup Macaroni & Cheese	1/2 Cup Angel Pasta/Marinara	1/2 Cup Mashed Potatoes	1/2 Cup Au Gratin Potatoes	1/2 Cup
Creole Green Beans	1/2 Cup Italian Mix Vegetables	1 Cup Spinach with Garlic Butter	1/2 Cup Winter Blend Vegetables	1/2 Cup Seasoned Snow Peas	1/2 Cup
Cinnamon Applesauce	1/2 Cup Wheat Dinner Roll	1 each Whole Grain Breadstick	1 each Wheat Bread	2 slice Roll Ciabatta Whole Wheat	1 (4x4)
Soft Margarine Cup	1 each Soft Margarine Cup	1 each Soft Margarine Cup	1 each Soft Margarine Cup	1 each Soft Margarine Cup	1 each
1% Milk	8 fl. oz Poached Pears	1/2 Cup Fruit Cocktail & Yogurt	1 Cup Cherry Fruit Salad	1/2 Cup Cinnamon Bananas	1/2 Cup
	1% Milk	8 fl. oz 1% Milk	8 fl. oz 1% Milk	8 fl. oz 1% Milk	8 fl. oz

11 Dec 2023 | 7:35 PM Page 6 of 6

RECIPES



Please note that minor recipe adjustments may need to be made to accommodate individual site production and operational needs. Recipe instructions do not account for flash freezing and use of blast chillers will impact food storage practices. Internal policies and procedures should be followed for flash freezing and blast chiller use.



TABLE OF CONTENTS

Pork Loin Roast Herbed (Herbed Pork Loin)	13
Carrot Parsley * (Parslied Carrots)	15
Company Potatoes (Company Potatoes)	16
Soup Crm Chicken f/Cnd (Cream of Chicken Soup)	18
Sauerkraut f/Cnd (Sauerkraut)	19
Pretzel Soft Bake (Soft Bake Pretzel)	20
Margarine Spread Cup PC (Soft Margarine Cup)	21
Crisp Pear Hmd (Pear Crisp)	22
Milk 1% 8 flz PC (1% Milk)	24
Beef Stuffed Pepper RTC (Beef Stuffed Pepper)	25
Potato Sliced Parslied f/Fresh (Parslied Potatoes)	26
Green Beans w/Pimento f/Frz (Green Beans & Pimento)	28
Bread Wheat (Wheat Bread)	30
Margarine Spread Cup PC (Soft Margarine Cup)	31
Peaches Sliced JcPk Cnd w/Cranberry Sauce (Cranberry Peaches)	32
Milk 1% 8 flz PC (1% Milk)	33
Coleslaw f/Shredded Mix (Coleslaw)	34

Catfish Baked Cornflake f/Fillet (Cornflake Catfish)	
Corn Calico f/Frz (Calico Corn)	36
Peppers Red Roasted f/Fresh (Roasted Red Peppers)	38
Margarine Spread Cup PC (Soft Margarine Cup)	39
Banana Whole Fresh (Banana)	40
Milk 1% 8 flz PC (1% Milk)	41
Hamburger on WW Bun * (Hamburger on Bun)	42
Beef Patty Baked (Baked Beef Patty)	43
Bun Hamburger White Wheat RTS (Hamburger Bun)	44
Potato Sweet Fries (Sweet Potato Fries)	45
Vegetable Mix California Blend f/Frz (California Blend Vegetables)	46
Condiment Low Fat Mustard Mayo Ketchup (Ketchup Mustard Lite Mayo)	47
Ketchup PC (Ketchup Packet)	48
Mustard PC (Mustard Pack)	49
Garnish Lettuce Tomato Onion (Lettuce Tomato Onion)	50
Margarine Spread Cup PC (Soft Margarine Cup)	51
Pear Halves Ginger Cinn Nutmeg Whip * (Ginger Baked Pears with Spiced Whip)	52
Milk 1% 8 flz PC (1% Milk)	54

House Salad * (House Salad)	55
Seafood Pasta Primavera Hmd (Seafood Pasta Primavera)	56
Peas Green w/Paprika f/Frz (Seasoned Green Peas)	59
Dressing Italian LoCal PC (LoCal Italian Dressing)	60
Margarine Spread Cup PC (Soft Margarine Cup)	61
Applesauce Strawberry (Strawberry Applesauce)	62
Milk 1% 8 flz PC (1% Milk)	63
Turkey Roast f/Bnls (Roast Turkey)	64
Gravy Poultry Hmd (Poultry Gravy)	65
Dressing Stuffing Bread Sage (Sage Bread Dressing)	67
Bread White (White Bread)	69
Potato Sweet Glazed f/Cnd (Glazed Sweet Potatoes)	70
Brussels Sprouts f/Frz (Brussels Sprouts)	72
Bread Wheat (Wheat Bread)	73
Margarine Spread Cup PC (Soft Margarine Cup)	74
Strawberries f/Frz & Pineapple f/JcPk (Strawberry & Pineapple)	75
Milk 1% 8 flz PC (1% Milk)	76
Soup Chicken Tortilla Hmd (Chicken Tortilla Soup)	77

Soup Broth Chicken f/Base (Chicken Broth)	79
Chips Tortilla Yellow Bulk (Tortilla Chips)	80
Taco Salad * (Beef Taco Salad)	81
Chips Tortilla Yellow Bulk (Tortilla Chips)	82
Margarine Spread Cup PC (Soft Margarine Cup)	83
Orange & Pineapple f/Cnd (Oranges & Pineapple)	84
Milk 1% 8 flz PC (1% Milk)	85
BBQ Chicken Breast Bnls (BBQ Chicken Breast)	86
Potato Sweet Hash Bacon Apple Brussels (Harvest Hash)	87
Kale Seasoned f/Fresh (Seasoned Kale)	89
Bread Wheat (Wheat Bread)	90
Margarine Spread Cup PC (Soft Margarine Cup)	91
Peaches Spiced Slices Hot Cold f/Cnd (Spiced Peaches)	92
Milk 1% 8 flz PC (1% Milk)	94
Beef Stir Fry f/Cubes & Frz Veg (Beef Stir Fry)	95
Rice Brown Pilaf (Brown Rice Pilaf)	98
Vegetable Mix Oriental f/Indv Frz (Oriental Mix Vegetables)	100
Roll Wheat f/RTB Dough (Wheat Dinner Roll)	102

Margarine Spread Cup PC (Soft Margarine Cup)	103
Gelatin Orange Pineapple (Orange Pineapple Gelatin)	104
Juice Orange f/BIB 6 flz (Orange Juice)	105
Milk 1% 8 flz PC (1% Milk)	106
Pork Carnitas Flour Tortilla f/Loin (Carnitas)	107
Tortilla Flour 6 in (Flour Tortilla)	109
Beans Ranchero (Ranchero Beans)	110
Beans Pinto f/Dry (Pinto Beans)	112
Peppers & Onions f/Fresh (Peppers & Onions)	114
Garnish Lettuce Shredded (Shredded Lettuce Garnish)	115
Margarine Spread Cup PC (Soft Margarine Cup)	116
Pico de Gallo f/Fresh (Pico de Gallo)	117
Pear Halves Cinnamon JcPk Cnd (Cinnamon Pears)	118
Milk 1% 8 flz PC (1% Milk)	119
Lasagna Chicken (Chicken Lasagna)	120
Zucchini Parmesan (Zucchini Parmesan)	122
Breadstick Garlic Whole Grain 6in (Garlic Whole Grain Breadstick)	124
Margarine Spread Cup PC (Soft Margarine Cup)	125

Peaches Halves f/Cnd (Chilled Peaches)	126
Milk 1% 8 flz PC (1% Milk)	127
Tuna Noodle Casserole (Tuna Noodle Casserole)	128
Carrot Savory f/Frz (Savory Carrots)	130
Roll Potato (Potato Roll)	132
Margarine Spread Cup PC (Soft Margarine Cup)	133
Applesauce Cinnamon JcPk Cnd (Cinnamon Applesauce)	134
Milk 1% 8 flz PC (1% Milk)	135
Meatballs Porcupine w/Sauce (Porcupine Meatballs)	136
Potato Mashed Herbed f/Inst (Mashed Potatoes)	138
Vegetable Mix Prince Edward Blend (Prince Edward Vegetable Blend)	140
Bread Wheat (Wheat Bread)	141
Margarine Spread Cup PC (Soft Margarine Cup)	142
Fruit Heavenly Hash (Heavenly Hash)	143
Banana Whole Fresh (Banana)	144
Milk 1% 8 flz PC (1% Milk)	145
Chicken Moutarde (Chicken a la Mourtarde)	146
Onion Fresh Sliced (Sliced Onion)	148

Potato Sweet Bkd f/Fresh (Baked Sweet Potato)	149
Peas Green w/Paprika f/Frz (Seasoned Green Peas)	150
Bread Wheat (Wheat Bread)	151
Margarine Spread Cup PC (Soft Margarine Cup)	152
Pineapple Tidbits f/Cnd (Chilled Pineapple)	153
Milk 1% 8 flz PC (1% Milk)	154
Spaghetti & Meat Sauce Hmd (Spaghetti & Meat Sauce)	
Green Beans Cut f/Cnd (Green Beans)	157
Cheese Parmesan Grated PC (Parmesan Cheese)	
Margarine Spread Cup PC (Soft Margarine Cup)	
Apple Whole Fresh (Apple Whole Fresh)	
Milk 1% 8 flz PC (1% Milk)	
Turkey & Dumplings f/Pulled (Turkey & Dumplings)	
Potato Mashed f/Inst Granules (Mashed Potatoes)	164
Carrot Parsley * (Parslied Carrots)	
Bread Wheat (Wheat Bread)	166
Margarine Spread Cup PC (Soft Margarine Cup)	
Pear Slices JcPk Cnd (Chilled Pears)	168

Milk 1% 8 flz PC (1% Milk)	
Steak Swiss (Swiss Steak)	
Gravy Brown f/Mix (Brown Gravy)	
Potato Red w/Skin Sliced f/Fresh (Buttered Red Potatoes)	
Asparagus Seasoned f/Frz (Lemon Asparagus)	
Bread Wheat (Wheat Bread)	
Margarine Spread Cup PC (Soft Margarine Cup)	
Fruit Fresh Winter Salad f/Fresh & Cnd (Fresh Fruit Salad)	
Orange Fresh Whole (Fresh Whole Orange)	
Banana Whole Fresh (Banana)	
Milk 1% 8 flz PC (1% Milk)	
House Salad * (House Salad)	
Chicken Orange Breast (Orange Chicken)	
Juice Orange f/BIB 6 flz (Orange Juice)	
Rice Long Grain & Wild (White & Wild Rice Blend)	
Vegetable Mix Oriental Blend (Oriental Blend Vegetables)	
Dressing Italian LoCal PC (LoCal Italian Dressing)	
Margarine Spread Cup PC (Soft Margarine Cup)	188

Cake Angel Food Pineapple f/Mix (Pineapple Angel Cake)	189
Pineapple Crushed Chilled JcPk Cnd (Chilled Crushed Pineapple)	190
Milk 1% 8 flz PC (1% Milk)	191
Pork Loin Roast Ginger Apple (Ginger Apple Pork)	192
Juice Apple f/Frz Conc 6 flz (Apple Juice)	194
Potato Red Roasted Herbed f/Fresh (Roasted Red Potatoes)	195
Zucchini Seasoned f/Frz (Seasoned Zucchini)	197
Roll Wheat f/RTB Dough (Wheat Dinner Roll)	198
Margarine Spread Cup PC (Soft Margarine Cup)	199
Strawberry Fruit Salad f/Frz (Strawberry Fruit Cup)	200
Juice Orange f/BIB 6 flz (Orange Juice)	201
Milk 1% 8 flz PC (1% Milk)	202
Fish Pollock Tacos (Fish Tacos)	203
Rice Spanish w/Veg Base (Spanish Rice)	205
Corn Cobbette Frz (Corn Cobbette)	207
Garnish Lettuce Shredded (Shredded Lettuce Garnish)	208
Margarine Spread Cup PC (Soft Margarine Cup)	209
Pico de Gallo f/Fresh (Pico de Gallo)	210

Milk 1% 8 flz PC (1% Milk)	211
Beef Italian Sndw (Italian Beef Sandwich)	212
Potato Wedges Paprika f/Fresh (Paprika Potatoes)	214
Green Beans Creole Tomato f/Frz (Creole Green Beans)	215
Applesauce Cinnamon JcPk Cnd (Cinnamon Applesauce)	217
Margarine Spread Cup PC (Soft Margarine Cup)	218
Milk 1% 8 flz PC (1% Milk)	219
Chicken French f/Thigh (French Chicken)	220
Soup Broth Chicken f/Base (Chicken Broth)	222
Macaroni & Cheese Side (Macaroni & Cheese)	223
Vegetable Mix Italian f/Indv Frz (Italian Mix Vegetables)	225
Roll Wheat f/RTB Dough (Wheat Dinner Roll)	227
Margarine Spread Cup PC (Soft Margarine Cup)	228
Pear Halves Poached f/Cnd (Poached Pears)	229
Milk 1% 8 flz PC (1% Milk)	231
Eggplant Breaded f/RTC (Breaded Eggplant)	232
Pasta Angel Hair in Marinara Sc (Angel Pasta/Marinara)	233
Pasta Angel Hair Buttered (Angel Hair Pasta)	234

Sauce Marinara (Marinara Sauce)	236
Spinach w/Garlic Butter (Spinach with Garlic Butter)	238
Spread Garlic Butter (Garlic Butter Spread)	240
Margarine Spread Cup PC (Soft Margarine Cup)	241
Yogurt Vanilla Spiced & Fruit Cocktail (Fruit Cocktail & Yogurt)	242
Milk 1% 8 flz PC (1% Milk)	243
Steak Salisbury w/Gravy f/Hmd Patty (Salisbury Steak & Gravy)	244
Steak Salisbury f/Hmd Patty (Salisbury Steak)	245
Gravy Brown f/Mix (Brown Gravy)	247
Potato Mashed f/Pearls (Mashed Potatoes)	248
Vegetable Mix Winter Duet Blend (Winter Blend Vegetables)	249
Bread Wheat (Wheat Bread)	250
Margarine Spread Cup PC (Soft Margarine Cup)	251
Fruit Salad w/Cherry Filling (Cherry Fruit Salad)	252
Milk 1% 8 flz PC (1% Milk)	253
Pork Wings Ckd (Pork Wings)	254
Potato Au Gratin f/Fresh (Au Gratin Potatoes)	255
Peas Snow Ginger & Shallots f/Frz (Seasoned Snow Peas)	257

Margarine Spread Cup PC (Soft Margarine Cup)	259
Banana Cinnamon (Cinnamon Bananas)	260
Banana Whole Fresh (Banana)	261
Juice Orange f/BIB 8 flz (Orange Juice)	262
Milk 1% 8 flz PC (1% Milk)	263

Pork Loin Roast Herbed (Herbed Pork Loin)

COOK TIME	СООК ТЕМР	COOK-END TEMP	COOK METHOD	SERVING UTENSIL	SERVING SIZE	ALLERGENS
150 Min	325.0 °F	145 °F	Bake	10z Spoodle	3 Oz	❶Contains: Pork & Products, Citrus, Corn, Garlic

NUTRIENTS PER SERVING						
CALORIES	CARBOHYDRATES	PROTEIN	TOTAL FAT	CALCIUM	SODIUM	
200 kcal	4 g	17 g	13 g	30 mg	50 mg	

	INGREDIENTS	SERVINGS 10	SERVINGS 25	SERVINGS 50	SERVINGS 100	INGREDIENT PREP	PREPARATION STEP	
1							WASH HANDS before beginning preparation & SANITIZE surfaces & equipment.	
	Pepper, Black Ground	1/4 tsp	1/2 tsp	1 tsp	2 tsp	Combine oil, lemon juice, seasonings, & sugar to make a paste. Rub paste over refrigerate several hours or over night to blend flavors.	Combine oil, lemon juice, seasonings, & sugar to make a paste. Rub paste over pork: refrigerate several hours or over night to blend flavors.	
	Thyme, Dried Leaves	1 1/4 tsp	1 Tbsp	2 Tbsp	1/4 Cup			
	Oregano, Dry	1 1/4 tsp	1 Tbsp	2 Tbsp	1/4 Cup			
2	Sugar, Brown Light	2 tsp	2 Tbsp	1/4 Cup	1/2 Cup			
	Juice, Lemon RTS	2 Tbsp 1 tsp	1/3 Cup	3/4 Cup	1 1/2 Cup			
	Garlic, Whole Fresh	1 Tbsp 2 tsp	1/4 Cup	1/2 Cup	1 Cup	Minced		

Pork Loin Roast Herbed (Herbed Pork Loin)

	INGREDIENTS	SERVINGS 10	SERVINGS 25	SERVINGS 50	SERVINGS 100	INGREDIENT PREP	PREPARATION STEP
	Oil, Vegetable	1 Tbsp 2 tsp	1/4 Cup	1/2 Cup	1 Cup		
3	Pork, Loin Bnls	2 lb 8 Oz	6 lb 4 Oz	12 lb 8 Oz	25 lb		Roast meat uncovered, approximately 2-3 hrs. Remove from oven & remove meat from pans. Place meat on board to bench rest and cover loosely with aluminum foil, let stand 15 min. before slicing.
	Base, Pork Paste LS G- F	0.5 Oz	0.5 Oz	1 Oz	2 Oz		While meat is resting, place pans used for roasting onto stove top. Combine base & hot water until base is completely dissolved. Use pork broth to loosen particles of browned juices from pan. Whisk together cornstarch and cold water & add to broth in pan to make pork sauce. Cook until thickened slightly. Carefully strain through fine sieve and set aside.
4	Water, Tap	3/4 Cup	2 Cup	1 Qt	2 Qt	Hot	until trickened slightly. Carefully strain through line sleve and set aside.
	Cornstarch	2 tsp	2 Tbsp	1/4 Cup	1/2 Cup		
	Water, Tap	1 Tbsp 2 tsp	1/4 Cup	1/2 Cup	1 Cup	Cold	
5							Slice into 3 oz portions and serve with 1 Fl Oz of pork sauce (gravy) over top.
6							For Fresh Pork and Ham Cuts: Cook to internal temp of 145F/63C held for 15 sec.
7							CCP Maintain: Product held at >135F/57C Temperature should be taken every 2 hours during holding. *Maintaining at the proper temperature will present no food safety issue; long hot holding times can affect food quality.
8							CCP Cool: Product must reach 135F/57C to 70F/21C within 2 hrs and 70F/21C to 40F/4C within 4 hrs.
9							CCP Reheat: To internal temperature of 165F/74C held for at least 15 seconds.

Carrot Parsley * (Parslied Carrots)

COOK TIME	соок метнор	SERVING UTENSIL	SERVING SIZE	ALLERGENS
10 Min	Steam	4z Spoodle	1/2 Cup	①Contains: AllergenMilk, Carrots, AllergenSoy

		NUTRIENTS PER SERV	ING		
CALORIES	CARBOHYDRATES	PROTEIN	TOTAL FAT	CALCIUM	SODIUM
50 kcal	8 g	1 g	2.5 g	40 mg	75 mg

	INGREDIENTS	SERVINGS 10	SERVINGS 25	SERVINGS 50	SERVINGS 100	PREPARATION STEP
1						WASH HANDS before beginning preparation & SANITIZE surfaces & equipment.
2	Carrot, Sliced Frz	2 lb	5 lb	10 lb	20 lb	Steam or boil vegetables until tender. (Approximately 8-10 minutes)
2	Margarine, Solids	1 Tbsp 2 tsp	1/4 Cup	1/2 Cup	1 Cup	Add seasonings & margarine. Mix well.
3	Parsley, Dried	3 Tbsp 1 tsp	1/2 Cup	1 Cup	2 Cup	
4						CCP Maintain: Product held at >135F/57C Temperature should be taken every 2 hours during holding. *Maintaining at the proper temperature will present no food safety issue; long hot holding times can affect food quality.
5						CCP Cool: Product must reach 135F/57C to 70F/21C within 2 hrs and 70F/21C to 40F/4C within 4 hrs.
6			_			CCP Reheat: To internal temperature of 165F/74C held for at least 15 seconds.

Company Potatoes (Company Potatoes)

COOK	COOK	COOK-END	COOK	SERVING	SERVING	ALLERGENS
TIME	TEMP	TEMP	METHOD	UTENSIL	SIZE	
40 Min	375.0 °F	165 °F	Bake	#8 scoop	1/2 Cup	Contains: Potatoes, AllergenMilk, Onion, AllergenWheat, Chicken, AllergenSoy

		NUTRIENTS PER SERV	NG		
CALORIES	CARBOHYDRATES	PROTEIN	TOTAL FAT	CALCIUM	SODIUM
180 kcal	17 g	8 g	10 g	225 mg	310 mg

	INGREDIENTS	SERVINGS 10	SERVINGS 25	SERVINGS 50	SERVINGS 100	INGREDIENT PREP	PREPARATION STEP
	Potato, Hash Brown Shredded	1 lb 8 Oz	3 lb 12 Oz	7 lb 8 Oz	15 lb	thawed	WASH HANDS before beginning preparation & SANITIZE surfaces & equipment.
	Onion, Yellow	3 Tbsp 1 tsp	1/2 Cup	1.0 Cup	2 1/8 Cup	Diced	
	Cheese, Cheddar Shredded	6.5 Oz	1 lb 1 Oz	2 lb 1 Oz	4 lb 3 Oz		
1	Seasoning, Rotisserie	1/2 tsp	1 1/4 tsp	2 tsp	1 Tbsp 2 tsp		
	Soup Crm Chicken f/Cnd	8.33 fl. oz	20.83 fl. oz	41.67 fl. oz	83.33 fl. oz		
	Sour Cream, LoCal Bulk	6.5 Oz	1 lb 1 Oz	2 lb 1 Oz	4 lb 3 Oz		
	Milk, Skim Bulk	2/3 Cup	1 2/3 Cup	3 1/3 Cup	1 3/4 Qt		

Company Potatoes (Company Potatoes)

	INGREDIENTS	SERVINGS 10	SERVINGS 25	SERVINGS 50	SERVINGS 100	INGREDIENT PREP	PREPARATION STEP
	Paprika	1.0 tsp	2 tsp	1 Tbsp 2 tsp	3 Tbsp 1 tsp		
2							Preheat oven to 325°F. 2. Divide hash browns between 4-4 inch steam table pans (for 120 servings)
3							Mix together remaining ingredients (except for paprika)
4							Divide the mixture evenly among the pans containing the hashbrowns and mix.
5							Sprinkle the paprika over the top of the pans
6							Bake uncovered for approximately 1 1/2 hours or until slightly brown on top.
7							CCP Maintain: Product held at >135F/57C Temperature should be taken every 2 hours during holding. *Maintaining at the proper temperature will present no food safety issue; long hot holding times can affect food quality.
8							CCP Cool: Product must reach 135F/57C to 70F/21C within 2 hrs and 70F/21C to 40F/4C within 4 hrs.
9							CCP Reheat: To internal temperature of 165F/74C held for at least 15 seconds.

Soup Crm Chicken f/Cnd (Cream of Chicken Soup)

COOK TEMP	COOK METHOD	SERVING SIZE	ALLERGENS
0.0 °F	Heat	6 fl. oz	● Contains: AllergenMilk, AllergenWheat, Chicken, AllergenSoy

		NUTRIENTS PER SERV	ING		
CALORIES	CARBOHYDRATES	PROTEIN	TOTAL FAT	CALCIUM	SODIUM
120 kcal	11 g	6 g	7 g	125 mg	650 mg

	INGREDIENTS	SERVINGS 10	SERVINGS 25	SERVINGS 50	SERVINGS 100	PREPARATION STEP
	Soup, Cream of Chicken Cond	0.63 no. 3 can	1.56 no. 3 can	3.13 no. 3 can	6.25 no. 3 can	WASH HANDS before beginning preparation & SANITIZE surfaces & equipment.
1	Water, Tap	3 3/4 Cup	2 1/4 Qt	1 Gal 1 Cup	2 Gal 2 Cup	
	Milk, 2% Bulk	3 3/4 Cup	2 1/4 Qt	1 Gal 1 Cup	2 Gal 2 Cup	
2						Mix ingredients and heat.
3						CCP Heat per package instructions to *internal temp 165F for 15 sec.
4						CCP Maintain: Product held at >135F/57C Temperature should be taken every 2 hours during holding. *Maintaining at the proper temperature will present no food safety issue; long hot holding times can affect food quality.
5						CCP Cool: Product must reach 135F/57C to 70F/21C within 2 hrs and 70F/21C to 40F/4C within 4 hrs.
6						CCP Reheat: To internal temperature of 165F/74C held for at least 15 seconds.

Sauerkraut f/Cnd (Sauerkraut)

COOK-END TEMP	COOK METHOD	SERVING SIZE	ALLERGENS
145 °F	Heat	1/2 Cup	⊕ Contains: Cabbage, AllergenSulphites

		NUTRIENTS PER SERV	ING		
CALORIES	CARBOHYDRATES	PROTEIN	TOTAL FAT	CALCIUM	SODIUM
20 kcal	5 g	2 g	0 g	40 mg	750 mg

	INGREDIENTS	SERVINGS 10	SERVINGS 25	SERVINGS 50	SERVINGS 100	PREPARATION STEP
1						WASH HANDS before beginning preparation & SANITIZE surfaces & equipment.
2	Sauerkraut, Cnd	2 lb 8 Oz	6 lb 3 Oz	12 lb 6 Oz	24 lb 11 Oz	Preprep: If desired, drain some of the Sauerkraut liquid & heat.
3						CCP Maintain: Product held at >135F/57C Temperature should be taken every 2 hours during holding. *Maintaining at the proper temperature will present no food safety issue; long hot holding times can affect food quality.
4						CCP Reheat: To internal temperature of 165F/74C held for at least 15 seconds.
5			_			CCP Cool: Product must reach 135F/57C to 70F/21C within 2 hrs and 70F/21C to 40F/4C within 4 hrs.

Pretzel Soft Bake (Soft Bake Pretzel)

COOK-END TEMP	SERVING SIZE	ALLERGENS			
145 °F	1 each	①Contains: AllergenWheat			

		NUTRIENTS PER SERV	ING		
CALORIES	CARBOHYDRATES	PROTEIN	TOTAL FAT	CALCIUM	SODIUM
220 kcal	45 g	6 g	2 g	20 mg	130 mg

	INGREDIENTS	SERVINGS 10	SERVINGS 25	SERVINGS 50	SERVINGS 100	PREPARATION STEP
1						WASH HANDS before beginning preparation & SANITIZE surfaces & equipment.
2						Prepare product as per package instructions.
3						For Milk & Cheese or non-hazardous items: Cook to internal temp of 145F/62C held for 15 sec.
4						Portion according to serving size.
5						CCP Maintain: Product held at >135F/57C Temperature should be taken every 2 hours during holding. *Maintaining at the proper temperature will present no food safety issue; long hot holding times can affect food quality.
6						Discard unused product.

Margarine Spread Cup PC (Soft Margarine Cup)

SERVING SIZE	ALLERGENS
1 each	€ Contains: AllergenMilk

		NUTRIENTS PER SERV	ING		
CALORIES	CARBOHYDRATES	PROTEIN	TOTAL FAT	CALCIUM	SODIUM
25 kcal	0 g	0 g	3 g	0 mg	35 mg

	INGREDIENTS	SERVINGS 10	SERVINGS 25	SERVINGS 50	SERVINGS 100	PREPARATION STEP
1						WASH HANDS before beginning preparation & SANITIZE surfaces & equipment.
2						Portion according to serving size.
3						

Crisp Pear Hmd (Pear Crisp)

COOK TIME	СООК ТЕМР	соок метнор	SERVING SIZE	ALLERGENS
40 Min	350.0 °F	Bake	1/2 Cup	❶Contains: AllergenWheat, AllergenSoy, AllergenTreeNuts, AllergenMilk, Citrus, Pear, Cinnamon

		NUTRIENTS PER SERV	ING		
CALORIES	CARBOHYDRATES	PROTEIN	TOTAL FAT	CALCIUM	SODIUM
190 kcal	35 g	2 g	6 g	30 mg	55 mg

	INGREDIENTS	SERVINGS 10	SERVINGS 25	SERVINGS 50	SERVINGS 100	PREPARATION STEP
1						WASH HANDS before beginning preparation & SANITIZE surfaces & equipment.
	Pears, Sliced JcPk	1 1/4 Qt	3 1/8 Qt	1 Gal 4 Cup	3 Gal 1 Cup	Mix sugar, lemon and spice with fruit. Scale 8lb fruit mixture per pan.
	Sugar, Granulated Bulk	1/4 Cup	2/3 Cup	Cup 1 1/4 Cup 2 1/2 Cup		
2	Juice, Lemon RTS	1 1/2 tsp	1 Tbsp 1 tsp	2 Tbsp 2 tsp	1/3 Cup	
	Cinnamon, Ground	1/4 tsp	1/2 tsp	1 tsp	2 tsp	
	Nutmeg, Ground	1/8 tsp	1/4 tsp	1/2 tsp	1 tsp	
	Extract, Almond	1/4 tsp	1/2 tsp	1 tsp	tsp 2 tsp	
3	Margarine, Solids	1/3 Cup	3/4 Cup	1 1/2 Cup	3 Cup	Cut cold margarine into flour until small crumbs develop. Combine remaining ingredients and mix until crumbly.

Crisp Pear Hmd (Pear Crisp)

	INGREDIENTS	SERVINGS 10	SERVINGS 25	SERVINGS 50	SERVINGS 100	PREPARATION STEP
	Cereal, Oatmeal Quick	2/3 Cup	1 1/2 Cup	3 1/8 Cup	1 1/2 Qt	
	Sugar, Brown Light	1/3 Cup	3/4 Cup	1 1/2 Cup	3 Cup	
	Flour, All Purpose	1/3 Cup	3/4 Cup	1 1/2 Cup	3 Cup	
4						Spread evenly over fruit mixture, about 2.4 lb per pan. Bake 350F/177C for approximately 40 minutes.
5						CCP Maintain: Product held at >135F/57C Temperature should be taken every 2 hours during holding. *Maintaining at the proper temperature will present no food safety issue; long hot holding times can affect food quality.
6						CCP Cool: Product must reach 135F/57C to 70F/21C within 2 hrs and 70F/21C to 40F/4C within 4 hrs.
7						CCP Reheat: To internal temperature of 165F/74C held for at least 15 seconds.

Milk 1% 8 flz PC (1% Milk)

SERVING SIZE	ALLERGENS
8 fl. oz	● Contains: AllergenMilk

NUTRIENTS PER SERVING										
CALORIES	CARBOHYDRATES	PROTEIN	TOTAL FAT	CALCIUM	SODIUM					
100 kcal	13 g	9 g	2.5 g	350 mg	110 mg					

	INGREDIENTS	SERVINGS 10	SERVINGS 25	SERVINGS 50	SERVINGS 100	PREPARATION STEP
1						WASH HANDS before beginning preparation & SANITIZE surfaces & equipment.
2						Portion according to serving size.
3						CCP Maintain <40F/4C.
4						

Beef Stuffed Pepper RTC (Beef Stuffed Pepper)

COOK-END TEMP	COOK METHOD	SERVING UTENSIL	SERVING SIZE	ALLERGENS
165 °F	Heat	Solid Spoon	1 pepper	① Contains: Beef, AllergenEggs, AllergenWheat, AllergenSoy, AllergenMilk, Peppers Bell, Tomato

NUTRIENTS PER SERVING										
CALORIES	CARBOHYDRATES	PROTEIN TOTAL FAT		CALCIUM	SODIUM					
170 kcal	15 g	15 g	5 g	50 mg	670 mg					

	INGREDIENTS	SERVINGS 10	SERVINGS 25	SERVINGS 50	SERVINGS 100	PREPARATION STEP
1						WASH HANDS before beginning preparation & SANITIZE surfaces & equipment.
2						Prepare product as per package instructions.
3						Casseroles & Reheated Leftovers: Cook to internal temp of 165F/74C held for 15 sec.
4						Portion according to serving size.
5						CCP Maintain: Product held at >135F/57C Temperature should be taken every 2 hours during holding. *Maintaining at the proper temperature will present no food safety issue; long hot holding times can affect food quality.
6						CCP Cool: Product must reach 135F/57C to 70F/21C within 2 hrs and 70F/21C to 40F/4C within 4 hrs.
7	·					CCP Reheat: To internal temperature of 165F/74C held for at least 15 seconds.
8						Discard unused product.

Potato Sliced Parslied f/Fresh (Parslied Potatoes)

COOK TEMP	COOK METHOD	SERVING UTENSIL	SERVING SIZE	ALLERGENS
350.0 °F	Bake	4z Spoodle	1/2 Cup	❸ Contains: Potatoes, AllergenMilk, AllergenSoy

NUTRIENTS PER SERVING										
CALORIES	CARBOHYDRATES	PROTEIN	TOTAL FAT	CALCIUM	SODIUM					
140 kcal	30 g	3 g	1.5 g	10 mg	70 mg					

	INGREDIENTS	SERVINGS 10	SERVINGS 25	SERVINGS 50	SERVINGS 100	INGREDIENT PREP	PREPARATION STEP
1							WASH HANDS before beginning preparation & SANITIZE surfaces & equipment.
2	Potato, Russet/Baking Fresh	3 lb	7 lb 8 Oz	15 lb	30 lb	Peeled & Sliced	Steam/Boil Potatoes until just tender.
	Parsley, Dried	1 Tbsp 1 tsp	3 Tbsp	1/3 Cup	3/4 Cup		Place Potatoes in greased counter pan. Melt Margarine; add Seasoning; drizzle over Potatoes and cover with foil. Bake until tender and cooked through.
3	Margarine, Solids	1 Tbsp 1 tsp	3 Tbsp	1/3 Cup	3/4 Cup		
	Salt, lodized	1/4 tsp	1/2 tsp	1 tsp	2 tsp		
4							CCP - Maintain >140F for only 4 hrs.
5							CCP - Cool: Product must reach 140F/60C to 70F/21C within 2 hrs and 70F/21C to 40F/4C within 4 hrs.
6							CCP - Reheat: To internal temp of 165F/74C held 15 sec within 2 hr - one time only.
7							NOTES: May use Redskin or New instead of White Potatoes.

Potato Sliced Parslied f/Fresh (Parslied Potatoes)

	INGREDIENTS	SERVINGS 10	SERVINGS 25	SERVINGS 50	SERVINGS 100	INGREDIENT PREP	PREPARATION STEP
8							Cook Time: 15-25 min

Green Beans w/Pimento f/Frz (Green Beans & Pimento)

COOK METHOD	SERVING SIZE	ALLERGENS
Cook	1/2 Cup	● Contains: AllergenMilk, Beans/Legumes, AllergenSoy

NUTRIENTS PER SERVING										
CALORIES	CARBOHYDRATES	PROTEIN	TOTAL FAT	CALCIUM	SODIUM					
45 kcal	7 g	2 g	2 g	40 mg	20 mg					

	INGREDIENTS	SERVINGS 10	SERVINGS 25	SERVINGS 50	SERVINGS 100	PREPARATION STEP
1						WASH HANDS before beginning preparation & SANITIZE surfaces & equipment.
2	Green Beans, Cut Frz	2 lb	5 lb	10 lb	20 lb	Combine vegetable and pimento. Steam or boil until tender.
	Pimento, Pieces Cnd	0.2 no. 303 can	0.5 no. 303 can	1 no. 303 can	2 no. 303 can	
	Margarine, Solids	1 Tbsp 2 tsp	1/4 Cup	1/2 Cup	1 Cup	Add seasonings.
3	Paprika	1/4 tsp	1/2 tsp	1.0 tsp	2.0 tsp	
	Pepper, Black Ground	1/4 tsp	1/2 tsp	1.0 tsp	2.0 tsp	
4						CCP Maintain: Product held at >135F/57C Temperature should be taken every 2 hours during holding. *Maintaining at the proper temperature will present no food safety issue; long hot holding times can affect food quality.

Green Beans w/Pimento f/Frz (Green Beans & Pimento)

	INGREDIENTS	SERVINGS 10	SERVINGS 25	SERVINGS 50	SERVINGS 100	PREPARATION STEP
5						CCP Cool: Product must reach 135F/57C to 70F/21C within 2 hrs and 70F/21C to 40F/4C within 4 hrs.
6						CCP Reheat: To internal temperature of 165F/74C held for at least 15 seconds.

Bread Wheat (Wheat Bread)

SERVING SIZE	ALLERGENS
1 slice	• Contains: AllergenWheat

	NUTRIENTS PER SERVING								
CALORIES	CARBOHYDRATES	PROTEIN	TOTAL FAT	CALCIUM	SODIUM				
70 kcal	12 g	3 g	1 g	40 mg	120 mg				

	INGREDIENTS	SERVINGS 10	SERVINGS 25	SERVINGS 50	SERVINGS 100	PREPARATION STEP
1						WASH HANDS before beginning preparation & SANITIZE surfaces & equipment.
2						Portion according to serving size.
3						

Margarine Spread Cup PC (Soft Margarine Cup)

SERVING SIZE	ALLERGENS
1 each	€ Contains: AllergenMilk

	NUTRIENTS PER SERVING								
CALORIES	CARBOHYDRATES	PROTEIN	TOTAL FAT	CALCIUM	SODIUM				
25 kcal	0 g	0 g	3 g	0 mg	35 mg				

	INGREDIENTS	SERVINGS 10	SERVINGS 25	SERVINGS 50	SERVINGS 100	PREPARATION STEP
1						WASH HANDS before beginning preparation & SANITIZE surfaces & equipment.
2						Portion according to serving size.
3						

Peaches Sliced JcPk Cnd w/Cranberry Sauce (Cranberry Peaches)

COOK METHOD	SERVING UTENSIL	SERVING SIZE	ALLERGENS
Chill	4z Spoodle	1/2 Cup	● Contains: Peach

	NUTRIENTS PER SERVING								
CALORIES	CARBOHYDRATES	PROTEIN	TOTAL FAT	CALCIUM	SODIUM				
80 kcal	23 g	2 g	0 g	10 mg	10 mg				

	INGREDIENTS	SERVINGS 10	SERVINGS 25	SERVINGS 50	SERVINGS 100	INGREDIENT PREP	PREPARATION STEP
1							WASH HANDS before beginning preparation & SANITIZE surfaces & equipment.
2							WASH ALL PRODUCE under cool, running water. Drain well.
	Lettuce, Iceberg	3 Oz	8 Oz	1 lb	2 lb	Separated	Separate lettuce into garnish leaves. Arrange 4-5 drained Peach slices in a star pattern on cleaned lettuce leaf.
3	Peaches, Sliced JcPk	1 1/4 Qt	3 Qt	1 Gal 3 Cup	3 Gal	Drained	pattern on cleaned lettace lear.
4	Cranberry Sauce, Jellied Cnd	2/3 Cup	1 3/4 Cup	3 1/2 Cup	1 3/4 Qt		Place 1 #60 scoop of cranberry sauce in the center of each plate surrounded by peach slices.
5							CCP Maintain <40F/4C

Milk 1% 8 flz PC (1% Milk)

SERVING SIZE	ALLERGENS
8 fl. oz	● Contains: AllergenMilk

		NUTRIENTS PER SERV	ING		
CALORIES	CARBOHYDRATES	PROTEIN	TOTAL FAT	CALCIUM	SODIUM
100 kcal	13 g	9 g	2.5 g	350 mg	110 mg

	INGREDIENTS	SERVINGS 10	SERVINGS 25	SERVINGS 50	SERVINGS 100	PREPARATION STEP
1						WASH HANDS before beginning preparation & SANITIZE surfaces & equipment.
2						Portion according to serving size.
3						CCP Maintain <40F/4C.
4						

Coleslaw f/Shredded Mix (Coleslaw)

COOK TEMP	COOK METHOD	SERVING SIZE	ALLERGENS
0.0 °F	Chill	1/2 Cup	● Contains: AllergenEggs, AllergenMilk, Cabbage, AllergenSulphites

		NUTRIENTS PER SERV	ING		
CALORIES	CARBOHYDRATES	PROTEIN	TOTAL FAT	CALCIUM	SODIUM
70 kcal	11 g	2 g	3 g	75 mg	160 mg

	INGREDIENTS	SERVINGS 10	SERVINGS 25	SERVINGS 50	SERVINGS 100	PREPARATION STEP
1	Cabbage, Green Shredded Mix	2 lb 8 Oz	6 lb 4 Oz	12 lb 8 Oz	25 lb	WASH HANDS before beginning preparation & SANITIZE surfaces & equipment.
	Milk, 2% Bulk	1/4 Cup	2/3 Cup	1 1/4 Cup	2 1/2 Cup	Pour Coleslaw mix into large mixing bowl. *Maintain <40F.
	Vinegar, White	1 Tbsp 1 tsp	3 Tbsp 1 tsp	1/2 Cup	3/4 Cup	
2	Sugar, Granulated Bulk	1 Tbsp 1 tsp	3 Tbsp 1 tsp	1/2 Cup	3/4 Cup	
	Salt, lodized	1/4 tsp	3/4 tsp	1 1/4 tsp	2 1/2 tsp	
	Pepper, White	1/8 tsp	1/4 tsp	3/4 tsp	1 1/4 tsp	
3	Mayonnaise, Bulk	2/3 Cup	1 1/2 Cup	3 1/8 Cup	1 1/2 Qt	Combine Salad Dressing and remaining ingredients. Mix to dissolve Sugar. Pour Dressing over Cabbage / Carrot mix. Toss to coat.
4						CCP Maintain <40F/4C

Catfish Baked Cornflake f/Fillet (Cornflake Catfish)

COOK TIME	СООК ТЕМР	COOK-END TEMP	COOK METHOD	SERVING SIZE	ALLERGENS
15 Min	350.0 °F	145 °F	Bake	3 Oz	①Contains: AllergenFish, Corn, AllergenEggs, AllergenSulphites

		NUTRIENTS PER SERVI	NG		
CALORIES	CARBOHYDRATES	PROTEIN	TOTAL FAT	CALCIUM	SODIUM
150 kcal	6 g	16 g	7 g	10 mg	160 mg

	INGREDIENTS	SERVINGS 10	SERVINGS 25	SERVINGS 50	SERVINGS 100	INGREDIENT PREP	PREPARATION STEP
1							WASH HANDS before beginning preparation & SANITIZE surfaces & equipment.
2	Fish, Catfish Frz	2 lb 3 Oz	5 lb 8 Oz	11 lb	22 lb		Rinse fish and dry well. Lightly coat fillets with mayonnaise.
2	Mayonnaise, Bulk	3 Tbsp 1 tsp	1/2 Cup	1 Cup	2 Cup		
3	Cereal, Corn Flakes Bulk	2 1/3 Cup	1 1/2 Qt	3 Qt	1 Gal 3 Cup	Crumbled	Place cornflakes in a large bowl. Add fillets one at a time to coat sides with cornflakes. Place fillets on baking sheet.
4							Bake at 350F/177C for 15 minutes or until cooked through.
5							Fish: Cook to internal temp of 145F/63C held for 15 sec.
6							CCP Maintain: Product held at >135F/57C Temperature should be taken every 2 hours during holding. *Maintaining at the proper temperature will present no food safety issue; long hot holding times can affect food quality.
7							CCP Cool: Product must reach 135F/57C to 70F/21C within 2 hrs and 70F/21C to 40F/4C within 4 hrs.
8							CCP Reheat: To internal temperature of 165F/74C held for at least 15 seconds.

Corn Calico f/Frz (Calico Corn)

СООК ТІМЕ	COOK METHOD	SERVING SIZE	ALLERGENS
8 Min	Steam	1/2 Cup	❸ Contains: Corn, Peppers Bell, AllergenMilk, AllergenSoy

		NUTRIENTS PER SERV	ING		
CALORIES	CARBOHYDRATES	PROTEIN	TOTAL FAT	CALCIUM	SODIUM
90 kcal	19 g	3 g	2.5 g	0 mg	20 mg

	INGREDIENTS	SERVINGS 10	SERVINGS 25	SERVINGS 50	SERVINGS 100	INGREDIENT PREP	PREPARATION STEP
1							WASH HANDS before beginning preparation & SANITIZE surfaces & equipment.
2	Corn, Whole Kernel Frz	2 lb	5 lb	10 lb	20 lb		Boil or steam corn until tender.
	Pepper, Green Fresh	1/3 Cup	3/4 Cup	1 1/2 Cup	3 Cup	Chopped Fine	Add chopped vegetables and cook until tender. Add black pepper and margarine.
3	Peppers Red Roasted f/Fresh	3 Tbsp 1 tsp	1/2 Cup	1 Cup	2 Cup	Chopped Fine	
	Pepper, Black Ground	1/4 tsp	1/2 tsp	1 tsp	2 tsp		
	Margarine, Solids	1 Tbsp 2 tsp	1/4 Cup	1/2 Cup	1 Cup		
4							CCP Maintain: Product held at >135F/57C Temperature should be taken every 2 hours during holding. *Maintaining at the proper temperature will present no food safety issue; long hot holding times can affect food quality.

Corn Calico f/Frz (Calico Corn)

	INGREDIENTS	SERVINGS 10	SERVINGS 25	SERVINGS 50	SERVINGS 100	INGREDIENT PREP	PREPARATION STEP
5							CCP Cool: Product must reach 135F/57C to 70F/21C within 2 hrs and 70F/21C to 40F/4C within 4 hrs.
6							CCP Reheat: To internal temperature of 165F/74C held for at least 15 seconds.

Peppers Red Roasted f/Fresh (Roasted Red Peppers)

COOK TIME	COOK TEMP	COOK METHOD	SERVING SIZE	ALLERGENS
25 Min	500.0 °F	Roast	1/2 Cup	● Contains: Peppers Bell

NUTRIENTS PER SERVING							
CALORIES	CARBOHYDRATES	PROTEIN	TOTAL FAT	CALCIUM	SODIUM		
60 kcal	12 g	2 g	1.5 g	20 mg	105 mg		

	INGREDIENTS	SERVINGS 10	SERVINGS 25	SERVINGS 50	SERVINGS 100	PREPARATION STEP
1						WASH HANDS before beginning preparation & SANITIZE surfaces & equipment.
2	Pepper, Red Fresh	10 each	25 each	50 each	100 each	Place the whole peppers on a sheet pan and place in the oven heated to 500F/260C until the skins are completely wrinkled and the peppers are charred, turning them twice during roasting. Remove from oven until cool enough to slice. Remove the stem from each pepper and cut them in quarters. Slice Pepper lengthwise into 1/8" thick strips discarding any remaining stems, seeds, and ribs.
	Oil, Olive	2 tsp	2 Tbsp	1/4 Cup	1/2 Cup	Pour the oil and salt over the sliced Peppers. CCP Maintain >135F/57C. *If preparing ahead, cover and refrigerate and maintain at <40F/4C.
3	Salt, lodized	1/2 tsp	1 tsp	2 tsp	1 Tbsp 1 tsp	Terrigerate and maintain at \407/4C.
4						CCP Maintain: Product held at >135F/57C Temperature should be taken every 2 hours during holding. *Maintaining at the proper temperature will present no food safety issue; long hot holding times can affect food quality.
5						CCP Cool: Product must reach 135F/57C to 70F/21C within 2 hrs and 70F/21C to 40F/4C within 4 hrs.
6						CCP Reheat: To internal temperature of 165F/74C held for at least 15 seconds.

Margarine Spread Cup PC (Soft Margarine Cup)

SERVING SIZE	ALLERGENS
1 each	€ Contains: AllergenMilk

		NUTRIENTS PER SERV	ING		
CALORIES	CARBOHYDRATES	PROTEIN	TOTAL FAT	CALCIUM	SODIUM
25 kcal	0 g	0 g	3 g	0 mg	35 mg

	INGREDIENTS	SERVINGS 10	SERVINGS 25	SERVINGS 50	SERVINGS 100	PREPARATION STEP
1						WASH HANDS before beginning preparation & SANITIZE surfaces & equipment.
2						Portion according to serving size.
3						

Banana Whole Fresh (Banana)

SERVING SIZE	ALLERGENS
1 each	● Contains: Bananas

		NUTRIENTS PER SERV	ING		
CALORIES	CARBOHYDRATES	PROTEIN	TOTAL FAT	CALCIUM	SODIUM
100 kcal	26 g	2 g	0 g	10 mg	5 mg

	INGREDIENTS	SERVINGS 10	SERVINGS 25	SERVINGS 50	SERVINGS 100	PREPARATION STEP
1						WASH HANDS before beginning preparation & SANITIZE surfaces & equipment.
2						Portion according to serving size.
3						

Milk 1% 8 flz PC (1% Milk)

SERVING SIZE	ALLERGENS
8 fl. oz	● Contains: AllergenMilk

		NUTRIENTS PER SERV	ING		
CALORIES	CARBOHYDRATES	PROTEIN	TOTAL FAT	CALCIUM	SODIUM
100 kcal	13 g	9 g	2.5 g	350 mg	110 mg

	INGREDIENTS	SERVINGS 10	SERVINGS 25	SERVINGS 50	SERVINGS 100	PREPARATION STEP
1						WASH HANDS before beginning preparation & SANITIZE surfaces & equipment.
2						Portion according to serving size.
3						CCP Maintain <40F/4C.
4						

Hamburger on WW Bun * (Hamburger on Bun)

COOK TEMP	COOK METHOD	SERVING SIZE	ALLERGENS
0.0 °F	Make	1 each	Contains: AllergenWheat, Beef, Garlic

		NUTRIENTS PER SERV	ING		
CALORIES	CARBOHYDRATES	PROTEIN	TOTAL FAT	CALCIUM	SODIUM
270 kcal	20 g	16 g	15 g	75 mg	140 mg

	INGREDIENTS	SERVINGS 10	SERVINGS 25	SERVINGS 50	SERVINGS 100	INGREDIENT PREP	PREPARATION STEP
1	Beef Patty Baked	1 lb 14 Oz	4 lb 11 Oz	9 lb 6 Oz	18 lb 12 Oz	Cooked	WASH HANDS before beginning preparation & SANITIZE surfaces & equipment.
2	Bun Hamburger White Wheat RTS	10 each	25 each	50 each	100 each		Prepare meat per separate recipe.
3							Sandwich Serving: at time of service, place 1 (3oz cooked patty on 1 bun. Serve immediately.
4							CCP Maintain: Product held at >135F/57C Temperature should be taken every 2 hours during holding. *Maintaining at the proper temperature will present no food safety issue; long hot holding times can affect food quality.
5							

Beef Patty Baked (Baked Beef Patty)

COOK TIME	СООК ТЕМР	COOK-END TEMP	COOK METHOD	SERVING SIZE	ALLERGENS
20 Min	350.0 °F	155 °F	Bake	3 Oz	①Contains: Beef, Garlic

NUTRIENTS PER SERVING							
CALORIES	CARBOHYDRATES	PROTEIN	TOTAL FAT	CALCIUM	SODIUM		
150 kcal	0 g	11 g	12 g	20 mg	40 mg		

	INGREDIENTS	SERVINGS 10	SERVINGS 25	SERVINGS 50	SERVINGS 100	PREPARATION STEP
1						WASH HANDS before beginning preparation & SANITIZE surfaces & equipment.
	Garlic, Powder	1/2 tsp	1 1/4 tsp	2 1/2 tsp	1 Tbsp 2 tsp	Season beef patties. Place on sheet pans & bake for 20 min.
2	Paprika	1/2 tsp	1 1/4 tsp	2 1/2 tsp	1 Tbsp 2 tsp	
	Beef, Patty 2.7z Raw	1 lb 14 Oz	4 lb 11 Oz	9 lb 6 Oz	18 lb 12 Oz	
3						For Ground Meat (Beef, Pork, Veal, Lamb, Fish) and Eggs: Cook to internal temp of 155F/68C held for 17 seconds.
4						CCP Maintain: Product held at >135F/57C Temperature should be taken every 2 hours during holding. *Maintaining at the proper temperature will present no food safety issue; long hot holding times can affect food quality.
5						CCP Cool: Product must reach 135F/57C to 70F/21C within 2 hrs and 70F/21C to 40F/4C within 4 hrs.
6					_	CCP Reheat: To internal temperature of 165F/74C held for at least 15 seconds.

Bun Hamburger White Wheat RTS (Hamburger Bun)

SERVING SIZE	ALLERGENS
1 each	• Contains: AllergenWheat

		NUTRIENTS PER SERV	ING		
CALORIES	CARBOHYDRATES	PROTEIN	TOTAL FAT	CALCIUM	SODIUM
120 kcal	19 g	5 g	3 g	75 mg	100 mg

	INGREDIENTS	SERVINGS 10	SERVINGS 25	SERVINGS 50	SERVINGS 100	PREPARATION STEP
1						*WASH HANDS before beginning preparation & SANITIZE surfaces & equipment.
2						Use as desired.

Potato Sweet Fries (Sweet Potato Fries)

COOK METHOD	SERVING SIZE	ALLERGENS
Bake	1/2 Cup	① Contains: Potatoes, Sweet

NUTRIENTS PER SERVING							
CALORIES	CARBOHYDRATES	PROTEIN	TOTAL FAT	CALCIUM	SODIUM		
60 kcal	14 g	1 g	0 g	20 mg	140 mg		

	INGREDIENTS	SERVINGS 10	SERVINGS 25	SERVINGS 50	SERVINGS 100	PREPARATION STEP
1						WASH HANDS before beginning preparation & SANITIZE surfaces & equipment.
2	Potato, Sweet Fries	1 lb 4 Oz	3 lb 2 Oz	6 lb 4 Oz	12 lb 8 Oz	Prepare product as per package instructions.
3						CCP Maintain: Product held at >135F/57C Temperature should be taken every 2 hours during holding. *Maintaining at the proper temperature will present no food safety issue; long hot holding times can affect food quality.
4						Discard unused product.

Vegetable Mix California Blend f/Frz (California Blend Vegetables)

COOK METHOD	SERVING SIZE	ALLERGENS
Steam	1/2 Cup	●Contains: Carrots, Broccoli, Cauliflower, AllergenMilk, AllergenSoy

		NUTRIENTS PER SERVI	NG		
CALORIES	CARBOHYDRATES	PROTEIN	TOTAL FAT	CALCIUM	SODIUM
50 kcal	7 g	2 g	2 g	20 mg	40 mg

	INGREDIENTS	SERVINGS 10	SERVINGS 25	SERVINGS 50	SERVINGS 100	INGREDIENT PREP	PREPARATION STEP
1							WASH HANDS before beginning preparation & SANITIZE surfaces & equipment.
2	Vegetable Mix, Cali Frz	2 lb	5 lb	10 lb	20 lb		Steam or boil vegetables until tender; prepare according to package instructions.
3	Margarine, Solids	1 Tbsp 2 tsp	1/4 Cup	1/2 Cup	1 Cup	Melted	Add margarine & mix well.
4							CCP Maintain: Product held at >135F/57C Temperature should be taken every 2 hours during holding. *Maintaining at the proper temperature will present no food safety issue; long hot holding times can affect food quality.
5			_				CCP Cool: Product must reach 135F/57C to 70F/21C within 2 hrs and 70F/21C to 40F/4C within 4 hrs.
6					-		CCP Reheat: To internal temperature of 165F/74C held for at least 15 seconds.

Condiment Low Fat Mustard Mayo Ketchup (Ketchup Mustard Lite Mayo)

COOK METHOD	SERVING SIZE	ALLERGENS			
Sauce on the Side	1 serv	● Contains: Tomato, AllergenEggs, Mustard			

	NUTRIENTS PER SERVING					
CALORIES	CARBOHYDRATES	PROTEIN	TOTAL FAT	CALCIUM	SODIUM	
40 kcal	5 g	0 g	2.5 g	0 mg	140 mg	

	INGREDIENTS	SERVINGS 10	SERVINGS 25	SERVINGS 50	SERVINGS 100	PREPARATION STEP
1						WASH HANDS before beginning preparation & SANITIZE surfaces & equipment.
	Ketchup PC	10 each	25 each	50 each	100 each	Each serving consists of 1 pkg ketchup, 1 pkg local mayo, & 1 pkg mustard.
2	Mustard PC	10 each	25 each	50 each	100 each	
	Mayonnaise LoCal LS PC	10 each	25 each	50 each	100 each	
3						CCP Maintain <40F/4C

Ketchup PC (Ketchup Packet)

SERVING SIZE	ALLERGENS
1 each	①Contains: Tomato

	NUTRIENTS PER SERVING						
CALORIES	CARBOHYDRATES	PROTEIN	TOTAL FAT	CALCIUM	SODIUM		
5 kcal	2 g	0 g	0 g	0 mg	65 mg		

	INGREDIENTS	SERVINGS 10	SERVINGS 25	SERVINGS 50	SERVINGS 100	PREPARATION STEP
1						WASH HANDS before beginning preparation & SANITIZE surfaces & equipment.
2						Portion according to serving size.
3						

Mustard PC (Mustard Pack)

SERVING SIZE	ALLERGENS
1 each	● Contains: Mustard

NUTRIENTS PER SERVING						
CALORIES	CARBOHYDRATES	PROTEIN	TOTAL FAT	CALCIUM	SODIUM	
0 kcal	0 g	0 g	0 g	0 mg	65 mg	

	INGREDIENTS	SERVINGS 10	SERVINGS 25	SERVINGS 50	SERVINGS 100	PREPARATION STEP
1						WASH HANDS before beginning preparation & SANITIZE surfaces & equipment.
2						Portion according to serving size.
3						

Garnish Lettuce Tomato Onion (Lettuce Tomato Onion)

COOK METHOD	SERVING SIZE	ALLERGENS		
Chill	1 each	① Contains: Onion, Tomato		

NUTRIENTS PER SERVING										
CALORIES	CARBOHYDRATES	PROTEIN	TOTAL FAT	CALCIUM	SODIUM					
15 kcal	4 g	1 g	0 g	20 mg	10 mg					

	INGREDIENTS	SERVINGS 10	SERVINGS 25	SERVINGS 50	SERVINGS 100	INGREDIENT PREP	PREPARATION STEP		
1							WASH HANDS before beginning preparation & SANITIZE surfaces & equipment.		
2							WASH ALL PRODUCE under cool, running water. Drain well.		
	Lettuce, Iceberg	1 lb	2 lb 8 Oz	5 lb	10 lb	Separated	Peel and slice onion and tomato crosswise in slices. Separate lettuce into individual leaves.		
3	Tomato, Fresh	9.5 Oz	1 lb 7 Oz	2 lb 14 Oz	5 lb 12 Oz	Sliced			
	Onion, Yellow	5 Oz	12 Oz	1 lb 8 Oz	3 lb	Sliced			
4							Assemble for service: 1 lettuce leaf, 2 tomato slices, and 1 onion slice.		
5							CCP Maintain <40F/4C		

Margarine Spread Cup PC (Soft Margarine Cup)

SERVING SIZE	ALLERGENS
1 each	● Contains: AllergenMilk

NUTRIENTS PER SERVING										
CALORIES	CARBOHYDRATES	PROTEIN	TOTAL FAT	CALCIUM	SODIUM					
25 kcal	0 g	0 g	3 g	0 mg	35 mg					

	INGREDIENTS	SERVINGS 10	SERVINGS 25	SERVINGS 50	SERVINGS 100	PREPARATION STEP
1						WASH HANDS before beginning preparation & SANITIZE surfaces & equipment.
2						Portion according to serving size.
3						

Pear Halves Ginger Cinn Nutmeg Whip * (Ginger Baked Pears with Spiced Whip)

COOK TIME	СООК ТЕМР	COOK METHOD	SERVING SIZE	ALLERGENS
30 Min	350.0 °F	Bake	1/2 Cup	● Contains: AllergenWheat, AllergenMilk, Pear, Cinnamon, AllergenSoy

NUTRIENTS PER SERVING											
CALORIES	CARBOHYDRATES	PROTEIN	TOTAL FAT	CALCIUM	SODIUM						
140 kcal	29 g	1 g	3 g	30 mg	25 mg						

	INGREDIENTS	SERVINGS 10	SERVINGS 25	SERVINGS 50	SERVINGS 100	INGREDIENT PREP	PREPARATION STEP
1							WASH HANDS before beginning preparation & SANITIZE surfaces & equipment.
2	Topping, Whip Non-Dairy Bag Frz	1/2 Cup	1 1/8 Cup	2 1/3 Cup	1 1/8 Qt		Prepare whipped topping as per package instructions.
	Sugar, Powdered	1/2 tsp	1 1/2 tsp	1 Tbsp	2 Tbsp		Combine powdered sugar, cinnamon and nutmeg. Carefully fold spice mixture into whipped topping.
3	Cinnamon, Ground	1/4 tsp	3/4 tsp	1 3/4 tsp	1 Tbsp		
	Nutmeg, Ground	1/8 tsp	1/4 tsp	3/4 tsp	1 1/4 tsp		
4	Pears, Halves JcPk	1 1/4 Qt	3 Qt	1 Gal 3 Cup	3 Gal		Drain pears, reserve juice. Arrange pear halves cut side up in a shallow baking dish. Add reserved juice to create a 1/4 inch deep bath for pears (add water if not enough juice).
5	Sugar, Brown Light	1/2 Cup	1.0 Cup	2 1/8 Cup	1.0 Qt		In a medium bowl, combine brown sugar, ginger, oats and margarine to make crumble. Spoon approximately 1 teaspoon crumble in to center of each pear, pressing down lightly if needed. Sprinkle remaining crumble evenly over pan of pears. Bake until softened.

Pear Halves Ginger Cinn Nutmeg Whip * (Ginger Baked Pears with Spiced Whip)

	INGREDIENTS	SERVINGS 10	SERVINGS 25	SERVINGS 50	SERVINGS 100	INGREDIENT PREP	PREPARATION STEP
	Ginger, Ground	1 1/2 tsp	1 Tbsp 1 tsp	2 Tbsp 1 tsp	1/3 Cup		
	Cereal, Oatmeal Quick	1/2 Cup	1.0 Cup	2 1/8 Cup	1 1/8 Qt		
	Margarine, Solids	1 Tbsp 2 tsp	1/4 Cup	1/2 Cup	1 Cup	Melted	
6							Let pears cool slightly. Place 1/2 cup pears in a serving dish. Just before serving, top each pear with 1 Tbsp spiced whipped topping and serve immediately.
7							Casseroles & Reheated Leftovers: Cook to internal temp of 165F/74C held for 15 sec.
8							CCP Maintain: Product held at >135F/57C Temperature should be taken every 2 hours during holding. *Maintaining at the proper temperature will present no food safety issue; long hot holding times can affect food quality.
9							CCP Cool: Product must reach 135F/57C to 70F/21C within 2 hrs and 70F/21C to 40F/4C within 4 hrs.
10							CCP Reheat: To internal temperature of 165F/74C held for at least 15 seconds.

Milk 1% 8 flz PC (1% Milk)

SERVING SIZE	ALLERGENS
8 fl. oz	① Contains: AllergenMilk

NUTRIENTS PER SERVING										
CALORIES	CARBOHYDRATES	PROTEIN	TOTAL FAT	CALCIUM	SODIUM					
100 kcal	13 g	9 g	2.5 g	350 mg	110 mg					

	INGREDIENTS	SERVINGS 10	SERVINGS 25	SERVINGS 50	SERVINGS 100	PREPARATION STEP
1						WASH HANDS before beginning preparation & SANITIZE surfaces & equipment.
2						Portion according to serving size.
3						CCP Maintain <40F/4C.
4						

House Salad * (House Salad)

COOK METHOD	SERVING SIZE	ALLERGENS
Chill	1 Cup	9 Contains: Cucumber, Tomato

		NUTRIENTS PER SERV	ING		
CALORIES	CARBOHYDRATES	PROTEIN	TOTAL FAT	CALCIUM	SODIUM
25 kcal	6 g	2 g	0 g	40 mg	15 mg

	INGREDIENTS	SERVINGS 10	SERVINGS 25	SERVINGS 50	SERVINGS 100	INGREDIENT PREP	PREPARATION STEP
	Lettuce, Iceberg	0.8 head	2 head	4 head	8 head	Diced	WASH HANDS before beginning preparation. SANITIZE surfaces & equipment. Place 1cup Lettuce in serving bowl or plate. Top with Tomatoes and Cucumbers.
1	Lettuce, Romaine Fresh	14.5 Oz	2 lb 4 Oz	4 lb 8 Oz	9 lb	Diced	Place Tcup Lettuce in Serving bowl of plate. Top with Tolliatoes and Cucumbers.
ľ	Tomato, Grape Fresh	1 2/3 Cup	1 Qt	2 Qt	1 Gal		
	Cucumber, Fresh	9.5 Oz	1 lb 8 Oz	3 lb	6 lb	Peeled & Sliced	

Seafood Pasta Primavera Hmd (Seafood Pasta Primavera)

COOK	COOK	COOK	SERVING	ALLERGENS
TIME	TEMP	METHOD	SIZE	
40 Min	325.0 °F	Bake	1 Cup	Ontains: AllergenShellfish, AllergenCrustacean, Carrots, Onion, Corn, AllergenEggs, Chicken, AllergenWheat, AllergenFish, Broccoli, AllergenSoy, AllergenMilk, Mushroom, Garlic

		NUTRIENTS PER SERV	NG		
CALORIES	CARBOHYDRATES	PROTEIN	TOTAL FAT	CALCIUM	SODIUM
280 kcal	35 g	16 g	9 g	175 mg	510 mg

	INGREDIENTS	SERVINGS 10	SERVINGS 25	SERVINGS 50	SERVINGS 100	INGREDIENT PREP	PREPARATION STEP
1							WASH HANDS before beginning preparation & SANITIZE surfaces & equipment.
	Carrot, Fresh	3 Oz	8 Oz	1 lb	2 lb	Julienne	Cut Fish in bite-size pieces and hold at <40F. Steam Carrots and Broccoli to tender-crisp. Save for later step.
2	Broccoli, Florets Frz	3 Oz	8 Oz	1 lb	2 lb		Tot later step.
	Margarine, Solids	2.5 Oz	6 Oz	12 Oz	1 lb 8 Oz		Saute Onion in Margarine until tender. Add Garlic Powder. Add Flour. Stir with wire whip until Flour is mixed stirring often for about 5 min to make roux.
3	Onion, Yellow	1 Oz	2 Oz	4 Oz	8.5 Oz	Chopped Fine	
3	Garlic, Powder	1/2 tsp	1 tsp	2 tsp	1 Tbsp 1 tsp		
	Flour, All Purpose	2.5 Oz	6 Oz	12 Oz	1 lb 8 Oz		

Seafood Pasta Primavera Hmd (Seafood Pasta Primavera)

	INGREDIENTS	SERVINGS 10	SERVINGS 25	SERVINGS 50	SERVINGS 100	INGREDIENT PREP	PREPARATION STEP		
	Water, Tap	2 1/8 Cup	1 1/4 Qt	2 1/2 Qt	1 Gal 2 Cup		Combine Water, Milk, and Base. Gradually add to roux, stirring with wire whip. Cook stirring often, until thickened. *Maintain >140F.		
4	Milk, 2% Bulk	2 1/8 Cup	1 1/4 Qt	2 1/2 Qt	1 Gal 2 Cup				
	Base, Chicken Paste LS G-F	1 Tbsp 2 tsp	1/4 Cup	1/2 Cup	1 Cup				
	Crab, Imitation	13.5 Oz	2 lb 1 Oz	4 lb 2 Oz	8 lb 4 Oz		Add Seasoning, Bite size Meat, Mushrooms, Carrots and Broccoli to hot Sauce.		
	Mushrooms, Pieces Cnd	1.5 Oz	4 Oz	8 Oz	1 lb				
5	Basil, Dried Leaves	1 Tbsp 2 tsp	1/4 Cup	1/2 Cup	1 Cup				
	Parsley, Dried	1 Tbsp 2 tsp	1/4 Cup	1/2 Cup	1 Cup				
	Fish, Pollock 2- 4z Frz	12 Oz	1 lb 14 Oz	3 lb 12 Oz	7 lb 8 Oz				
6	Pasta, Fettuccini Dry	8 Oz	1 lb 4 Oz	2 lb 8 Oz	5 lb		PASTA: Cook Pasta per package instructions for 5-10 min until firm to the touch. Gently fold in Pasta to Meat Cream Sauce. Cook in 12x20x2" pan. Scale 13 lb per pan.		
	Water, Tap	3 1/4 Qt	2 Gal	4 Gal	8 Gal				
7	Cheese, Parmesan Grated	2 Oz	4.5 Oz	9 Oz	1 lb 2 Oz		Sprinkle 3 oz Parmesan Cheese per pan. Bake at 325F for 30-40 min. to *internal temp >165Ffor 15 sec.		

Seafood Pasta Primavera Hmd (Seafood Pasta Primavera)

	INGREDIENTS	SERVINGS 10	SERVINGS 25	SERVINGS 50	SERVINGS 100	INGREDIENT PREP	PREPARATION STEP
9							CCP Reheat: To internal temperature of 165F/74C held for at least 15 seconds.
10							CCP Cool: Product must reach 135F/57C to 70F/21C within 2 hrs and 70F/21C to 40F/4C within 4 hrs.

Peas Green w/Paprika f/Frz (Seasoned Green Peas)

COOK TIME	COOK METHOD	SERVING SIZE	ALLERGENS
6 Min	Steam	1/2 Cup	● Contains: Peas, AllergenMilk, AllergenSoy

		NUTRIENTS PER SERV	ING		
CALORIES	CARBOHYDRATES	PROTEIN	TOTAL FAT	CALCIUM	SODIUM
90 kcal	13 g	5 g	2 g	30 mg	115 mg

	INGREDIENTS	SERVINGS 10	SERVINGS 25	SERVINGS 50	SERVINGS 100	PREPARATION STEP
1						WASH HANDS before beginning preparation & SANITIZE surfaces & equipment.
	Peas, Green Frz	2 lb	5 lb	10 lb	20 lb	Steam or boil peas until tender. Add seasonings and mix well.
2	Margarine, Solids	1 Tbsp 2 tsp	1/4 Cup	1/2 Cup	1 Cup	
	Paprika	1/2 tsp	1 tsp	2 tsp	1 Tbsp 1 tsp	
3						CCP Maintain: Product held at >135F/57C Temperature should be taken every 2 hours during holding. *Maintaining at the proper temperature will present no food safety issue; long hot holding times can affect food quality.
4						CCP Cool: Product must reach 135F/57C to 70F/21C within 2 hrs and 70F/21C to 40F/4C within 4 hrs.
5		_	·	_		CCP Reheat: To internal temperature of 165F/74C held for at least 15 seconds.

Dressing Italian LoCal PC (LoCal Italian Dressing)

SERVING SIZE	ALLERGENS
1 each	None

		NUTRIENTS PER SERV	ING		
CALORIES	CARBOHYDRATES	PROTEIN	TOTAL FAT	CALCIUM	SODIUM
15 kcal	2 g	0 g	1 g	0 mg	135 mg

	INGREDIENTS	SERVINGS 10	SERVINGS 25	SERVINGS 50	SERVINGS 100	PREPARATION STEP
1						WASH HANDS before beginning preparation & SANITIZE surfaces & equipment.
2						Portion according to serving size.
3						

Margarine Spread Cup PC (Soft Margarine Cup)

SERVING SIZE	ALLERGENS
1 each	● Contains: AllergenMilk

		NUTRIENTS PER SERV	ING		
CALORIES	CARBOHYDRATES	PROTEIN	TOTAL FAT	CALCIUM	SODIUM
25 kcal	0 g	0 g	3 g	0 mg	35 mg

	INGREDIENTS	SERVINGS 10	SERVINGS 25	SERVINGS 50	SERVINGS 100	PREPARATION STEP
1						WASH HANDS before beginning preparation & SANITIZE surfaces & equipment.
2						Portion according to serving size.
3						

Applesauce Strawberry (Strawberry Applesauce)

COOK METHOD	SERVING SIZE	ALLERGENS
Chill	1/2 Cup	① Contains: Apples, Strawberry

		NUTRIENTS PER SERV	ING		
CALORIES	CARBOHYDRATES	PROTEIN	TOTAL FAT	CALCIUM	SODIUM
50 kcal	14 g	0 g	0 g	0 mg	5 mg

	INGREDIENTS	SERVINGS 10	SERVINGS 25	SERVINGS 50	SERVINGS 100	INGREDIENT PREP	PREPARATION STEP
1							WASH HANDS before beginning preparation & SANITIZE surfaces & equipment.
2	Applesauce, Unswt	3 2/3 Cup	2 1/4 Qt	1 Gal 1 Cup	2 Gal 2 Cup		Blend applesauce with thawed strawberries until pureed smooth. Scoop 1/2 cup portions into serving dishes.
_	Strawberries, Sliced Unsweetened Frz	12 Oz	1 lb 14 Oz	3 lb 12 Oz	7 lb 7 Oz	Thawed	
3							CCP Maintain <40F/4C

Milk 1% 8 flz PC (1% Milk)

SERVING SIZE	ALLERGENS
8 fl. oz	① Contains: AllergenMilk

		NUTRIENTS PER SERV	ING		
CALORIES	CARBOHYDRATES	PROTEIN	TOTAL FAT	CALCIUM	SODIUM
100 kcal	13 g	9 g	2.5 g	350 mg	110 mg

	INGREDIENTS	SERVINGS 10	SERVINGS 25	SERVINGS 50	SERVINGS 100	PREPARATION STEP
1						WASH HANDS before beginning preparation & SANITIZE surfaces & equipment.
2						Portion according to serving size.
3						CCP Maintain <40F/4C.
4						

Turkey Roast f/Bnls (Roast Turkey)

COOK TIME	СООК ТЕМР	COOK METHOD	SERVING SIZE	ALLERGENS
60 Min	350.0 °F	Bake	3 Oz	Contains: Chicken, Turkey, Corn, Onion, Garlic

		NUTRIENTS PER SERV	ING		
CALORIES	CARBOHYDRATES	PROTEIN	TOTAL FAT	CALCIUM	SODIUM
110 kcal	0 g	17 g	4.5 g	10 mg	105 mg

	INGREDIENTS	SERVINGS 10	SERVINGS 25	SERVINGS 50	SERVINGS 100	PREPARATION STEP
1						WASH HANDS before beginning preparation & SANITIZE surfaces & equipment.
2	Turkey, Roast Whole Bnls Raw	2 lb 6 Oz	6 lb	12 lb	24 lb	Roast turkey, approximately 45-60 min. Let rest for at least 10 minutes before slicing. Slice turkey and layer in shallow pan(s).
3	Base, Chicken Paste LS G-F	1.0 tsp	2 tsp	1 Tbsp 2 tsp	3 Tbsp	Make broth by combining base and water and heat. Pour broth over turkey. Serve 3 oz per portion.
	Water, Tap	3/4 Cup	2 Cup	1 Qt	2 Qt	
4						For Whole, Cut, or Ground Poultry (e.g., Chicken, Turkey, Duck): Cook to internal temp of 165F/74C held for 15 sec.
5						CCP Maintain: Product held at >135F/57C Temperature should be taken every 2 hours during holding. *Maintaining at the proper temperature will present no food safety issue; long hot holding times can affect food quality.
6						CCP Cool: Product must reach 135F/57C to 70F/21C within 2 hrs and 70F/21C to 40F/4C within 4 hrs.
7						CCP Reheat: To internal temperature of 165F/74C held for at least 15 seconds.

Gravy Poultry Hmd (Poultry Gravy)

COOK-END TEMP	COOK METHOD	SERVING SIZE	ALLERGENS
145 °F	Simmer	2 fl. oz	❶Contains: AllergenWheat, Garlic, AllergenMilk, Chicken, Corn, Onion, AllergenSoy

		NUTRIENTS PER SERV	ING		
CALORIES	CARBOHYDRATES	PROTEIN	TOTAL FAT	CALCIUM	SODIUM
50 kcal	3 g	1 g	4.5 g	0 mg	160 mg

	INGREDIENTS	SERVINGS 10	SERVINGS 25	SERVINGS 50	SERVINGS 100	INGREDIENT PREP	PREPARATION STEP
1							WASH HANDS before beginning preparation & SANITIZE surfaces & equipment.
	Water, Tap	2 1/8 Cup	1 1/4 Qt	2 1/2 Qt	1 Gal 2 Cup		Heat water and chicken base to boiling point.
2	Base, Chicken Paste LS G-F	1 1/2 tsp	1 Tbsp 1 tsp	2 Tbsp 2 tsp	1/3 Cup		
3	Flour, All Purpose	1/4 Cup	2/3 Cup	1 1/4 Cup	2 1/2 Cup		Add flour to melted margarine and make roux. Add to hot stock, stir until thickened.
3	Margarine, Solids	1/4 Cup	2/3 Cup	1 1/4 Cup	2 1/2 Cup	Melted	trickeried.
	Salt, lodized	1/2 tsp	1.0 tsp	2.0 tsp	1 Tbsp 1 tsp		Add seasonings and simmer until thick and smooth.
4	Pepper, Black Ground	1/8 tsp	1/4 tsp	3/4 tsp	1 1/4 tsp		
	Seasoning, Poultry	1/8 tsp	1/4 tsp	3/4 tsp	1 1/2 tsp		

Gravy Poultry Hmd (Poultry Gravy)

	INGREDIENTS	SERVINGS 10	SERVINGS 25	SERVINGS 50	SERVINGS 100	INGREDIENT PREP	PREPARATION STEP
	Parsley, Dried	1/4 tsp	1/2 tsp	1.0 tsp	2.0 tsp		
5							Portion using 2 oz ladle.
6							For Milk & Cheese or non-hazardous items: Cook to internal temp of 145F/62C held for 15 sec.
7							CCP Maintain: Product held at >135F/57C Temperature should be taken every 2 hours during holding. *Maintaining at the proper temperature will present no food safety issue; long hot holding times can affect food quality.
8							CCP Cool: Product must reach 135F/57C to 70F/21C within 2 hrs and 70F/21C to 40F/4C within 4 hrs.
9							CCP Reheat: To internal temperature of 165F/74C held for at least 15 seconds.

Dressing Stuffing Bread Sage (Sage Bread Dressing)

COOK TIME	СООК ТЕМР	COOK-END TEMP	COOK METHOD	SERVING SIZE	ALLERGENS
60 Min	325.0 °F	145 °F	Bake	1/4 Cup	● Contains: AllergenWheat, AllergenSoy, Celery, AllergenMilk, Corn, Onion, Garlic, Chicken

		NUTRIENTS PER SERV	ING		
CALORIES	CARBOHYDRATES	PROTEIN	TOTAL FAT	CALCIUM	SODIUM
90 kcal	10 g	2 g	4.5 g	40 mg	150 mg

	INGREDIENTS	SERVINGS 10	SERVINGS 25	SERVINGS 50	SERVINGS 100	INGREDIENT PREP	PREPARATION STEP
1							WASH HANDS before beginning preparation & SANITIZE surfaces & equipment.
	Celery, Fresh	2 Tbsp 2 tsp	1/3 Cup	3/4 Cup	1 1/2 Cup	Diced	Saute onions & celery in margarine until light browned.
2	Onion, Yellow	1 Tbsp 1 tsp	3 Tbsp 3 tsp	1/2 Cup	1.0 Cup	Diced	
	Margarine, Solids	1.5 Oz	4 Oz	8 Oz	16 Oz		
	Water, Tap	1 1/2 Cup	3 3/4 Cup	2.0 Qt	3 3/4 Qt		Add water, base and seasonings to vegetables.
	Base, Chicken Paste LS G-F	1 1/2 tsp	1 Tbsp 1 tsp	2 Tbsp 2 tsp	1/3 Cup		
3	Seasoning, Poultry	0.5 Oz	0.5 Oz	0.5 Oz	0.5 Oz		
	Pepper, Black Ground	1/4 tsp	1/2 tsp	1 1/8 tsp	2 1/8 tsp		
	Sage, Rubbed	0.5 Oz	0.5 Oz	0.5 Oz	1 Oz		

Dressing Stuffing Bread Sage (Sage Bread Dressing)

	INGREDIENTS	SERVINGS 10	SERVINGS 25	SERVINGS 50	SERVINGS 100	INGREDIENT PREP	PREPARATION STEP
4	Bread White	6.25 slice	15.63 slice	31.25 slice	62.5 slice	Cubed	Add bread gradually to base mixture, tossing until thoroughly mixed. Scale dressing into greased pan(s). Bake for approximately 1 hour.
5							For Milk & Cheese or non-hazardous items: Cook to internal temp of 145F/62C held for 15 sec.
6							CCP Maintain: Product held at >135F/57C Temperature should be taken every 2 hours during holding. *Maintaining at the proper temperature will present no food safety issue; long hot holding times can affect food quality.
7							CCP Cool: Product must reach 135F/57C to 70F/21C within 2 hrs and 70F/21C to 40F/4C within 4 hrs.
8							CCP Reheat: To internal temperature of 165F/74C held for at least 15 seconds.

Bread White (White Bread)

SERVING UTENSIL	SERVING SIZE	ALLERGENS
Tongs	1 slice	● Contains: AllergenWheat

		NUTRIENTS PER SERV	ING		
CALORIES	CARBOHYDRATES	PROTEIN	TOTAL FAT	CALCIUM	SODIUM
70 kcal	13 g	3 g	1 g	40 mg	125 mg

	INGREDIENTS	SERVINGS 10	SERVINGS 25	SERVINGS 50	SERVINGS 100	PREPARATION STEP
1						WASH HANDS before beginning preparation & SANITIZE surfaces & equipment.
2						Portion according to serving size.
3						•

Potato Sweet Glazed f/Cnd (Glazed Sweet Potatoes)

СООК ТЕМР	соок метнор	SERVING UTENSIL	SERVING SIZE	ALLERGENS
350.0 °F	Bake	4z Spoodle	1/2 Cup	❸ Contains: Cinnamon, AllergenSoy, Potatoes, Sweet, AllergenMilk

		NUTRIENTS PER SERV	ING		
CALORIES	CARBOHYDRATES	PROTEIN	TOTAL FAT	CALCIUM	SODIUM
170 kcal	36 g	2 g	3 g	30 mg	65 mg

	INGREDIENTS	SERVINGS 10	SERVINGS 25	SERVINGS 50	SERVINGS 100	INGREDIENT PREP	PREPARATION STEP
1	Potato, Sweet Syrup Cnd	1 3/4 Qt	1 Gal 1 Cup	2 Gal 1 Cup	4 Gal 2 Cup	Drained	WASH HANDS before beginning preparation. SANITIZE surfaces & equipment. Arrange Potatoes in 12x20x2 pan(s) and include 1/2 of canned Syrup.
	Sugar, Brown Light	1/3 Cup	3/4 Cup	1 1/2 Cup	3 1/8 Cup		Mix Sugar, Margarine, and Cinnamon in other 1/2 of Syrup heat to boiling point.
2	Margarine, Solids	1 Oz	3 Oz	6 Oz	12 Oz	Melted	
	Cinnamon, Ground	1/4 tsp	1/2 tsp	1.0 tsp	2.0 tsp		
3							Pour over Potatoes. Bake immediately.
4							CCP Maintain >140F/60C. Temperature should be taken every 2 hours during holding.
5							*Maintaining at the proper temperature will present no food safety issue; long hot holding times can affect food quality. Refer to local or regional public health regulations for specific times.
6							CCP Cool: Product must reach 140F/60C to 70F/21C within 2 hrs and 70F/21C to 40F/4C within 4 hrs.

Potato Sweet Glazed f/Cnd (Glazed Sweet Potatoes)

	INGREDIENTS	SERVINGS 10	SERVINGS 25	SERVINGS 50	SERVINGS 100	INGREDIENT PREP	PREPARATION STEP
7							CCP Reheat: To internal temp of 165F/74C held 15 sec within 2 hrs - one time only
8							NOTES: 8 lbs fresh = 3 Qts can Sweet potatoes.
9							Cook Time: 50-60 min

Brussels Sprouts f/Frz (Brussels Sprouts)

COOK TIME	СООК ТЕМР	COOK TEMP COOK METHOD		ALLERGENS
8 Min	0.0 °F	Steam	1/2 Cup	Contains: AllergenMilk, AllergenSoy

		NUTRIENTS PER SERV	NG		
CALORIES	CARBOHYDRATES	PROTEIN	TOTAL FAT	CALCIUM	SODIUM
50 kcal	8 g	4 g	2 g	30 mg	30 mg

	INGREDIENTS	SERVINGS 10	SERVINGS 25	SERVINGS 50	SERVINGS 100	PREPARATION STEP
1						WASH HANDS before beginning preparation & SANITIZE surfaces & equipment.
	Brussels Sprouts, Frz	2 lb	5 lb	10 lb	20 lb	Steam or boil vegetables until tender, approximately 8-10 minutes. Add seasoning and mix well.
2	Margarine, Solids	1 Tbsp 2 tsp	1/4 Cup	1/2 Cup	1 Cup	
	Paprika	1/2 tsp	1 tsp	2 tsp	1 Tbsp 1 tsp	
3						CCP Maintain: Product held at >135F/57C Temperature should be taken every 2 hours during holding. *Maintaining at the proper temperature will present no food safety issue; long hot holding times can affect food quality.
4						CCP Cool: Product must reach 135F/57C to 70F/21C within 2 hrs and 70F/21C to 40F/4C within 4 hrs.
5						CCP Reheat: To internal temperature of 165F/74C held for at least 15 seconds.

Bread Wheat (Wheat Bread)

SERVING SIZE	ALLERGENS
1 slice	• Contains: AllergenWheat

		NUTRIENTS PER SERV	ING		
CALORIES	CARBOHYDRATES	PROTEIN	TOTAL FAT	CALCIUM	SODIUM
70 kcal	12 g	3 g	1 g	40 mg	120 mg

	INGREDIENTS	SERVINGS 10	SERVINGS 25	SERVINGS 50	SERVINGS 100	PREPARATION STEP
1						WASH HANDS before beginning preparation & SANITIZE surfaces & equipment.
2						Portion according to serving size.
3						

Margarine Spread Cup PC (Soft Margarine Cup)

SERVING SIZE	ALLERGENS
1 each	● Contains: AllergenMilk

NUTRIENTS PER SERVING							
CALORIES	CARBOHYDRATES	PROTEIN	TOTAL FAT	CALCIUM	SODIUM		
25 kcal	0 g	0 g	3 g	0 mg	35 mg		

	INGREDIENTS	SERVINGS 10	SERVINGS 25	SERVINGS 50	SERVINGS 100	PREPARATION STEP
1						WASH HANDS before beginning preparation & SANITIZE surfaces & equipment.
2						Portion according to serving size.
3						

Strawberries f/Frz & Pineapple f/JcPk (Strawberry & Pineapple)

COOK METHOD	SERVING SIZE	ALLERGENS
Thaw	1/2 Cup	❸ Contains: Strawberry, Pineapple

NUTRIENTS PER SERVING								
CALORIES	CARBOHYDRATES	PROTEIN	TOTAL FAT	CALCIUM	SODIUM			
60 kcal	15 g	0 g	0 g	10 mg	5 mg			

	INGREDIENTS	SERVINGS 10	SERVINGS 25	SERVINGS 50	SERVINGS 100	INGREDIENT PREP	PREPARATION STEP
1							WASH HANDS before beginning preparation & SANITIZE surfaces & equipment.
2	Strawberries, Sliced Unsweetened Frz	1 lb 3 Oz	3 lb	6 lb	12 lb	Thawed	Combine strawberries and pineapple. Portion and serve.
	Pineapple, Chunks JcPk	2 1/2 Cup	1 1/2 Qt	3 1/8 Qt	1 Gal 4 Cup		
3				-			CCP Maintain <40F/4C.

Milk 1% 8 flz PC (1% Milk)

SERVING SIZE	ALLERGENS
8 fl. oz	● Contains: AllergenMilk

NUTRIENTS PER SERVING								
CALORIES	CARBOHYDRATES	PROTEIN	TOTAL FAT	CALCIUM	SODIUM			
100 kcal	13 g	9 g	2.5 g	350 mg	110 mg			

	INGREDIENTS	SERVINGS 10	SERVINGS 25	SERVINGS 50	SERVINGS 100	PREPARATION STEP
1						WASH HANDS before beginning preparation & SANITIZE surfaces & equipment.
2						Portion according to serving size.
3						CCP Maintain <40F/4C.
4						

Soup Chicken Tortilla Hmd (Chicken Tortilla Soup)

СООК ТЕМР	COOK-END TEMP	соок метнор	SERVING SIZE	ALLERGENS
0.0 °F	145 °F	Cook	6 fl. oz	①Contains: Chicken, Corn, Onion, AllergenSulphites, Citrus, Garlic, AllergenMilk, Tomato

NUTRIENTS PER SERVING								
CALORIES	CARBOHYDRATES	PROTEIN	TOTAL FAT	CALCIUM	SODIUM			
150 kcal	15 g	13 g	5 g	75 mg	280 mg			

	INGREDIENTS	SERVINGS 10	SERVINGS 25	SERVINGS 50	SERVINGS 100	INGREDIENT PREP	PREPARATION STEP
	Chicken, Breast Bnls Sknls Large	1 lb 2 Oz	2 lb 14 Oz	5 lb 11 Oz	11 lb 6 Oz		WASH HANDS before beginning preparation & SANITIZE surfaces & equipment.
1	Oil, Olive	3/4 tsp	1 3/4 tsp	1 Tbsp	2 Tbsp 1 tsp		
	Garlic, Whole Fresh	1/2 tsp	1 1/2 tsp	1 Tbsp	2 Tbsp	Minced	
	Cumin, Ground	1/4 tsp	3/4 tsp	1 1/2 tsp	1 Tbsp		
	Chili Powder, Mild	3/4 tsp	1 3/4 tsp	1 Tbsp	2 Tbsp 1 tsp		In a large pot over medium heat, sauté the chicken in oil for 5 min. Add garlic and cumin, mix well.
2	Juice, Lemon RTS	1 Tbsp 1 tsp	3 Tbsp	1/3 Cup	3/4 Cup		
	Sauce, Salsa Mild RTS	1 1/4 Cup	3 Cup	1 1/2 Qt	3 Qt		
	Soup Broth Chicken f/Base	1 1/4 Qt	3 Qt	1 Gal 3 Cup	3 Gal		

Soup Chicken Tortilla Hmd (Chicken Tortilla Soup)

	INGREDIENTS	SERVINGS 10	SERVINGS 25	SERVINGS 50	SERVINGS 100	INGREDIENT PREP	PREPARATION STEP
	Corn, Whole Kernel Frz	1 1/4 Cup	3 Cup	1 1/2 Qt	3 Qt		
	Onion, Yellow	1 1/4 Cup	3 Cup	1 1/2 Qt	3 Qt		
	Chips Tortilla Yellow Bulk	2.5 Oz	6 Oz	12 Oz	1 lb 8 Oz		Add prepared chicken broth from base, corn, onions, chili powder, lemon juice and hot sauce. Reduce heat to low and simmer for 20-30 min.
3	Cheese, Monterey Jack Shredded	2.5 Oz	6 Oz	12 Oz	1 lb 8 Oz		
4							Break up some tortilla chips into individual bowls and pour soup over chips. Top with monterey jack cheese (optional).
5							For Milk & Cheese or non-hazardous items: Cook to internal temp of 145F/62C held for 15 sec.
6							CCP Maintain: Product held at >135F/57C Temperature should be taken every 2 hours during holding. *Maintaining at the proper temperature will present no food safety issue; long hot holding times can affect food quality.
7							CCP Cool: Product must reach 135F/57C to 70F/21C within 2 hrs and 70F/21C to 40F/4C within 4 hrs.
8							CCP Reheat: To internal temperature of 165F/74C held for at least 15 seconds.

Soup Broth Chicken f/Base (Chicken Broth)

СООК ТЕМР	COOK TEMP COOK METHOD		ALLERGENS		
0.0 °F	Boil	6 fl. oz	❸ Contains: Corn, Chicken, Garlic, Onion		

	NUTRIENTS PER SERVING										
CALORIES	CARBOHYDRATES	PROTEIN	TOTAL FAT	CALCIUM	SODIUM						
15 kcal	2 g	1 g	0 g	10 mg	120 mg						

	INGREDIENTS	SERVINGS 10	SERVINGS 25	SERVINGS 50	SERVINGS 100	PREPARATION STEP
1						WASH HANDS before beginning preparation & SANITIZE surfaces & equipment.
2	Base, Chicken Paste LS G-F	2 Tbsp	1/3 Cup	2/3 Cup	1 1/3 Cup	Heat Water and add Base, stirring until well dissolved, heated to *internal temp of 145F/62C held for 15 sec.
	Water, Tap	1 3/4 Qt	1 Gal 1 Cup	2 Gal 2 Cup	4 Gal 3 Cup	
3						CCP Maintain: Product held at >135F/57C Temperature should be taken every 2 hours during holding. *Maintaining at the proper temperature will present no food safety issue; long hot holding times can affect food quality.
4						CCP Cool: Product must reach 135F/57C to 70F/21C within 2 hrs and 70F/21C to 40F/4C within 4 hrs.
5		_				CCP Reheat: To internal temperature of 165F/74C held for at least 15 seconds.

Chips Tortilla Yellow Bulk (Tortilla Chips)

SERVING SIZE	ALLERGENS		
2 Oz	① Contains: Corn		

NUTRIENTS PER SERVING										
CALORIES	CARBOHYDRATES	PROTEIN	TOTAL FAT	CALCIUM	SODIUM					
270 kcal	39 g	5 g	12 g	75 mg	190 mg					

	INGREDIENTS	SERVINGS 10	SERVINGS 25	SERVINGS 50	SERVINGS 100	PREPARATION STEP
1						WASH HANDS before beginning preparation & SANITIZE surfaces & equipment.
2						Portion according to serving size.
3						

Taco Salad * (Beef Taco Salad)

COOK TEMP	COOK METHOD	SERVING SIZE	ALLERGENS		
0.0 °F	Pan Fry	1 each	Contains: AllergenMilk, Tomato, Beef		

NUTRIENTS PER SERVING										
CALORIES	CARBOHYDRATES	PROTEIN	TOTAL FAT	CALCIUM	SODIUM					
280 kcal	8 g	18 g	21 g	250 mg	570 mg					

	INGREDIENTS	SERVINGS 10	SERVINGS 25	SERVINGS 50	SERVINGS 100	PREPARATION STEP
1	Beef, Ground 80- 85/20-15 Raw	1 lb 10 Oz	4 lb	8 lb	16 lb	WASH HANDS before beginning preparation. SANITIZE surfaces & equipment. Preprep: Wash, drain, shred or tear Lettuce. Chop Onions and Tomatoes. Crumble and brown Beef with Chili Powder in skillet. Pour off fat.
'	Chili Powder, Mild	2 Tbsp 1 tsp	1/3 Cup	3/4 Cup	1 1/2 Cup	with Chili Fowder in Skillet. Four on fat.
2	Tomato Sauce, Cnd	2 1/3 Cup	1 1/2 Qt	3 Qt	1 Gal 3 Cup	Add Sauce and heat to *internal temp 165F for 15 sec.
3	Lettuce, Iceberg	1 Gal	2 Gal 3 Cup	5 Gal	10 Gal	Place 1 1/2 Cup Lettuce on platter. Place #12 Scp Meat mixture over Lettuce. Top with 1/2c of Tomato, 2 Tbs Onions and top with 2 Tbsp (1 oz) shredded Cheese.
3	Cheese, Cheddar Shredded	10.5 Oz	1 lb 10 Oz	3 lb 4 Oz	6 lb 8 Oz	
4						CCP - Maintain Meat Sauce >140F for only 4 hrs.
5			_			CCP - Cool Meat Mixture: Product must reach 140F to 70F within 2 hrs and 70F to 40F within 4 hrs.
6						CCP - Reheat Meat Mixture: To internal temp of 165F held 15 sec within 1 hr - one time only.

Chips Tortilla Yellow Bulk (Tortilla Chips)

SERVING SIZE	ALLERGENS		
1 Oz	⊕ Contains: Corn		

NUTRIENTS PER SERVING										
CALORIES	CARBOHYDRATES	PROTEIN	TOTAL FAT	CALCIUM	SODIUM					
130 kcal	20 g	3 g	6 g	40 mg	95 mg					

	INGREDIENTS	SERVINGS 10	SERVINGS 25	SERVINGS 50	SERVINGS 100	PREPARATION STEP
1						WASH HANDS before beginning preparation & SANITIZE surfaces & equipment.
2						Portion according to serving size.
3						

Margarine Spread Cup PC (Soft Margarine Cup)

SERVING SIZE	ALLERGENS			
1 each	€ Contains: AllergenMilk			

	NUTRIENTS PER SERVING									
CALORIES	CARBOHYDRATES	PROTEIN	TOTAL FAT	CALCIUM	SODIUM					
25 kcal	0 g	0 g	3 g	0 mg	35 mg					

	INGREDIENTS	SERVINGS 10	SERVINGS 25	SERVINGS 50	SERVINGS 100	PREPARATION STEP
1						WASH HANDS before beginning preparation & SANITIZE surfaces & equipment.
2						Portion according to serving size.
3						

Orange & Pineapple f/Cnd (Oranges & Pineapple)

COOK METHOD	SERVING SIZE	ALLERGENS		
Chill	1/2 Cup	④ Contains: Pineapple, Citrus		

	NUTRIENTS PER SERVING									
CALORIES	CARBOHYDRATES	PROTEIN	TOTAL FAT	CALCIUM	SODIUM					
60 kcal	16 g	1 g	0 g	20 mg	5 mg					

	INGREDIENTS	SERVINGS 10	SERVINGS 25	SERVINGS 50	SERVINGS 100	PREPARATION STEP
4	Orange, Mandarin JcPk	0.2 no. 10 can	0.5 no. 10 can	1 no. 10 can	2 no. 10 can	WASH HANDS before beginning preparation. SANITIZE surfaces & equipment. Pour undrained Mandarian Oranges into undrained Pineapple. Mix gently. Portion with slotted
1	Pineapple, Chunks JcPk	2 1/3 Cup	1 1/2 Qt	3 Qt	1 Gal 3 Cup	spoon. Chill.
2						CCP Keep chilled at 40F.

Milk 1% 8 flz PC (1% Milk)

SERVING SIZE	ALLERGENS
8 fl. oz	• Contains: AllergenMilk

NUTRIENTS PER SERVING									
CALORIES	CARBOHYDRATES	PROTEIN	TOTAL FAT	CALCIUM	SODIUM				
100 kcal	13 g	9 g	2.5 g	350 mg	110 mg				

	INGREDIENTS	SERVINGS 10	SERVINGS 25	SERVINGS 50	SERVINGS 100	PREPARATION STEP
1						WASH HANDS before beginning preparation & SANITIZE surfaces & equipment.
2						Portion according to serving size.
3						CCP Maintain <40F/4C.
4						

BBQ Chicken Breast Bnls (BBQ Chicken Breast)

COOK TIME	СООК ТЕМР	соок метнор	SERVING SIZE	ALLERGENS
60 Min	350.0 °F	Bake	3 Oz	①Contains: AllergenSulphites, Chicken, Tomato, AllergenWheat, AllergenSoy, Garlic, Mustard

NUTRIENTS PER SERVING									
CALORIES	CARBOHYDRATES	PROTEIN	TOTAL FAT	CALCIUM	SODIUM				
130 kcal	7 g	20 g	2.5 g	10 mg	200 mg				

	INGREDIENTS	SERVINGS 10	SERVINGS 25	SERVINGS 50	SERVINGS 100	PREPARATION STEP
1						WASH HANDS before beginning preparation & SANITIZE surfaces & equipment.
2	Chicken, Breast Bnls Sknls Large	2 lb 10 Oz	6 lb 8 Oz	13 lb	26 lb	Place Chicken on baking sheets.
3	Sauce, BBQ	2/3 Cup	1 1/2 Cup	3 1/8 Cup	1 1/2 Qt	Pour Barbecue Sauce over Chicken.
4						Bake 45-60 min in 350F.
5						For Whole, Cut, or Ground Poultry (e.g., Chicken, Turkey, Duck): Cook to internal temp of 165F/74C held for 15 sec.
6						CCP Maintain: Product held at >135F/57C Temperature should be taken every 2 hours during holding. *Maintaining at the proper temperature will present no food safety issue; long hot holding times can affect food quality.
7						CCP Cool: Product must reach 135F/57C to 70F/21C within 2 hrs and 70F/21C to 40F/4C within 4 hrs.
8						CCP Reheat: To internal temperature of 165F/74C held for at least 15 seconds.
9						Cook Time: 45-60 min

Potato Sweet Hash Bacon Apple Brussels (Harvest Hash)

СООК ТЕМР	COOK METHOD	SERVING SIZE	ALLERGENS
400.0 °F	Roast	1/2 Cup	Contains: Onion, Chicken, Corn, Potatoes, Sweet, AllergenSulphites, Pork & Products, Garlic, Apples

NUTRIENTS PER SERVING								
CALORIES	CARBOHYDRATES	PROTEIN	TOTAL FAT	CALCIUM	SODIUM			
110 kcal	18 g	3 g	4 g	40 mg	135 mg			

	INGREDIENTS	SERVINGS 10	SERVINGS 25	SERVINGS 50	SERVINGS 100	INGREDIENT PREP	PREPARATION STEP
1							WASH HANDS before beginning preparation & SANITIZE surfaces & equipment.
	Potato, Sweet Fresh	1 lb	2 lb 8 Oz	5 lb	10 lb	Cubed	In a large bowl combine vegetables, apples, oil, and seasonings. Toss to coat fruits & vegetables with the mixture. Pour into a large roasting pan.
	Brussels Sprouts, Frz	1 lb	2 lb 8 Oz	5 lb	10 lb	Halved	
	Onion, Yellow	0.25 each	0.63 each	1.25 each	2.5 each	Sliced	
2	Apple, Red Delicious	2 each	5 each	10 each	20 each	Sliced	
	Oil, Olive	2 Tbsp	1/3 Cup	2/3 Cup	1 1/4 Cup		
	Salt, Iodized	1/4 tsp	3/4 tsp	1 1/4 tsp	2 1/2 tsp		
	Pepper, Black Ground	1/2 tsp	1 1/4 tsp	2 1/2 tsp	1 Tbsp 2 tsp		
	Dill, Weed Dried	1.0 tsp	2 tsp	1 Tbsp 2 tsp	3 Tbsp 1 tsp		

Potato Sweet Hash Bacon Apple Brussels (Harvest Hash)

	INGREDIENTS	SERVINGS 10	SERVINGS 25	SERVINGS 50	SERVINGS 100	INGREDIENT PREP	PREPARATION STEP
	Water, Tap	1/3 Cup	1.0 Cup	1 3/4 Cup	3 1/2 Cup		Combine base with water to make a broth, and pour broth in to pan. Sprinkle chopped bacon evenly over vegetable apple mixture. Roast until vegetables are tender and browned slightly,
3	Bacon, Pork 18-26 ct	4 slice	10 slice	20 slice	40 slice	Chopped	stirring mixture halfway through cooking to distribute broth.
	Base, Chicken Paste LS G-F	1/4 tsp	3/4 tsp	1 1/2 tsp	1 Tbsp		
4	Parsley, Fresh	2 Tbsp 1 tsp	1/3 Cup	3/4 Cup	1 1/2 Cup	Chopped	Remove pan from oven, sprinkle fresh parsley over pan and stir to combine. Serve immediately.
5							CCP Maintain: Product held at >135F/57C Temperature should be taken every 2 hours during holding. *Maintaining at the proper temperature will present no food safety issue; long hot holding times can affect food quality.
6							CCP Cool: Product must reach 135F/57C to 70F/21C within 2 hrs and 70F/21C to 40F/4C within 4 hrs.
7							CCP Reheat: To internal temperature of 165F/74C held for at least 15 seconds.

Kale Seasoned f/Fresh (Seasoned Kale)

COOK METHOD	SERVING SIZE	ALLERGENS			
Boil	1/2 Cup	①Contains: AllergenSoy, AllergenMilk			

	NUTRIENTS PER SERVING							
CALORIES	CARBOHYDRATES	PROTEIN	TOTAL FAT	CALCIUM	SODIUM			
60 kcal	6 g	4 g	3 g	175 mg	250 mg			

	INGREDIENTS	SERVINGS 10	SERVINGS 25	SERVINGS 50	SERVINGS 100	PREPARATION STEP
1						WASH HANDS before beginning preparation & SANITIZE surfaces & equipment.
2	Kale, Fresh	2 lb 6 Oz	6 lb	12 lb	24 lb	Submerge Greens under water in a sanitized sink. Lift Greens out of water & shake. Repeat until all grit is off the Greens. Remove veins, coarse stems, & roots. Steam or boil. (If boiling the Greens, add Salt to cooking water instead of later.)
2	Margarine, Solids	1 Oz	2 Oz	4 Oz	8 Oz	Pour melted Margarine over greens. Sprinkle with Salt.
3	Salt, lodized	1.0 tsp	2 tsp	1 Tbsp 2 tsp	3 Tbsp	
4						Note: Beet greens, Chard, Kale, Mustard Greens, or Turnip Greens can be used in this recipe.
5						CCP Maintain: Product held at >135F/57C Temperature should be taken every 2 hours during holding. *Maintaining at the proper temperature will present no food safety issue; long hot holding times can affect food quality.
6						CCP Cool: Product must reach 135F/57C to 70F/21C within 2 hrs and 70F/21C to 40F/4C within 4 hrs.
7						CCP Reheat: To internal temperature of 165F/74C held for at least 15 seconds.

Bread Wheat (Wheat Bread)

SERVING SIZE	ALLERGENS
2 slice	• Contains: AllergenWheat

	NUTRIENTS PER SERVING								
CALORIES	CARBOHYDRATES	PROTEIN	TOTAL FAT	CALCIUM	SODIUM				
140 kcal	24 g	6 g	2.5 g	75 mg	240 mg				

	INGREDIENTS	SERVINGS 10	SERVINGS 25	SERVINGS 50	SERVINGS 100	PREPARATION STEP
1						WASH HANDS before beginning preparation & SANITIZE surfaces & equipment.
2						Portion according to serving size.
3						

Margarine Spread Cup PC (Soft Margarine Cup)

SERVING SIZE	ALLERGENS
1 each	€ Contains: AllergenMilk

		NUTRIENTS PER SERV	ING		
CALORIES	CARBOHYDRATES	PROTEIN	TOTAL FAT	CALCIUM	SODIUM
25 kcal	0 g	0 g	3 g	0 mg	35 mg

	INGREDIENTS	SERVINGS 10	SERVINGS 25	SERVINGS 50	SERVINGS 100	PREPARATION STEP
1						WASH HANDS before beginning preparation & SANITIZE surfaces & equipment.
2						Portion according to serving size.
3						

Peaches Spiced Slices Hot Cold f/Cnd (Spiced Peaches)

COOK METHOD	SERVING SIZE	ALLERGENS
Boil	1/2 Cup	❶Contains: Cinnamon, Corn, AllergenSoy, AllergenMilk, Peach

		NUTRIENTS PER SERV	ING		
CALORIES	CARBOHYDRATES	PROTEIN	TOTAL FAT	CALCIUM	SODIUM
130 kcal	31 g	1 g	1 g	10 mg	15 mg

	INGREDIENTS	SERVINGS 10	SERVINGS 25	SERVINGS 50	SERVINGS 100	PREPARATION STEP			
1						WASH HANDS before beginning preparation & SANITIZE surfaces & equipment.			
2	Peaches, Sliced JcPk	1 1/4 Qt	3 Qt	1 Gal 3 Cup	3 Gal	Drain fruit and reserve liquid. Measure drained liquid and water to make 2 quarts of liquid per 50 servings. Bring 3/4 of the total liquid to boiling point.			
3	Cornstarch	1/3 Cup	1.0 Cup	1 3/4 Cup	3 1/2 Cup	Mix remaining 1/4 of liquid with cornstarch and add gradually to hot liquid, while stirring with a wire whip. Cook until thick and clear.			
	Cinnamon, Ground	1/2 tsp	1 1/2 tsp	1 Tbsp	2 Tbsp	While still hot, add sugar, margarine and spices. Mix thoroughly and bring to boiling point.			
	Cloves, Ground	1/4 tsp	1/2 tsp	1 tsp	2 tsp				
4	Sugar, Granulated Bulk	2/3 Cup	1 1/2 Cup	3 Cup	1 1/2 Qt				
	Margarine, Solids	0.5 Oz	1 Oz	2 Oz	4 Oz				
	Nutmeg, Ground	1/2 tsp	1 tsp	2 tsp	1 Tbsp 1 tsp				

Peaches Spiced Slices Hot Cold f/Cnd (Spiced Peaches)

	INGREDIENTS	SERVINGS 10	SERVINGS 25	SERVINGS 50	SERVINGS 100	PREPARATION STEP
5						Carefully add drained fruit and mix carefully to avoid breaking or mashing fruit.
6						Serve warm
7						CCP Maintain: Product held at >135F/57C Temperature should be taken every 2 hours during holding. *Maintaining at the proper temperature will present no food safety issue; long hot holding times can affect food quality.
8						Discard unused product.
9						Note: If serving cold: Quick-chill after Step 5 and chill until served.

Milk 1% 8 flz PC (1% Milk)

SERVING SIZE	ALLERGENS
8 fl. oz	① Contains: AllergenMilk

		NUTRIENTS PER SERV	ING		
CALORIES	CARBOHYDRATES	PROTEIN TOTAL FAT		CALCIUM	SODIUM
100 kcal	13 g	9 g	2.5 g	350 mg	110 mg

	INGREDIENTS	SERVINGS 10	SERVINGS 25	SERVINGS 50	SERVINGS 100	PREPARATION STEP
1						WASH HANDS before beginning preparation & SANITIZE surfaces & equipment.
2						Portion according to serving size.
3						CCP Maintain <40F/4C.
4						

Beef Stir Fry f/Cubes & Frz Veg (Beef Stir Fry)

COOK	COOK	COOK-END	COOK	SERVING	ALLERGENS
TIME	TEMP	TEMP	METHOD	SIZE	
15 Min	375.0 °F	145 °F	Cook	1 Cup	●Contains: AllergenWheat, Carrots, Peppers Bell, Corn, Beef, Broccoli, AllergenSoy, Beans/Legumes, Mushroom, Garlic, Onion

	NUTRIENTS PER SERVING					
CALORIES	CARBOHYDRATES	PROTEIN TOTAL FAT		CALCIUM	SODIUM	
180 kcal	10 g	22 g	6 g	50 mg	320 mg	

	INGREDIENTS	SERVINGS 10	SERVINGS 25	SERVINGS 50	SERVINGS 100	INGREDIENT PREP	PREPARATION STEP
	Broccoli, Florets Frz	6.5 Oz	1 lb	2 lb	4 lb		WASH HANDS before beginning preparation & SANITIZE surfaces & equipment.
1	Carrot, Baby Frz	6.5 Oz	1 lb	2 lb	4 lb		
	Green Beans, Cut Frz	6.5 Oz	1 lb	2 lb	4 lb		
	Sugar, Granulated Bulk	1 1/8 tsp	3 tsp	1 Tbsp 2 tsp	3 Tbsp 2 tsp		Cook broccoli, carrots & green beans, in steamer or using another method, until about half way done.
2	Pepper, Black Ground	1/4 tsp	1/2 tsp	1 tsp	2 tsp		
	Cornstarch	1/3 Cup	3/4 Cup	1 1/2 Cup	3 Cup		

Beef Stir Fry f/Cubes & Frz Veg (Beef Stir Fry)

	INGREDIENTS	SERVINGS 10	SERVINGS 25	SERVINGS 50	SERVINGS 100	INGREDIENT PREP	PREPARATION STEP
	Base, Beef Paste LS G-F	1 1/4 tsp	1 Tbsp	2 Tbsp	1/4 Cup		
	Water, Tap	3 1/4 Cup	2 Qt	1 Gal	2 Gal		
	Sauce, Soy Bulk LS	3 Tbsp 1 tsp	1/2 Cup	1 Cup	2 Cup		
	Garlic, Whole Fresh	1/2 tsp	1 1/2 tsp	1 Tbsp	2 Tbsp	Minced	Sauce: Combine sugar, black pepper and cornstarch in steam-jacket or other kettle. Combine water, base and soy. Add gradually to dry ingredients and stir with wire whip over low heat. Cook and stir until mixture thickens and looks clear. Reduce heat.
	Onion, Yellow	2 Tbsp 1 tsp	1/3 Cup	3/4 Cup	1 1/2 Cup	Julienne	over low heat. Cook and still until mixture thickens and looks clear, reduce heat.
	Pepper, Red Fresh	1/3 Cup	1 Cup	2 Cup	1 Qt	Julienne	
3	Water Chestnuts, Sliced Cnd	1/3 Cup	1 Cup	2 Cup	1 Qt	Rinsed/Drained	
	Mushrooms, Pieces Cnd	1/3 Cup	1 Cup	2 Cup	1 Qt	Drained	
	Beef, Cubes Raw	2 lb 8 Oz	6 lb 4 Oz	12 lb 8 Oz	25 lb		
	Oil, Vegetable	1 Tbsp 2 tsp	1/4 Cup	1/2 Cup	1 Cup		
	Ginger, Ground	1/4 tsp	1/2 tsp	1 tsp	2 tsp		

Beef Stir Fry f/Cubes & Frz Veg (Beef Stir Fry)

	INGREDIENTS	SERVINGS 10	SERVINGS 25	SERVINGS 50	SERVINGS 100	INGREDIENT PREP	PREPARATION STEP
4							Meat and Vegetables with oil in fry pan, heat to about 375F/190C and stir fry beef until well browned. Add vegetables and stir-fry until veggies are tender crisp. Stir in sauce, ginger & garlic. Do not overcook as vegetables will become mushy. Serve immediately.
5							For Fresh Beef, Veal, and Lamb Cuts (Steaks, Roasts, Chops): Cook to internal temp of 145F/63C held for 15 sec.
6							CCP Maintain: Product held at >135F/57C Temperature should be taken every 2 hours during holding. *Maintaining at the proper temperature will present no food safety issue; long hot holding times can affect food quality.
7							CCP Cool: Product must reach 135F/57C to 70F/21C within 2 hrs and 70F/21C to 40F/4C within 4 hrs.
8							CCP Reheat: To internal temperature of 165F/74C held for at least 15 seconds.

Rice Brown Pilaf (Brown Rice Pilaf)

COOK TIME	SERVING SIZE	ALLERGENS
40 Min	1 #8 sc.	Contains: Rice, Onion, Garlic, Corn, Chicken

	NUTRIENTS PER SERVING										
CALORIES CARBOHYDRATES PROTEIN TOTAL FAT CALCIUM SODIUM											
120 kcal	25 g	3 g	0.5 g	20 mg	40 mg						

	INGREDIENTS	SERVINGS 10	SERVINGS 25	SERVINGS 50	SERVINGS 100	INGREDIENT PREP	PREPARATION STEP		
1	Rice, Brown Raw	1 1/3 Cup	3 1/4 Cup	1 3/4 Qt	3 1/4 Qt		WASH HANDS before beginning preparation & SANITIZE surfaces & equipment.		
	Rice, White Parboiled	1/3 Cup	3/4 Cup	1 2/3 Cup	3 1/4 Cup				
	Water, Tap	3 1/4 Cup	2 Qt	1 Gal	2 Gal		Place rice in steamtable pans.		
	Base, Chicken Paste LS G-F	2 tsp	1 Tbsp 2 tsp	3 Tbsp 1 tsp	1/3 Cup				
2	Pepper, Black Ground	1/8 tsp	1/8 tsp	1/4 tsp	1/2 tsp				
	Onion, Yellow	1 Tbsp	2 Tbsp 2 tsp	1/3 Cup	2/3 Cup	Chopped			
3							Bring chicken base, water, pepper and onions to a boil.		
4							Add 2.25qt. of hot stock mixture to each pan. Cover with foil or metal lid and bake at 350F/176C for 40 minutes.		

Rice Brown Pilaf (Brown Rice Pilaf)

	INGREDIENTS	SERVINGS 10	SERVINGS 25	SERVINGS 50	SERVINGS 100	INGREDIENT PREP	PREPARATION STEP
5							CCP Maintain: Product held at >135F/57C Temperature should be taken every 2 hours during holding. *Maintaining at the proper temperature will present no food safety issue; long hot holding times can affect food quality.
6							

Vegetable Mix Oriental f/Indv Frz (Oriental Mix Vegetables)

СООК ТЕМР	COOK METHOD	SERVING SIZE	ALLERGENS
0.0 °F	Steam	1/2 Cup	❶Contains: Onion, Broccoli, AllergenSoy, Mushroom, AllergenMilk, Beans/Legumes

	NUTRIENTS PER SERVING										
CALORIES	CALCIUM	SODIUM									
50 kcal	8 g	3 g	2 g	50 mg	25 mg						

	INGREDIENTS	SERVINGS 10	SERVINGS 25	SERVINGS 50	SERVINGS 100	INGREDIENT PREP	PREPARATION STEP
	Green Beans, Cut Frz	1 lb 0 Oz	2 lb 9 Oz	5 lb 2 Oz	10 lb 4 Oz		WASH HANDS before beginning preparation & SANITIZE surfaces & equipment.
	Broccoli, Florets Frz	10 Oz	1 lb 9 Oz	3 lb 2 Oz	6 lb 4 Oz		
1	Onion, Yellow	10 Oz	1 lb 9 Oz	3 lb 2 Oz	6 lb 4 Oz	Sliced	
	Mushrooms, Fresh	3.5 Oz	9 Oz	1 lb 2 Oz	2 lb 4 Oz	Sliced	
	Margarine, Solids	1 Tbsp 2 tsp	1/4 Cup	1/2 Cup	1 Cup		
2	Ginger, Ground	1 1/4 tsp	1 Tbsp	2 Tbsp	1/4 Cup		Steam or boil Vegetables until tender. Add Seasoning and mix well.
3							CCP Maintain: Product held at >135F/57C Temperature should be taken every 2 hours during holding. *Maintaining at the proper temperature will present no food safety issue; long hot holding times can affect food quality.

Vegetable Mix Oriental f/Indv Frz (Oriental Mix Vegetables)

	INGREDIENTS	SERVINGS 10	SERVINGS 25	SERVINGS 50	SERVINGS 100	INGREDIENT PREP	PREPARATION STEP	
4							CCP Reheat: To internal temperature of 165F/74C held for at least 15 seconds.	
5							CCP Cool: Product must reach 135F/57C to 70F/21C within 2 hrs and 70F/21C to 40F/4C within 4 hrs.	

Roll Wheat f/RTB Dough (Wheat Dinner Roll)

COOK TIME	COOK TIME COOK TEMP COOK-END TEN		COOK METHOD	SERVING SIZE	ALLERGENS		
20 Min	350.0 °F	145 °F	Bake	1 each	● Contains: AllergenWheat, AllergenSoy		

	NUTRIENTS PER SERVING										
CALORIES CARBOHYDRATES PROTEIN TOTAL FAT CALCIUM SODIUM											
110 kcal	22 g	4 g	2 g	50 mg	230 mg						

	INGREDIENTS	SERVINGS 10	SERVINGS 25	SERVINGS 50	SERVINGS 100	PREPARATION STEP
1						WASH HANDS before beginning preparation & SANITIZE surfaces & equipment.
2						Prepare product as per package instructions.
3	Roll Dough, Whole Wheat	10 each	25 each	50 each	100 each	Place rolls 2 inches apart on baking sheet and bake at 350F/177C until golden brown.
4						For Milk & Cheese or non-hazardous items: Cook to internal temp of 145F/62C held for 15 sec.
5						CCP Maintain <40F/4C

Margarine Spread Cup PC (Soft Margarine Cup)

SERVING SIZE	ALLERGENS
1 each	● Contains: AllergenMilk

NUTRIENTS PER SERVING										
CALORIES	CARBOHYDRATES	PROTEIN	TOTAL FAT	CALCIUM	SODIUM					
25 kcal	0 g	0 g	3 g	0 mg	35 mg					

	INGREDIENTS	SERVINGS 10	SERVINGS 25	SERVINGS 50	SERVINGS 100	PREPARATION STEP
1						WASH HANDS before beginning preparation & SANITIZE surfaces & equipment.
2						Portion according to serving size.
3						

Gelatin Orange Pineapple (Orange Pineapple Gelatin)

соок метнор	SERVING SIZE	ALLERGENS
Mix & Chill	1 (2x3)	❸ Contains: Pineapple, Citrus, Pork & Products

NUTRIENTS PER SERVING										
CALORIES	CARBOHYDRATES	PROTEIN	TOTAL FAT	CALCIUM	SODIUM					
100 kcal	25 g	3 g	0 g	30 mg	95 mg					

	INGREDIENTS	SERVINGS 10	SERVINGS 25	SERVINGS 50	SERVINGS 100	INGREDIENT PREP	PREPARATION STEP
1							WASH HANDS before beginning preparation & SANITIZE surfaces & equipment.
2	Gelatin, Dry Citrus	6 Oz	0 lb 15 Oz	1 lb 14 Oz	3 lb 12 Oz		Dissolve gelatin in hot water.
	Water, Tap	2 2/3 Cup	1 3/4 Qt	3 1/4 Qt	1 Gal 4 Cup	Hot	
	Orange, Mandarin JcPk	10 Oz	1 lb 9 Oz	3 lb 2 Oz	6 lb 4 Oz	Drained	Add drained oranges, orange juice, and drained pineapples to gelatin.
3	Juice Orange f/BIB 6 flz	2/3 Cup	1 2/3 Cup	3 1/3 Cup	1 3/4 Qt	Prepared	
	Pineapple, Chunks JcPk	10 Oz	1 lb 9 Oz	3 lb 2 Oz	6 lb 4 Oz	Drained	
4	Lettuce, Green Leaf	12 Oz	1 lb 14 Oz	3 lb 12 Oz	7 lb 8 Oz		Mix well, pour into pan(s and chill overnight. Serve 2x3" portion on lettuce leaf liner.
5							CCP Maintain <40F/4C

Juice Orange f/BIB 6 flz (Orange Juice)

COOK METHOD	SERVING SIZE	ALLERGENS
Make	6 fl. oz	● Contains: Citrus

NUTRIENTS PER SERVING										
CALORIES	CARBOHYDRATES	PROTEIN	TOTAL FAT	CALCIUM	SODIUM					
60 kcal	14 g	1 g	0 g	20 mg	10 mg					

	INGREDIENTS	SERVINGS 10	SERVINGS 25	SERVINGS 50	SERVINGS 100	PREPARATION STEP
1						WASH HANDS before beginning preparation & SANITIZE surfaces & equipment.
2	Water, Tap	1 1/2 Qt	3 3/4 Qt	1 Gal 5 Cup	3 Gal 5 Cup	Prepare product as per package instructions.
	Juice, Orange Conc BIB 4:1	1 1/2 Cup	3 3/4 Cup	2.0 Qt	3 3/4 Qt	
3						+CCP - Serve Chilled <40F/4C.

Milk 1% 8 flz PC (1% Milk)

SERVING SIZE	ALLERGENS
8 fl. oz	• Contains: AllergenMilk

NUTRIENTS PER SERVING										
CALORIES	CARBOHYDRATES	PROTEIN	TOTAL FAT	CALCIUM	SODIUM					
100 kcal	13 g	9 g	2.5 g	350 mg	110 mg					

	INGREDIENTS	SERVINGS 10	SERVINGS 25	SERVINGS 50	SERVINGS 100	PREPARATION STEP
1						WASH HANDS before beginning preparation & SANITIZE surfaces & equipment.
2						Portion according to serving size.
3						CCP Maintain <40F/4C.
4						•

Pork Carnitas Flour Tortilla f/Loin (Carnitas)

COOK TIME	COOK-END TEMP	СООК МЕТНОД	SERVING SIZE	ALLERGENS
240 Min	145 °F	Bake	2 each	①Contains: Pork & Products, AllergenWheat, Garlic

		NUTRIENTS PER SERV	ING		
CALORIES	CARBOHYDRATES	PROTEIN	TOTAL FAT	CALCIUM	SODIUM
320 kcal	33 g	19 g	13 g	50 mg	360 mg

	INGREDIENTS	SERVINGS 10	SERVINGS 25	SERVINGS 50	SERVINGS 100	INGREDIENT PREP	PREPARATION STEP
1							WASH HANDS before beginning preparation & SANITIZE surfaces & equipment.
	Pepper, Chile Green Cnd	1/2 Cup	1 1/4 Cup	2 1/2 Cup	1 1/4 Qt	Chopped Combine green chilies and seasonings.	
	Chili Powder, Mild	1 Tbsp	2 Tbsp 2 tsp	1/3 Cup	2/3 Cup		
2	Oregano, Dry	1/4 tsp	3/4 tsp	1 1/4 tsp	2 1/2 tsp		
	Cumin, Ground	1/8 tsp	1/2 tsp	3/4 tsp	1 3/4 tsp		
	Garlic, Whole Fresh	1/2 tsp	1 1/4 tsp	2 1/2 tsp	1 Tbsp 2 tsp	Minced	
3	Pork, Loin Bnls	2 lb	5 lb	10 lb	20 lb		Place pork in a pan. Spread seasoning mixture on top of the pork. Cover pan tightly with aluminum foil & bake for 3 1/2 to 4 hours until the meat is tender and falls apart. Use fork to shred pork.

Pork Carnitas Flour Tortilla f/Loin (Carnitas)

	INGREDIENTS	SERVINGS 10	SERVINGS 25	SERVINGS 50	SERVINGS 100	INGREDIENT PREP	PREPARATION STEP
4	Tortilla Flour 6 in	20 each	50 each	100 each	200 each		At time of service, portion 1 1/2 oz meat on each tortilla, serving 2 per person unless otherwise instructed.
5							For Fresh Pork and Ham Cuts: Cook to internal temp of 145F/63C held for 15 sec.
6							CCP Maintain: Product held at >135F/57C Temperature should be taken every 2 hours during holding. *Maintaining at the proper temperature will present no food safety issue; long hot holding times can affect food quality.
7							CCP Cool: Product must reach 135F/57C to 70F/21C within 2 hrs and 70F/21C to 40F/4C within 4 hrs.
8							CCP Reheat: To internal temperature of 165F/74C held for at least 15 seconds.

Tortilla Flour 6 in (Flour Tortilla)

SERVING SIZE	ALLERGENS
1 each	● Contains: AllergenWheat

		NUTRIENTS PER SERV	ING		
CALORIES	CARBOHYDRATES	PROTEIN	TOTAL FAT	CALCIUM	SODIUM
90 kcal	16 g	3 g	2 g	20 mg	140 mg

	INGREDIENTS	SERVINGS 10	SERVINGS 25	SERVINGS 50	SERVINGS 100	PREPARATION STEP
1						WASH HANDS before beginning preparation & SANITIZE surfaces & equipment.
2						Portion according to serving size.
3						

Beans Ranchero (Ranchero Beans)

COOK	COOK-END	COOK	SERVING	ALLERGENS
TIME	TEMP	METHOD	SIZE	
40 Min	145 °F	Simmer	1/2 Cup	❶Contains: Onion, Tomato, Peppers Bell, AllergenSoy, AllergenWheat, AllergenMilk, Garlic, Beans/Legumes

		NUTRIENTS PER SERV	ING		
CALORIES	CARBOHYDRATES	PROTEIN	TOTAL FAT	CALCIUM	SODIUM
150 kcal	25 g	8 g	2.5 g	75 mg	310 mg

	INGREDIENTS	SERVINGS 10	SERVINGS 25	SERVINGS 50	SERVINGS 100	INGREDIENT PREP	PREPARATION STEP	
1							WASH HANDS before beginning preparation & SANITIZE surfaces & equipment.	
	Onion, Yellow	1/3 Cup	3/4 Cup	1 1/2 Cup	3 Cup	Diced	Sauté onion and pepper in margarine until softened.	
2	Pepper, Green Fresh	1/3 Cup	3/4 Cup	1 1/2 Cup	3 Cup	Diced		
	Margarine, Solids	1 Tbsp 2 tsp	1/4 Cup	1/2 Cup	1 Cup			
	Flour, All Purpose	1 3/4 tsp	1 Tbsp 2 tsp	3 Tbsp	1/3 Cup		Add flour and seasonings; stir until well blended.	
3	Garlic, Powder	1 1/4 tsp	1 Tbsp	2 Tbsp	1/4 Cup			
	Chili Powder, Mild	1 1/4 tsp	1 Tbsp	2 Tbsp	1/4 Cup			

Beans Ranchero (Ranchero Beans)

	INGREDIENTS	SERVINGS 10	SERVINGS 25	SERVINGS 50	SERVINGS 100	INGREDIENT PREP	PREPARATION STEP
	Salt, Iodized	1/8 tsp	1/4 tsp	1/2 tsp	1 tsp		
	Parsley, Dried	1 1/4 tsp	1 Tbsp	2 Tbsp	1/4 Cup		
	Thyme, Ground	1/2 tsp	1 tsp	2 tsp	1 Tbsp 1 tsp		
	Beans Pinto f/Dry	1 Qt	2 1/2 Qt	1 Gal 2 Cup	2 Gal 3 Cup	Prepared	Add tomato and beans bring to a boil. Reduce and simmer for 20 minutes.
	Tomato, Diced Cnd	2 1/3 Cup	1 1/2 Qt	3 Qt	1 Gal 3 Cup		
5							For Milk & Cheese or non-hazardous items: Cook to internal temp of 145F/62C held for 15 sec.
6							CCP Maintain: Product held at >135F/57C Temperature should be taken every 2 hours during holding. *Maintaining at the proper temperature will present no food safety issue; long hot holding times can affect food quality.
7							CCP Cool: Product must reach 135F/57C to 70F/21C within 2 hrs and 70F/21C to 40F/4C within 4 hrs.
8							CCP Reheat: To internal temperature of 165F/74C held for at least 15 seconds.

Beans Pinto f/Dry (Pinto Beans)

COOK TIME	COOK TEMP	COOK-END TEMP	COOK METHOD	SERVING SIZE	ALLERGENS
120 Min	0.0 °F	145 °F	Boil	1/2 Cup	①Contains: Beans/Legumes

NUTRIENTS PER SERVING										
CALORIES	CARBOHYDRATES	PROTEIN	TOTAL FAT	CALCIUM	SODIUM					
130 kcal	24 g	9 g	0 g	50 mg	160 mg					

	INGREDIENTS	SERVINGS 10	SERVINGS 25	SERVINGS 50	SERVINGS 100	PREPARATION STEP
1						WASH HANDS before beginning preparation & SANITIZE surfaces & equipment.
2	Beans, Pinto Dry	13.5 Oz	2 lb 2 Oz	4 lb 3 Oz	8 lb 6 Oz	Sort through dried beans to remove any debris. Rinse thoroughly.
2	Water, Tap	2 Qt	1 Gal 2 Cup	2 Gal 3 Cup	5 Gal	
3						Place beans in a large pot or steam-jacketed kettle and cover with water.
4						Bring water to a boil and skim any foam off the top. Reduce heat to a slow simmer and occasionally stir gently.
5	Salt, Iodized	1/2 tsp	1 1/2 tsp	1 Tbsp	2 Tbsp	Cook for approximately 2 hours or until beans are just slightly tender. Add salt and continue cooking until desired consistency is reached. Drain well.
6						For Milk & Cheese or non-hazardous items: Cook to internal temp of 145F/62C held for 15 sec.
7						CCP Maintain: Product held at >135F/57C Temperature should be taken every 2 hours during holding. *Maintaining at the proper temperature will present no food safety issue; long hot holding times can affect food quality.

Beans Pinto f/Dry (Pinto Beans)

	INGREDIENTS	SERVINGS 10	SERVINGS 25	SERVINGS 50	SERVINGS 100	PREPARATION STEP
8						CCP Cool: Product must reach 135F/57C to 70F/21C within 2 hrs and 70F/21C to 40F/4C within 4 hrs.
9						CCP Reheat: To internal temperature of 165F/74C held for at least 15 seconds.
10						Note: Soaking beans in water overnight can reduce cooking time, if desired.

Peppers & Onions f/Fresh (Peppers & Onions)

COOK METHOD	SERVING SIZE	ALLERGENS		
Grill	1/2 Cup	● Contains: Peppers Bell, Onion		

NUTRIENTS PER SERVING										
CALORIES	CARBOHYDRATES	PROTEIN	TOTAL FAT	CALCIUM	SODIUM					
50 kcal	8 g	2 g	2.5 g	20 mg	5 mg					

	INGREDIENTS	SERVINGS 10	SERVINGS 25	SERVINGS 50	SERVINGS 100	INGREDIENT PREP	PREPARATION STEP
1							WASH HANDS before beginning preparation & SANITIZE surfaces & equipment.
	Onion, Yellow	1 lb 3 Oz	3 lb	6 lb	12 lb	Sliced	Cook onion and peppers with oil on grill until desired tenderness.
2	Pepper, Green Fresh	1 lb 3 Oz	3 lb	6 lb	12 lb	Julienne	
	Oil, Vegetable	1 Tbsp 2 tsp	1/4 Cup	1/2 Cup	1 Cup		
3							CCP Maintain: Product held at >135F/57C Temperature should be taken every 2 hours during holding. *Maintaining at the proper temperature will present no food safety issue; long hot holding times can affect food quality.
4							CCP Cool: Product must reach 135F/57C to 70F/21C within 2 hrs and 70F/21C to 40F/4C within 4 hrs.
5							CCP Reheat: To internal temperature of 165F/74C held for at least 15 seconds.

Garnish Lettuce Shredded (Shredded Lettuce Garnish)

COOK METHOD	SERVING SIZE	ALLERGENS
Chill	1/4 Cup	None

NUTRIENTS PER SERVING										
CALORIES	CARBOHYDRATES	PROTEIN	TOTAL FAT	CALCIUM	SODIUM					
5 kcal	2 g	0 g	0 g	10 mg	5 mg					

	INGREDIENTS	SERVINGS 10	SERVINGS 25	SERVINGS 50	SERVINGS 100	INGREDIENT PREP	PREPARATION STEP
1							WASH HANDS before beginning preparation & SANITIZE surfaces & equipment.
2							WASH ALL PRODUCE under cool, running water. Drain well.
3	Lettuce, Iceberg	14.5 Oz	2 lb 4 Oz	4 lb 8 Oz	9 lb	Shredded	Serve 1/2 cup per portion.
4							CCP Maintain <40F/4C

Margarine Spread Cup PC (Soft Margarine Cup)

SERVING SIZE	ALLERGENS
1 each	€ Contains: AllergenMilk

NUTRIENTS PER SERVING										
CALORIES	CARBOHYDRATES	PROTEIN	TOTAL FAT	CALCIUM	SODIUM					
25 kcal	0 g	0 g	3 g	0 mg	35 mg					

	INGREDIENTS	SERVINGS 10	SERVINGS 25	SERVINGS 50	SERVINGS 100	PREPARATION STEP
1						WASH HANDS before beginning preparation & SANITIZE surfaces & equipment.
2						Portion according to serving size.
3						

Pico de Gallo f/Fresh (Pico de Gallo)

COOK METHOD	SERVING SIZE	ALLERGENS
Make	1 #12 sc.	①Contains: Tomato, Garlic, Onion

	NUTRIENTS PER SERVING											
CALORIES	CARBOHYDRATES	PROTEIN	TOTAL FAT	CALCIUM	SODIUM							
10 kcal	3 g	1 g	0 g	10 mg	15 mg							

	INGREDIENTS	SERVINGS 10	SERVINGS 25	SERVINGS 50	SERVINGS 100	INGREDIENT PREP	PREPARATION STEP
1							WASH HANDS before beginning preparation & SANITIZE surfaces & equipment.
	Tomato, Fresh	14.5 Oz	2 lb 4 Oz	4 lb 8 Oz	9 lb	Diced	WASH ALL PRODUCE under cool, running water. Drain well.
	Onion, Red/Burmuda	3 Oz	8 Oz	1 lb	2 lb	Chopped Fine	
	Cilantro, Raw Bunch	2 tsp	2 Tbsp	1/4 Cup	1/2 Cup	Chopped Fine	
2	Pepper, Jalapeno Cnd	2 tsp	2 Tbsp	1/4 Cup	1/2 Cup	Chopped Fine	
	Garlic, Whole Fresh	1/2 tsp	1 1/4 tsp	2 1/2 tsp	1 Tbsp 2 tsp	Minced	
	Garlic, Powder	1/4 tsp	3/4 tsp	1 1/4 tsp	2 1/2 tsp		
	Cumin, Ground	1/4 tsp	3/4 tsp	1 1/4 tsp	2 1/2 tsp		
3							Combine all Ingredients.
4							CCP Maintain <40F/4C.

Pear Halves Cinnamon JcPk Cnd (Cinnamon Pears)

COOK METHOD	SERVING UTENSIL	SERVING SIZE	ALLERGENS
Chill	4z Spoodle	1/2 Cup	•Contains: Cinnamon, Pear

	NUTRIENTS PER SERVING										
CALORIES	CARBOHYDRATES	PROTEIN	TOTAL FAT	CALCIUM	SODIUM						
70 kcal	17 g	0 g	0 g	20 mg	10 mg						

	INGREDIENTS	SERVINGS 10	SERVINGS 25	SERVINGS 50	SERVINGS 100	INGREDIENT PREP	PREPARATION STEP
1							*WASH HANDS before beginning preparation & SANITIZE surfaces & equipment.
2	Pears, Halves JcPk	1 1/4 Qt	3 1/4 Qt	1 Gal 4 Cup	3 Gal 2 Cup	Drained	Place 2 pear halves in each serving bowl.
3	Cinnamon, Ground	1 1/4 tsp	1 Tbsp	2 Tbsp	1/4 Cup		Sprinkle cinnamon on each portion.
4		-					CCP Maintain <40F/4C

Milk 1% 8 flz PC (1% Milk)

SERVING SIZE	ALLERGENS
8 fl. oz	④ Contains: AllergenMilk

	NUTRIENTS PER SERVING										
CALORIES	CARBOHYDRATES	PROTEIN	TOTAL FAT	CALCIUM	SODIUM						
100 kcal	13 g	9 g	2.5 g	350 mg	110 mg						

	INGREDIENTS	SERVINGS 10	SERVINGS 25	SERVINGS 50	SERVINGS 100	PREPARATION STEP
1						WASH HANDS before beginning preparation & SANITIZE surfaces & equipment.
2						Portion according to serving size.
3						CCP Maintain <40F/4C.
4						

Lasagna Chicken (Chicken Lasagna)

COOK TIME	СООК ТЕМР	COOK METHOD	SERVING SIZE	ALLERGENS
45 Min	350.0 °F	Bake	1 (3x4)	● Contains: AllergenMilk, Onion, Tomato, Garlic, AllergenEggs, AllergenWheat, Chicken

	NUTRIENTS PER SERVING										
CALORIES	CARBOHYDRATES	PROTEIN	TOTAL FAT	CALCIUM	SODIUM						
320 kcal	28 g	30 g	10 g	300 mg	610 mg						

	INGREDIENTS	SERVINGS 10	SERVINGS 25	SERVINGS 50	SERVINGS 100	INGREDIENT PREP	PREPARATION STEP
1	Oil, Vegetable	1 1/4 tsp	1 Tbsp	2 Tbsp	1/4 Cup		WASH HANDS before beginning preparation & SANITIZE surfaces &
•	Onion, Yellow	1/3 Cup	1 Cup	2 Cup	1 Qt	Diced	equipment.
	Tomato Sauce, Cnd	2 1/3 Cup	1 1/2 Qt	3 Qt	1 Gal 3 Cup		Pour Oil into large pot. Sauté Onions in Oil. Drain excess fat.
	Tomato Paste, Cnd	3/4 Cup	2 Cup	1 Qt	2 Qt		
	Pepper, Black Ground	1/4 tsp	1/2 tsp	1 tsp	2 tsp		
2	Garlic, Powder	1/4 tsp	1/2 tsp	1 tsp	2 tsp		
2	Oregano, Dry	1/2 tsp	1 tsp	2 tsp	1 Tbsp 1 tsp		
	Basil, Dried Leaves	1/4 tsp	1/2 tsp	1 tsp	2 tsp		
	Chicken, Meat Pulled Ckd	1 lb 3 Oz	3 lb	6 lb	12 lb		

Lasagna Chicken (Chicken Lasagna)

	INGREDIENTS	SERVINGS 10	SERVINGS 25	SERVINGS 50	SERVINGS 100	INGREDIENT PREP	PREPARATION STEP
3	Pasta, Lasagna Dry	8.5 Oz	1 lb 5 Oz	2 lb 11 Oz	5 lb 6 Oz		Add Tomato products, Pepper, Garlic Powder, Oregano, Basil, & Chicken. Continue cooking, about 30 min, stirring occasionally.
	Cheese, Mozzarella Shredded	9.5 Oz	1 lb 8 Oz	3 lb	6 lb	Shredded	Prepare Pasta per package directions. Drain.
4	Cheese, Parmesan Grated	1/3 Cup	3/4 Cup	1 1/2 Cup	3 Cup		
	Cottage Cheese, 2% Fat	6.5 Oz	1 lb	2 lb	4 lb		
5							Combine Cheeses. Use immediately or chill. In greased counter pans: Arrange Chicken & Sauce, Pasta, and Cheeses in overlapping layers. Repeat Sauce, Pasta, and Cheese. Spoon remainder of Chicken & Sauce on top. Bake immediately or chill. Bake at 350F/176C for 40-45 min.
6							Casseroles & Reheated Leftovers: Cook to internal temp of 165F/74C held for 15 sec.
7							CCP Maintain: Product held at >135F/57C Temperature should be taken every 2 hours during holding. *Maintaining at the proper temperature will present no food safety issue; long hot holding times can affect food quality.
8							CCP Cool: Product must reach 135F/57C to 70F/21C within 2 hrs and 70F/21C to 40F/4C within 4 hrs.
9							CCP Reheat: To internal temperature of 165F/74C held for at least 15 seconds.
10							

Zucchini Parmesan (Zucchini Parmesan)

COOK TIME	СООК ТЕМР	COOK-END TEMP	COOK METHOD	SERVING SIZE	ALLERGENS
20 Min	325.0 °F	145 °F	Bake	1 Cup	● Contains: Garlic, AllergenMilk, AllergenSoy

		NUTRIENTS PER SERV	ING		
CALORIES	CARBOHYDRATES	PROTEIN	TOTAL FAT	CALCIUM	SODIUM
90 kcal	9 g	4 g	5 g	75 mg	110 mg

	INGREDIENTS	SERVINGS 10	SERVINGS 25	SERVINGS 50	SERVINGS 100	PREPARATION STEP
1						WASH HANDS before beginning preparation & SANITIZE surfaces & equipment.
2	Zucchini, Frz	4 lb 13 Oz	12 lb	24 lb	48 lb	Steam or boil vegetables until just tender, approximately 3 min.
	Margarine, Solids	1.5 Oz	4 Oz	8 Oz	1 lb	Melt margarine with parmesan and spices. Drizzle margarine mixture over squash and gently fold in to coat squash. Bake for approximately 20 min.
	Garlic, Powder	3/4 tsp	2 tsp	1 Tbsp 1 tsp	2 Tbsp 2 tsp	
3	Pepper, Black Ground	1/2 tsp	1 tsp	2 tsp	1 Tbsp 1 tsp	
	Cheese, Parmesan Grated	1/3 Cup	1 Cup	2 Cup	1 Qt	
4						CCP Maintain: Product held at >135F/57C Temperature should be taken every 2 hours during holding. *Maintaining at the proper temperature will present no food safety issue; long hot holding times can affect food quality.

Zucchini Parmesan (Zucchini Parmesan)

	INGREDIENTS	SERVINGS 10	SERVINGS 25	SERVINGS 50	SERVINGS 100	PREPARATION STEP
5						CCP Cool: Product must reach 135F/57C to 70F/21C within 2 hrs and 70F/21C to 40F/4C within 4 hrs.
6						CCP Reheat: To internal temperature of 165F/74C held for at least 15 seconds.

Breadstick Garlic Whole Grain 6in (Garlic Whole Grain Breadstick)

COOK TIME	СООК ТЕМР	COOK METHOD	SERVING SIZE	ALLERGENS
4 Min	375.0 °F	Heat	1 each	①Contains: AllergenWheat, AllergenMilk, Garlic

		NUTRIENTS PER SERV	ING		
CALORIES	CARBOHYDRATES	PROTEIN	TOTAL FAT	CALCIUM	SODIUM
100 kcal	16 g	5 g	1.5 g	40 mg	140 mg

	INGREDIENTS	SERVINGS 10	SERVINGS 25	SERVINGS 50	SERVINGS 100	PREPARATION STEP
1						WASH HANDS before beginning preparation & SANITIZE surfaces & equipment.
2						Prepare product as per package instructions.
3						Portion according to serving size.
4						

Margarine Spread Cup PC (Soft Margarine Cup)

SERVING SIZE	ALLERGENS
1 each	● Contains: AllergenMilk

		NUTRIENTS PER SERV	ING		
CALORIES	CARBOHYDRATES	PROTEIN	TOTAL FAT	CALCIUM	SODIUM
25 kcal	0 g	0 g	3 g	0 mg	35 mg

	INGREDIENTS	SERVINGS 10	SERVINGS 25	SERVINGS 50	SERVINGS 100	PREPARATION STEP
1						WASH HANDS before beginning preparation & SANITIZE surfaces & equipment.
2						Portion according to serving size.
3						

Peaches Halves f/Cnd (Chilled Peaches)

СООК ТЕМР	SERVING SIZE	ALLERGENS
0.0 °F	1/2 Cup	① Contains: Peach

NUTRIENTS PER SERVING										
CALORIES	CARBOHYDRATES	PROTEIN	TOTAL FAT	CALCIUM	SODIUM					
60 kcal	16 g	1 g	0 g	10 mg	10 mg					

	INGREDIENTS	SERVINGS 10	SERVINGS 25	SERVINGS 50	SERVINGS 100	PREPARATION STEP
1						WASH HANDS before beginning preparation & SANITIZE surfaces & equipment.
2	Peaches, Halves JcPk	1 1/4 Qt	3 1/4 Qt	1 Gal 4 Cup	3 Gal 2 Cup	Lightly drain fruit. Portion using 1/2 cup solid spoodle or #10 scoop.
3						Refrigerate until service.
4						CCP Maintain <40F/4C

Milk 1% 8 flz PC (1% Milk)

SERVING SIZE	ALLERGENS
8 fl. oz	● Contains: AllergenMilk

NUTRIENTS PER SERVING										
CALORIES	CARBOHYDRATES	PROTEIN TOTAL FAT		CALCIUM	SODIUM					
100 kcal	13 g	9 g	2.5 g	350 mg	110 mg					

	INGREDIENTS	SERVINGS 10	SERVINGS 25	SERVINGS 50	SERVINGS 100	PREPARATION STEP
1						WASH HANDS before beginning preparation & SANITIZE surfaces & equipment.
2						Portion according to serving size.
3						CCP Maintain <40F/4C.
4						

Tuna Noodle Casserole (Tuna Noodle Casserole)

COOK	COOK	COOK-END	COOK	SERVING	ALLERGENS
TIME	TEMP	TEMP	METHOD	SIZE	
45 Min	350.0 °F	165 °F	Bake	1 Cup	❶Contains: AllergenEggs, Corn, AllergenWheat, AllergenMilk, AllergenFish, Peas, Celery, Garlic, Onion, Chicken, AllergenSoy

NUTRIENTS PER SERVING										
CALORIES	CARBOHYDRATES	PROTEIN	TOTAL FAT	CALCIUM	SODIUM					
290 kcal	32 g	23 g	7 g	150 mg	330 mg					

	INGREDIENTS	SERVINGS 10	SERVINGS 25	SERVINGS 50	SERVINGS 100	INGREDIENT PREP	PREPARATION STEP
1							WASH HANDS before beginning preparation & SANITIZE surfaces & equipment.
2	Noodles, Egg Dry	9.5 Oz	1 lb 8 Oz	3 lb	6 lb		Prepare noodles per package instructions; rinse and drain.
	Margarine, Solids	2 Tbsp 1 tsp	1/3 Cup	3/4 Cup	1 1/2 Cup	Melted	Melt margarine. Add onions and celery. Sauté until tender. Add flour, pepper and garlic to flour mixture. Stir and cook 5-10 min.
	Onion, Yellow	3 Tbsp 1 tsp	1/2 Cup	1 Cup	2 Cup	Diced	
3	Celery, Fresh	3 Tbsp 1 tsp	1/2 Cup	1 Cup	2 Cup	Diced	
3	Flour, All Purpose	2/3 Cup	1 1/2 Cup	3 Cup	1 1/2 Qt		
	Pepper, White	1/4 tsp	1/2 tsp	1 tsp	2 tsp		
	Garlic, Powder	1/4 tsp	1/2 tsp	1 tsp	2 tsp		

Tuna Noodle Casserole (Tuna Noodle Casserole)

	INGREDIENTS	SERVINGS 10	SERVINGS 25	SERVINGS 50	SERVINGS 100	INGREDIENT PREP	PREPARATION STEP					
	Base, Chicken Paste LS G-F	2 tsp	2 Tbsp	1/4 Cup	1/2 Cup		Stir in Base. Add water and milk; stir constantly with wire whisk until thickened. Add tuna and noodles to sauce. Fold peas into sauce. Scale 13 lbs mixture in greased 12x20x2" pan(s).					
	Water, Tap	1 2/3 Cup	1 Qt	2 Qt	1 Gal							
4	Milk, 2% Bulk	2 1/3 Cup	1 1/2 Qt	3 Qt	1 Gal 3 Cup							
	Tuna, Chunk Light WtrPk Bulk	1 lb 10 Oz	4 lb	8 lb	16 lb	Drained						
	Peas, Green Frz	6.5 Oz	1 lb	2 lb	4 lb							
5	Cheese, Cheddar Shredded	1/3 Cup	1 Cup	2 Cup	1 Qt		Sprinkle with 1 cup cheese per pan. Garnish with sprinkling of paprika. Bake.					
	Paprika	1/8 tsp	1/4 tsp	1/2 tsp	1 tsp							
6							Casseroles & Reheated Leftovers: Cook to internal temp of 165F/74C held for 15 sec.					
7							CCP Maintain: Product held at >135F/57C Temperature should be taken every 2 hours during holding. *Maintaining at the proper temperature will present no food safety issue; long hot holding times can affect food quality.					
8							CCP Cool: Product must reach 135F/57C to 70F/21C within 2 hrs and 70F/21C to 40F/4C within 4 hrs.					
9							CCP Reheat: To internal temperature of 165F/74C held for at least 15 seconds.					

Carrot Savory f/Frz (Savory Carrots)

СООК ТЕМР	COOK METHOD	SERVING SIZE	ALLERGENS
0.0 °F	Cook	1/2 Cup	❶Contains: Carrots, Celery, Garlic, Corn, AllergenSoy, AllergenMilk, Citrus, Tomato, Onion

NUTRIENTS PER SERVING										
CALORIES	CARBOHYDRATES	PROTEIN TOTAL FAT		CALCIUM	SODIUM					
50 kcal	8 g	1 g	2.5 g	40 mg	75 mg					

	INGREDIENTS	SERVINGS 10	SERVINGS 25	SERVINGS 50	SERVINGS 100	INGREDIENT PREP	PREPARATION STEP
1							WASH HANDS before beginning preparation & SANITIZE surfaces & equipment.
2	Base, Vegetable Paste LS G-F	1/2 tsp	1 tsp	2 tsp	1 Tbsp 1 tsp		Steam or boil with base.
	Carrot, Sliced Frz	2 lb	5 lb	10 lb	20 lb		
3	Margarine, Solids	1 Oz	2 Oz	4 Oz	8 Oz	Melted	Season with melted margarine, pepper and lemon juice.
	Pepper, Black Ground	1/8 tsp	1/8 tsp	1/4 tsp	3/4 tsp		
	Juice, Lemon RTS	2 tsp	2 Tbsp	1/4 Cup	1/2 Cup		
4	Parsley, Dried	2 tsp	2 Tbsp	1/4 Cup	1/2 Cup		Sprinkle with parsley.
5							CCP Maintain: Product held at >135F/57C Temperature should be taken every 2 hours during holding. *Maintaining at the proper temperature will present no food safety issue; long hot holding times can affect food quality.

Carrot Savory f/Frz (Savory Carrots)

	INGREDIENTS	SERVINGS 10	SERVINGS 25	SERVINGS 50	SERVINGS 100	INGREDIENT PREP	PREPARATION STEP
6							CCP Cool: Product must reach 135F/57C to 70F/21C within 2 hrs and 70F/21C to 40F/4C within 4 hrs.
7							CCP Reheat: To internal temperature of 165F/74C held for at least 15 seconds.

Roll Potato (Potato Roll)

SERVING SIZE	ALLERGENS
1 each	● Contains: AllergenWheat

		NUTRIENTS PER SERV	ING		
CALORIES	CARBOHYDRATES	PROTEIN	TOTAL FAT	CALCIUM	SODIUM
90 kcal	15 g	4 g	2 g	50 mg	135 mg

	INGREDIENTS	SERVINGS 10	SERVINGS 25	SERVINGS 50	SERVINGS 100	PREPARATION STEP
1						WASH HANDS before beginning preparation & SANITIZE surfaces & equipment.
•						Prepare product as per package instructions.
2						Portion according to serving size.

Margarine Spread Cup PC (Soft Margarine Cup)

SERVING SIZE	ALLERGENS
1 each	● Contains: AllergenMilk

		NUTRIENTS PER SERV	ING		
CALORIES	CARBOHYDRATES	PROTEIN	TOTAL FAT	CALCIUM	SODIUM
25 kcal	0 g	0 g	3 g	0 mg	35 mg

	INGREDIENTS	SERVINGS 10	SERVINGS 25	SERVINGS 50	SERVINGS 100	PREPARATION STEP
1						WASH HANDS before beginning preparation & SANITIZE surfaces & equipment.
2						Portion according to serving size.
3						

Applesauce Cinnamon JcPk Cnd (Cinnamon Applesauce)

COOK METHOD	SERVING SIZE	ALLERGENS
Chill	1/2 Cup	● Contains: Apples, Cinnamon

		NUTRIENTS PER SERV	NG		
CALORIES	CARBOHYDRATES	PROTEIN	TOTAL FAT	CALCIUM	SODIUM
50 kcal	15 g	0 g	0 g	20 mg	5 mg

	INGREDIENTS	SERVINGS 10	SERVINGS 25	SERVINGS 50	SERVINGS 100	PREPARATION STEP
1						WASH HANDS before beginning preparation & SANITIZE surfaces & equipment.
2	Applesauce, Unswt	1 1/4 Qt	3 1/8 Qt	1 Gal 4 Cup	3 Gal 1 Cup	Mix applesauce with cinnamon to distribute evenly.
	Cinnamon, Ground	1 Tbsp	2 Tbsp 2 tsp	1/3 Cup	2/3 Cup	
3						CCP Maintain <40F/4C

Milk 1% 8 flz PC (1% Milk)

SERVING SIZE	ALLERGENS
8 fl. oz	● Contains: AllergenMilk

		NUTRIENTS PER SERV	ING		
CALORIES	CARBOHYDRATES	PROTEIN	TOTAL FAT	CALCIUM	SODIUM
100 kcal	13 g	9 g	2.5 g	350 mg	110 mg

	INGREDIENTS	SERVINGS 10	SERVINGS 25	SERVINGS 50	SERVINGS 100	PREPARATION STEP
1						WASH HANDS before beginning preparation & SANITIZE surfaces & equipment.
2						Portion according to serving size.
3						CCP Maintain <40F/4C.
4						

Meatballs Porcupine w/Sauce (Porcupine Meatballs)

COOK TIME	СООК ТЕМР	COOK-END TEMP	COOK METHOD	SERVING SIZE	ALLERGENS
60 Min	350.0 °F	155 °F	Bake	3 each	❸ Contains: Beef, Tomato, Peppers Bell, AllergenEggs, Rice, Onion

		NUTRIENTS PER SERV	ING		
CALORIES	CARBOHYDRATES	PROTEIN	TOTAL FAT	CALCIUM	SODIUM
290 kcal	18 g	18 g	17 g	50 mg	590 mg

	INGREDIENTS	SERVINGS 10	SERVINGS 25	SERVINGS 50	SERVINGS 100	INGREDIENT PREP	PREPARATION STEP
1							WASH HANDS before beginning preparation & SANITIZE surfaces & equipment.
2	Rice, White Parboiled	3/4 Cup	2 Cup	1 Qt	2 Qt		Cook rice to slightly undercooked condition.
	Tomato Sauce, Cnd	3 1/4 Cup	2 Qt	1 Gal	2 Gal		Place all ingredients in large mixing bowl. Blend on low speed until blended. Do not overmix.
	Pepper, Black Ground	1/4 tsp	1/2 tsp	1 tsp	2 tsp		DO HOC OVERTIMA.
	Salt, Iodized	1/2 tsp	1 1/2 tsp	1 Tbsp	2 Tbsp		
3	Egg, Liquid	2/3 Cup	1 1/2 Cup	3 Cup	1 1/2 Qt		
	Beef, Ground 80-85/20-15 Raw	2 lb 6 Oz	6 lb	12 lb	24 lb		
	Pepper, Green Fresh	1 Tbsp 2 tsp	1/4 Cup	1/2 Cup	1 Cup	Minced	

Meatballs Porcupine w/Sauce (Porcupine Meatballs)

	INGREDIENTS	SERVINGS 10	SERVINGS 25	SERVINGS 50	SERVINGS 100	INGREDIENT PREP	PREPARATION STEP
	Onion, Yellow	1 Tbsp 2 tsp	1/4 Cup	1/2 Cup	1 Cup	Minced	
4							Shape meat mixture into balls using #16 scoop. Place meatballs on lightly greased sheet pan. Bake 30 - 40 min until browned. Pour off grease. Place meatballs in steam table. Pour tomato sauce over meat. Bake at 350F/177C for 30 min.
5							For Ground Meat (Beef, Pork, Veal, Lamb, Fish and Eggs: Cook to internal temp of 155F/68C held for 17 seconds.
6							CCP Maintain: Product held at >135F/57C Temperature should be taken every 2 hours during holding. *Maintaining at the proper temperature will present no food safety issue; long hot holding times can affect food quality.
7							CCP Cool: Product must reach 135F/57C to 70F/21C within 2 hrs and 70F/21C to 40F/4C within 4 hrs.
8							CCP Reheat: To internal temperature of 165F/74C held for at least 15 seconds.
9							

Potato Mashed Herbed f/Inst (Mashed Potatoes)

COOK METHOD	SERVING SIZE	ALLERGENS
Make	1/2 Cup	①Contains: Potatoes, AllergenSoy, AllergenMilk, Garlic

		NUTRIENTS PER SERV	ING		
CALORIES	CARBOHYDRATES	PROTEIN	TOTAL FAT	CALCIUM	SODIUM
110 kcal	24 g	3 g	1.5 g	20 mg	125 mg

	INGREDIENTS	SERVINGS 10	SERVINGS 25	SERVINGS 50	SERVINGS 100	INGREDIENT PREP	PREPARATION STEP
1	Water, Tap	3.0 Cup	1 3/4 Qt	3 1/2 Qt	1 Gal 5 Cup	Boiled	WASH HANDS before beginning preparation. SANITIZE surfaces & equipment. Heat Water to boil.
2	Potato, Mashed Granules Milk Free	9.5 Oz	1 lb 8 Oz	3 lb	6 lb		Add Potato Flakes. Stir constantly using wire whip.
	Margarine, Solids	0.5 Oz	1.5 Oz	2.5 Oz	5 Oz		Add Seasonings.
	Salt, Iodized	1/2 tsp	1 tsp	2 tsp	1 Tbsp 1 tsp		
3	Garlic, Powder	1/2 tsp	1 1/2 tsp	1 Tbsp	2 Tbsp		
	Rosemary, Dried Whole	1 1/4 tsp	1 Tbsp	2 Tbsp	1/4 Cup		
	Thyme, Dried Leaves	1/2 tsp	1 tsp	2 tsp	1 Tbsp 1 tsp		
4							CCP Maintain >140F for only 4 hrs.
5							.CCP Cool: Product must reach 140F to 70F within 2 hrs and 70F to 40F within 4 hrs.

Potato Mashed Herbed f/Inst (Mashed Potatoes)

	INGREDIENTS	SERVINGS 10	SERVINGS 25	SERVINGS 50	SERVINGS 100	INGREDIENT PREP	PREPARATION STEP
6							CCP Reheat: To internal temp of 165F held 15 sec within 1 hr - one time only.

Vegetable Mix Prince Edward Blend (Prince Edward Vegetable Blend)

COOK TEMP	COOK METHOD	SERVING SIZE	ALLERGENS
0.0 °F	Steam	1/2 Cup	● Contains: Carrots, AllergenMilk, AllergenSoy

		NUTRIENTS PER SERV	ING		
CALORIES	CARBOHYDRATES	PROTEIN	TOTAL FAT	CALCIUM	SODIUM
80 kcal	12 g	3 g	2 g	30 mg	50 mg

	INGREDIENTS	SERVINGS 10	SERVINGS 25	SERVINGS 50	SERVINGS 100	INGREDIENT PREP	PREPARATION STEP
1							WASH HANDS before beginning preparation & SANITIZE surfaces & equipment.
	Margarine, Solids	1 Tbsp 2 tsp	1/4 Cup	1/2 Cup	1 Cup	Melted	Steam or boil vegetables until tender. Add margarine & mix well.
2	Vegetable Mix, Prince Edward Frz	2 lb	5 lb	10 lb	20 lb		
3							CCP Maintain: Product held at >135F/57C Temperature should be taken every 2 hours during holding. *Maintaining at the proper temperature will present no food safety issue; long hot holding times can affect food quality.
4							CCP Cool: Product must reach 135F/57C to 70F/21C within 2 hrs and 70F/21C to 40F/4C within 4 hrs.
5							CCP Reheat: To internal temperature of 165F/74C held for at least 15 seconds.

Bread Wheat (Wheat Bread)

SERVING SIZE	ALLERGENS
2 slice	G Contains: AllergenWheat

NUTRIENTS PER SERVING							
CALORIES	CARBOHYDRATES	PROTEIN	TOTAL FAT	CALCIUM	SODIUM		
140 kcal	24 g	6 g	2.5 g	75 mg	240 mg		

	INGREDIENTS	SERVINGS 10	SERVINGS 25	SERVINGS 50	SERVINGS 100	PREPARATION STEP
1						WASH HANDS before beginning preparation & SANITIZE surfaces & equipment.
2						Portion according to serving size.
3						

Margarine Spread Cup PC (Soft Margarine Cup)

SERVING SIZE	ALLERGENS
1 each	€ Contains: AllergenMilk

NUTRIENTS PER SERVING							
CALORIES	CARBOHYDRATES	PROTEIN	TOTAL FAT	CALCIUM	SODIUM		
25 kcal	0 g	0 g	3 g	0 mg	35 mg		

	INGREDIENTS	SERVINGS 10	SERVINGS 25	SERVINGS 50	SERVINGS 100	PREPARATION STEP
1						WASH HANDS before beginning preparation & SANITIZE surfaces & equipment.
2						Portion according to serving size.
3						

Fruit Heavenly Hash (Heavenly Hash)

SERVING SIZE	ALLERGENS
1/2 Cup	❶Contains: Pineapple, Cherry, Peach, AllergenSoy, Citrus, Bananas, Pear

NUTRIENTS PER SERVING							
CALORIES	CARBOHYDRATES	PROTEIN	TOTAL FAT	CALCIUM	SODIUM		
60 kcal	14 g	1 g	1 g	10 mg	10 mg		

	INGREDIENTS	SERVINGS 10	SERVINGS 25	SERVINGS 50	SERVINGS 100	INGREDIENT PREP	PREPARATION STEP
1							WASH HANDS before beginning preparation & SANITIZE surfaces & equipment.
2	Topping, Whip Non-Dairy Bag Frz	1/2 Cup	1 1/8 Cup	2 1/4 Cup	1 1/8 Qt		Whip topping per manufacturer's instructions.
3	Marshmallows, Mini	3/4 Cup	2 Cup	1 Qt	2 Qt		Mix fruit cocktail and marshmallows.
3	Fruit Cocktail, JcPk	1 2/3 Cup	1 Qt	2 Qt	1 Gal	Drained	
1	Banana Whole Fresh	3/4 Cup	2 Cup	1 Qt	2 Qt	Diced	Combine all fruits and mix lightly. Chill.
4	Orange, Mandarin JcPk	1 2/3 Cup	1 Qt	2 Qt	1 Gal	Diced	
5							Stir in whipped topping just before serving.
6							CCP Maintain <40F/4C; discard unused product.
7							Notes: Whipped topping f/dry powder may be substituted for whipped topping f/frz.

Banana Whole Fresh (Banana)

SERVING SIZE	ALLERGENS
1 each	● Contains: Bananas

	NUTRIENTS PER SERVING								
CALORIES	CARBOHYDRATES	PROTEIN	TOTAL FAT	CALCIUM	SODIUM				
100 kcal	26 g	2 g	0 g	10 mg	5 mg				

	INGREDIENTS	SERVINGS 10	SERVINGS 25	SERVINGS 50	SERVINGS 100	PREPARATION STEP
1						WASH HANDS before beginning preparation & SANITIZE surfaces & equipment.
2						Portion according to serving size.
3						

Milk 1% 8 flz PC (1% Milk)

SERVING SIZE	ALLERGENS
8 fl. oz	① Contains: AllergenMilk

NUTRIENTS PER SERVING							
CALORIES	CARBOHYDRATES	PROTEIN	TOTAL FAT	CALCIUM	SODIUM		
100 kcal	13 g	9 g	2.5 g	350 mg	110 mg		

	INGREDIENTS	SERVINGS 10	SERVINGS 25	SERVINGS 50	SERVINGS 100	PREPARATION STEP
1						WASH HANDS before beginning preparation & SANITIZE surfaces & equipment.
2						Portion according to serving size.
3						CCP Maintain <40F/4C.
4						

Chicken Moutarde (Chicken a la Mourtarde)

SERVING SIZE	ALLERGENS
3 Oz	Contains: AllergenMilk, Chicken, AllergenSulphites, Onion, Mustard

	NUTRIENTS PER SERVING						
CALORIES	CARBOHYDRATES	PROTEIN	TOTAL FAT	CALCIUM	SODIUM		
310 kcal	10 g	19 g	18 g	100 mg	590 mg		

	INGREDIENTS	SERVINGS 10	SERVINGS 25	SERVINGS 50	SERVINGS 100	PREPARATION STEP
1						WASH HANDS before beginning preparation & SANITIZE surfaces & equipment.
2						Preheat the oven to 350 degrees F (175 degrees C).
	Oil, Canola	2 Tbsp 2 tsp	1/3 Cup	3/4 Cup	1 1/2 Cup	Warm oil and butter in a large, oven-proof casserole dish or Dutch oven over medium-high heat. Season chicken thighs with salt and pepper and place into the pot, skin-side down. Brush thighs with 1/2 of the mustard. Cook until skin is golden, 3 to 4 minutes, and turn thighs over. Brush with remaining mustard. Cook
	Butter, Salted Bulk	2 Tbsp 2 tsp	1/3 Cup	3/4 Cup	1 1/2 Cup	3 to 4 minutes more and transfer thighs to a plate.
3	Chicken, Thigh Bnls Sknls	2 lb 8 Oz	6 lb 4 Oz	12 lb 8 Oz	25 lb	
	Mustard, Dijon	6.5 Oz	1 lb 1 Oz	2 lb 1 Oz	4 lb 3 Oz	
4	Onion Fresh Sliced	2 1/2 Cup	1 1/2 Qt	3 1/8 Qt	1 Gal 4 Cup	Reduce heat to medium and add sliced onion to casserole dish. Cook until nearly clear, 5 to 6 minutes. Pour in wine to deglaze. Increase heat to medium-high and bring to a boil, about 5 minutes. Keep cooking until sauce reduces slightly and no longer smells strongly of alcohol, 3 to 4 minutes more.

Chicken Moutarde (Chicken a la Mourtarde)

	INGREDIENTS	SERVINGS 10	SERVINGS 25	SERVINGS 50	SERVINGS 100	PREPARATION STEP
	Wine, White	2 1/2 Cup	1 1/2 Qt	3 1/8 Qt	1 Gal 4 Cup	
	Broth, Chicken Liquid	2 1/2 Cup	1 1/2 Qt	3 1/8 Qt	1 Gal 4 Cup	Pour broth and heavy cream into the casserole dish. Scrape the bottom to loosen browned bits. Add bay leaf and thyme. Return chicken to the casserole dish and cover.
5	Cream, Whipping Heavy	6.5 Oz	1 lb 1 Oz	2 lb 1 Oz	4 lb 3 Oz	
	Bay Leaf, Whole	2.5 each	6.25 each	12.5 each	25 each	
	Thyme, Dried Leaves	2 Tbsp 2 tsp	1/3 Cup	3/4 Cup	1 1/2 Cup	
6						Bake in the preheated oven, until chicken is no longer pink at the bone and juices run clear, and internal temperature is 165F. about 40 minutes.

Onion Fresh Sliced (Sliced Onion)

SERVING SIZE	ALLERGENS
1 slice	① Contains: Onion

	NUTRIENTS PER SERVING						
CALORIES	CARBOHYDRATES	PROTEIN	TOTAL FAT	CALCIUM	SODIUM		
5 kcal	2 g	0 g	0 g	0 mg	5 mg		

	INGREDIENTS	SERVINGS 10	SERVINGS 25	SERVINGS 50	SERVINGS 100	PREPARATION STEP
1						WASH HANDS before beginning preparation & SANITIZE surfaces & equipment.
2						Portion according to serving size.
3						CCP Maintain <40F/4C

Potato Sweet Bkd f/Fresh (Baked Sweet Potato)

COOK TIME	COOK TEMP	COOK METHOD	SERVING SIZE	ALLERGENS		
60 Min	400.0 °F	Bake	1 whole	● Contains: Potatoes, Sweet		

	NUTRIENTS PER SERVING						
CALORIES	CARBOHYDRATES	PROTEIN	TOTAL FAT	CALCIUM	SODIUM		
130 kcal	31 g	3 g	0 g	50 mg	85 mg		

	INGREDIENTS	SERVINGS 10	SERVINGS 25	SERVINGS 50	SERVINGS 100	PREPARATION STEP
1	Potato, Sweet Fresh	3 lb 5 Oz	8 lb 5 Oz	16 lb 11 Oz	33 lb 5 Oz	WASH HANDS before beginning preparation. SANITIZE surfaces & equipment. Select small even-sized Sweet Potatoes or Yams. Scrub and arrange on baking sheet. Bake 50-60 min, or until tender, at 400F. CCP -Maintain >140F for no more than 4 hrs.
2						CCP Cool: Product must reach 140F to 70F within 2 hrs and 70F to 40F within 4 hrs.
3						CCP Reheat: To internal temp of >165F for at least 15 sec within 1 hr - one time only.

Peas Green w/Paprika f/Frz (Seasoned Green Peas)

COOK TIME	COOK METHOD	SERVING SIZE	ALLERGENS
6 Min	Steam	1/2 Cup	● Contains: Peas, AllergenMilk, AllergenSoy

NUTRIENTS PER SERVING							
CALORIES	CARBOHYDRATES	PROTEIN	TOTAL FAT	CALCIUM	SODIUM		
90 kcal	13 g	5 g	2 g	30 mg	115 mg		

	INGREDIENTS	SERVINGS 10	SERVINGS 25	SERVINGS 50	SERVINGS 100	PREPARATION STEP
1						WASH HANDS before beginning preparation & SANITIZE surfaces & equipment.
	Peas, Green Frz	2 lb	5 lb	10 lb	20 lb	Steam or boil peas until tender. Add seasonings and mix well.
2	Margarine, Solids	1 Tbsp 2 tsp	1/4 Cup	1/2 Cup	1 Cup	
	Paprika	1/2 tsp	1 tsp	2 tsp	1 Tbsp 1 tsp	
3						CCP Maintain: Product held at >135F/57C Temperature should be taken every 2 hours during holding. *Maintaining at the proper temperature will present no food safety issue; long hot holding times can affect food quality.
4						CCP Cool: Product must reach 135F/57C to 70F/21C within 2 hrs and 70F/21C to 40F/4C within 4 hrs.
5						CCP Reheat: To internal temperature of 165F/74C held for at least 15 seconds.

Bread Wheat (Wheat Bread)

SERVING SIZE	ALLERGENS
2 slice	G Contains: AllergenWheat

NUTRIENTS PER SERVING							
CALORIES	CARBOHYDRATES	PROTEIN	TOTAL FAT	CALCIUM	SODIUM		
140 kcal	24 g	6 g	2.5 g	75 mg	240 mg		

	INGREDIENTS	SERVINGS 10	SERVINGS 25	SERVINGS 50	SERVINGS 100	PREPARATION STEP
1						WASH HANDS before beginning preparation & SANITIZE surfaces & equipment.
2						Portion according to serving size.
3						

Margarine Spread Cup PC (Soft Margarine Cup)

SERVING SIZE	ALLERGENS
1 each	€ Contains: AllergenMilk

NUTRIENTS PER SERVING						
CALORIES	CARBOHYDRATES	PROTEIN	TOTAL FAT	CALCIUM	SODIUM	
25 kcal	0 g	0 g	3 g	0 mg	35 mg	

	INGREDIENTS	SERVINGS 10	SERVINGS 25	SERVINGS 50	SERVINGS 100	PREPARATION STEP
1						WASH HANDS before beginning preparation & SANITIZE surfaces & equipment.
2						Portion according to serving size.
3						

Pineapple Tidbits f/Cnd (Chilled Pineapple)

СООК МЕТНОД	SERVING UTENSIL	SERVING SIZE	ALLERGENS
Chill	4z Spoodle	1/2 Cup	① Contains: Pineapple

NUTRIENTS PER SERVING						
CALORIES	CARBOHYDRATES	PROTEIN	TOTAL FAT	CALCIUM	SODIUM	
70 kcal	20 g	1 g	0 g	20 mg	5 mg	

	INGREDIENTS	SERVINGS 10	SERVINGS 25	SERVINGS 50	SERVINGS 100	PREPARATION STEP
1	Pineapple, Tidbits JcPk	0.4 no. 10 cans	1 no. 10 cans	2 no. 10 cans	4 no. 10 cans	WASH HANDS before beginning preparation. SANITIZE surfaces & equipment. Lightly drain Fruit. Portion using 1/2 Cup solid spoodle or #10 scoop.
2						Refrigerate at <40F until service.

Milk 1% 8 flz PC (1% Milk)

SERVING SIZE	ALLERGENS
8 fl. oz	● Contains: AllergenMilk

NUTRIENTS PER SERVING										
CALORIES	CARBOHYDRATES	PROTEIN	TOTAL FAT	CALCIUM	SODIUM					
100 kcal	13 g	9 g	2.5 g	350 mg	110 mg					

	INGREDIENTS	SERVINGS 10	SERVINGS 25	SERVINGS 50	SERVINGS 100	PREPARATION STEP
1						WASH HANDS before beginning preparation & SANITIZE surfaces & equipment.
2						Portion according to serving size.
3						CCP Maintain <40F/4C.
4						

Spaghetti & Meat Sauce Hmd (Spaghetti & Meat Sauce)

COOK TIME	COOK METHOD	SERVING SIZE	ALLERGENS
60 Min	Simmer	1 Cup	①Contains: Tomato, Onion, AllergenFish, AllergenWheat, AllergenSoy, Garlic, Beef

NUTRIENTS PER SERVING										
CALORIES	CARBOHYDRATES	PROTEIN	TOTAL FAT	CALCIUM	SODIUM					
330 kcal	29 g	18 g	16 g	75 mg	380 mg					

	INGREDIENTS	SERVINGS 10	SERVINGS 25	SERVINGS 50	SERVINGS 100	INGREDIENT PREP	PREPARATION STEP
1							WASH HANDS before beginning preparation & SANITIZE surfaces & equipment.
2	Beef, Ground 80-85/20-15 Raw	2 lb 6 Oz	6 lb	12 lb	24 lb		Brown meat. Pour off fat. CCP Maintain <40F/4C until ready to use.
	Onion, Yellow	3 Oz	8 Oz	1 lb	2 lb	Chopped Fine	In a saucepan, combine beef, onions, tomatoes, sauce, water, sugar, and spices. Simmer, stirring frequently, until thickened, about 1 hr. CCP Cook to internal temp of 160F/71C held for 3 minutes.
	Tomato, Diced Cnd	2 1/3 Cup	1 1/2 Qt	3 Qt	1 Gal 3 Cup		Ticla for 3 minutes.
3	Tomato Sauce, Cnd	1 1/3 Cup	3 1/2 Cup	1 3/4 Qt	3 1/2 Qt		
	Sauce, Worcestershire	2 tsp	2 Tbsp	1/4 Cup	1/2 Cup		
	Water, Tap	1/3 Cup	1 Cup	2 Cup	1 Qt		
	Sugar, Granulated Bulk	2 tsp	2 Tbsp	1/4 Cup	1/2 Cup		

Spaghetti & Meat Sauce Hmd (Spaghetti & Meat Sauce)

	INGREDIENTS	SERVINGS 10	SERVINGS 25	SERVINGS 50	SERVINGS 100	INGREDIENT PREP	PREPARATION STEP
	Garlic, Powder	1/2 tsp	1 1/2 tsp	1 Tbsp	2 Tbsp		
	Basil, Dried Leaves	1/2 tsp	1 tsp	2 tsp	1 Tbsp 1 tsp		
	Oregano, Dry	1/2 tsp	1 1/2 tsp	1 Tbsp	2 Tbsp		
4	Pasta, Spaghetti Dry	9.5 Oz	1 lb 8 Oz	3 lb	6 lb		Heat to boiling enough water for amount of pasta to be prepared. Cook spaghetti according to package directions. Rinse and drain.
5							Serve 1/2 cup pasta with 1/2 cup sauce.
6							Maintain >135F/57CF for only 4 hrs.
7							CCP Cool: Product must reach <135F to 70F within 2 hrs and 70F to 40F within 4 hrs.
8							CCP Reheat: To internal temp of 165F held 15 sec within 1 hr - one time only.

Green Beans Cut f/Cnd (Green Beans)

COOK TEMP	COOK METHOD	SERVING SIZE	ALLERGENS
0.0 °F	Steam	1 Cup	None

NUTRIENTS PER SERVING										
CALORIES	CARBOHYDRATES	PROTEIN	TOTAL FAT	CALCIUM	SODIUM					
35 kcal	8 g	2 g	0 g	75 mg	450 mg					

	INGREDIENTS	SERVINGS 10	SERVINGS 25	SERVINGS 50	SERVINGS 100	PREPARATION STEP
1						WASH HANDS before beginning preparation & SANITIZE surfaces & equipment.
2	Green Beans, Cut Cnd	2 1/2 Qt	1 Gal 3 Cup	3 Gal	6 Gal	Steam or boil Vegetables to internal temperature 155F/68C held 15 sec. Drain. Add Paprika and mix well.
	Paprika	1 1/4 tsp	1 Tbsp	2 Tbsp	1/4 Cup	
3						CCP Maintain: Product held at >135F/57C Temperature should be taken every 2 hours during holding. *Maintaining at the proper temperature will present no food safety issue; long hot holding times can affect food quality.
4						CCP Cool: Product must reach 135F/57C to 70F/21C within 2 hrs and 70F/21C to 40F/4C within 4 hrs.
5						CCP Reheat: To internal temperature of 165F/74C held for at least 15 seconds.

Cheese Parmesan Grated PC (Parmesan Cheese)

SERVING SIZE	ALLERGENS
1 each	€ Contains: AllergenMilk

NUTRIENTS PER SERVING										
CALORIES	CARBOHYDRATES	PROTEIN	TOTAL FAT	CALCIUM	SODIUM					
15 kcal	0 g	1 g	1 g	30 mg	65 mg					

	INGREDIENTS	SERVINGS 10	SERVINGS 25	SERVINGS 50	SERVINGS 100	PREPARATION STEP
1						WASH HANDS before beginning preparation & SANITIZE surfaces & equipment.
2						Portion according to serving size.
3						

Margarine Spread Cup PC (Soft Margarine Cup)

SERVING SIZE	ALLERGENS		
1 each	€ Contains: AllergenMilk		

NUTRIENTS PER SERVING									
CALORIES	CARBOHYDRATES	PROTEIN	TOTAL FAT	CALCIUM	SODIUM				
25 kcal	0 g	0 g	3 g	0 mg	35 mg				

	INGREDIENTS	SERVINGS 10	SERVINGS 25	SERVINGS 50	SERVINGS 100	PREPARATION STEP
1						WASH HANDS before beginning preparation & SANITIZE surfaces & equipment.
2						Portion according to serving size.
3						

Apple Whole Fresh (Apple Whole Fresh)

SERVING UTENSIL	SERVING SIZE	ALLERGENS
Gloved	1 each	① Contains: Apples

NUTRIENTS PER SERVING									
CALORIES	CARBOHYDRATES	PROTEIN	TOTAL FAT	CALCIUM	SODIUM				
70 kcal	20 g	0 g	0 g	10 mg	5 mg				

	INGREDIENTS	SERVINGS 10	SERVINGS 25	SERVINGS 50	SERVINGS 100	PREPARATION STEP
1						WASH HANDS before beginning preparation & SANITIZE surfaces & equipment.
2						Portion according to serving size.
3						

Milk 1% 8 flz PC (1% Milk)

SERVING SIZE	ALLERGENS		
8 fl. oz	⊕ Contains: AllergenMilk		

NUTRIENTS PER SERVING									
CALORIES	CARBOHYDRATES	PROTEIN	TOTAL FAT	CALCIUM	SODIUM				
100 kcal	13 g	9 g	2.5 g	350 mg	110 mg				

	INGREDIENTS	SERVINGS 10	SERVINGS 25	SERVINGS 50	SERVINGS 100	PREPARATION STEP
1						WASH HANDS before beginning preparation & SANITIZE surfaces & equipment.
2						Portion according to serving size.
3						CCP Maintain <40F/4C.
4						

Turkey & Dumplings f/Pulled (Turkey & Dumplings)

COOK TIME	соок метнор	SERVING SIZE	ALLERGENS
30 Min	Simmer	1 Cup	❸ Contains: Turkey, Corn, Garlic, AllergenEggs, AllergenMilk, Celery, AllergenWheat, Onion, Chicken, AllergenSoy

NUTRIENTS PER SERVING									
CALORIES	CARBOHYDRATES	PROTEIN	TOTAL FAT	CALCIUM	SODIUM				
290 kcal	28 g	26 g	8 g	75 mg	260 mg				

	INGREDIENTS	SERVINGS 10	SERVINGS 25	SERVINGS 50	SERVINGS 100	INGREDIENT PREP	PREPARATION STEP
1	Base, Chicken Paste LS G-F	1 Tbsp	2 Tbsp 3 tsp	1/3 Cup	2/3 Cup		WASH HANDS before beginning preparation & SANITIZE surfaces & equipment. Mix base and water to make stock. Heat to simmer.
•	Water, Tap	1 1/8 Qt	3.0 Qt	1 Gal 3 Cup	2 Gal 6 Cup		With base and water to make stock. Heat to similier.
	Onion, Yellow	1/2 Cup	1 1/4 Cup	2 1/3 Cup	1 1/4 Qt	Diced	Add celery, onion and paprika to stock. Simmer 20 min.
2	Celery, Fresh	2/3 Cup	1 1/2 Cup	3.0 Cup	1 1/2 Qt	Diced	
	Paprika	1/4 tsp	1.0 tsp	1 3/4 tsp	1 Tbsp 1 tsp		
3	Turkey, Pulled/Shredded	1 lb 9 Oz	3 lb 15 Oz	7 lb 14 Oz	15 lb 11 Oz		Add meat, cook 10 min on low heat to *internal temp >165F/76C for 15 sec.
	Milk, 2% Bulk	1 1/8 Cup	3.0 Cup	1 1/2 Qt	3.0 Qt		DUMPLINGS: Cut Margarine into flour, baking powder and salt. Combine eggs and milk and add to dry ingredients. Roll out on floured board to 1/2" thickness. Cut into 1 1/2" x 1 1/2"
4	Margarine, Solids	3 Tbsp 1 tsp	1/2 Cup	1.0 Cup	2 1/8 Cup		squares. Maintain <40F/4C if not using immediately.

Turkey & Dumplings f/Pulled (Turkey & Dumplings)

INGREDIENTS	SERVINGS 10	SERVINGS 25	SERVINGS 50	SERVINGS 100	INGREDIENT PREP	PREPARATION STEP
Flour, All Purpose	11 Oz	1 lb 12 Oz	3 lb 7 Oz	6 lb 15 Oz		
Baking Powder	3/4 tsp	1 1/2 tsp	1 Tbsp	2 Tbsp		
Salt, lodized	1/4 tsp	1/2 tsp	1 1/8 tsp	2 1/8 tsp		
Egg, Liquid	2 Tbsp 2 tsp	1/3 Cup	3/4 Cup	1 2/3 Cup		
5						Add dumplings to boiling stock and cook 15 to 20 min. Thicken stock, if necessary before serving by adding roux.
6						CCP Maintain >135F/57C. Temperature should be taken every 2 hours during holding. CCP Cool: Product must reach 140F/60C to 70F/21C within 2 hrs and 70F/21C to 40F/4C within 4 hrs. CCP Reheat: To internal temp of 165F/74C held 15 sec within 2 hrs - one time only.

Potato Mashed f/Inst Granules (Mashed Potatoes)

COOK METHOD	SERVING SIZE	ALLERGENS			
Make	1/2 Cup	● Contains: Potatoes, AllergenMilk, AllergenSoy			

	NUTRIENTS PER SERVING								
CALORIES	CARBOHYDRATES	PROTEIN	TOTAL FAT	CALCIUM	SODIUM				
110 kcal	24 g	3 g	1.5 g	20 mg	125 mg				

	INGREDIENTS	SERVINGS 10	SERVINGS 25	SERVINGS 50	SERVINGS 100	INGREDIENT PREP	PREPARATION STEP
1	Water, Tap	3.0 Cup	1 3/4 Qt	3 1/2 Qt	1 Gal 5 Cup	Boiled	WASH HANDS before beginning preparation. SANITIZE surfaces & equipment. Heat Water to boil.
2	Potato, Mashed Granules Milk Free	9.5 Oz	1 lb 8 Oz	3 lb	6 lb		Add Potato Flakes. Stir constantly using wire whip.
	Margarine, Solids	0.5 Oz	1.5 Oz	2.5 Oz	5 Oz		Add Seasonings.
3	Salt, lodized	1/2 tsp	1 tsp	2 tsp	1 Tbsp 1 tsp		
4							CCP Maintain >140F for only 4 hrs.
5							.CCP Cool: Product must reach 140F to 70F within 2 hrs and 70F to 40F within 4 hrs.
6							CCP Reheat: To internal temp of 165F held 15 sec within 1 hr - one time only.

Carrot Parsley * (Parslied Carrots)

COOK TIME	COOK METHOD	SERVING UTENSIL	SERVING SIZE	ALLERGENS
10 Min	Steam	4z Spoodle	1/2 Cup	①Contains: AllergenMilk, Carrots, AllergenSoy

	NUTRIENTS PER SERVING							
CALORIES	CARBOHYDRATES	PROTEIN	TOTAL FAT	CALCIUM	SODIUM			
50 kcal	8 g	1 g	2.5 g	40 mg	75 mg			

	INGREDIENTS	SERVINGS 10	SERVINGS 25	SERVINGS 50	SERVINGS 100	PREPARATION STEP
1						WASH HANDS before beginning preparation & SANITIZE surfaces & equipment.
2	Carrot, Sliced Frz	2 lb	5 lb	10 lb	20 lb	Steam or boil vegetables until tender. (Approximately 8-10 minutes)
,	Margarine, Solids	1 Tbsp 2 tsp	1/4 Cup	1/2 Cup	1 Cup	Add seasonings & margarine. Mix well.
3	Parsley, Dried	3 Tbsp 1 tsp	1/2 Cup	1 Cup	2 Cup	
4						CCP Maintain: Product held at >135F/57C Temperature should be taken every 2 hours during holding. *Maintaining at the proper temperature will present no food safety issue; long hot holding times can affect food quality.
5			-			CCP Cool: Product must reach 135F/57C to 70F/21C within 2 hrs and 70F/21C to 40F/4C within 4 hrs.
6			_			CCP Reheat: To internal temperature of 165F/74C held for at least 15 seconds.

Bread Wheat (Wheat Bread)

SERVING SIZE	ALLERGENS
1 slice	• Contains: AllergenWheat

		NUTRIENTS PER SERV	ING		
CALORIES	CARBOHYDRATES	PROTEIN	TOTAL FAT	CALCIUM	SODIUM
70 kcal	12 g	3 g	1 g	40 mg	120 mg

	INGREDIENTS	SERVINGS 10	SERVINGS 25	SERVINGS 50	SERVINGS 100	PREPARATION STEP
1						WASH HANDS before beginning preparation & SANITIZE surfaces & equipment.
2						Portion according to serving size.
3						

Margarine Spread Cup PC (Soft Margarine Cup)

SERVING SIZE	ALLERGENS			
1 each	€ Contains: AllergenMilk			

	NUTRIENTS PER SERVING								
CALORIES	CARBOHYDRATES	PROTEIN	TOTAL FAT	CALCIUM	SODIUM				
25 kcal	0 g	0 g	3 g	0 mg	35 mg				

	INGREDIENTS	SERVINGS 10	SERVINGS 25	SERVINGS 50	SERVINGS 100	PREPARATION STEP
1						WASH HANDS before beginning preparation & SANITIZE surfaces & equipment.
2						Portion according to serving size.
3						

Pear Slices JcPk Cnd (Chilled Pears)

COOK METHOD	SERVING SIZE	ALLERGENS
Chill	1/2 Cup	① Contains: Pear

		NUTRIENTS PER SERV	ING		
CALORIES	CARBOHYDRATES	PROTEIN	TOTAL FAT	CALCIUM	SODIUM
60 kcal	17 g	0 g	0 g	20 mg	10 mg

	INGREDIENTS	SERVINGS 10	SERVINGS 25	SERVINGS 50	SERVINGS 100	INGREDIENT PREP	PREPARATION STEP
1							WASH HANDS before beginning preparation & SANITIZE surfaces & equipment.
2	Pears, Sliced JcPk	1 1/4 Qt	3 1/4 Qt	1 Gal 4 Cup	3 Gal 1 Cup	Drained	Serve according to portion size.
3		- -					CCP Maintain <40F/4C.

Milk 1% 8 flz PC (1% Milk)

SERVING SIZE	ALLERGENS
8 fl. oz	● Contains: AllergenMilk

		NUTRIENTS PER SERV	ING		
CALORIES	CARBOHYDRATES	PROTEIN	TOTAL FAT	CALCIUM	SODIUM
100 kcal	13 g	9 g	2.5 g	350 mg	110 mg

	INGREDIENTS	SERVINGS 10	SERVINGS 25	SERVINGS 50	SERVINGS 100	PREPARATION STEP
1						WASH HANDS before beginning preparation & SANITIZE surfaces & equipment.
2						Portion according to serving size.
3						CCP Maintain <40F/4C.
4						

Steak Swiss (Swiss Steak)

COOK TIME	СООК ТЕМР	COOK METHOD	SERVING SIZE	ALLERGENS
180 Min	300.0 °F	Bake	3 Oz	Contains: Beef, Onion, Celery, AllergenWheat, AllergenMilk, AllergenSoy, Tomato

		NUTRIENTS PER SERV	ING		
CALORIES	CARBOHYDRATES	PROTEIN	TOTAL FAT	CALCIUM	SODIUM
250 kcal	27 g	24 g	6 g	75 mg	590 mg

	INGREDIENTS	SERVINGS 10	SERVINGS 25	SERVINGS 50	SERVINGS 100	INGREDIENT PREP	PREPARATION STEP
	Oil, Vegetable	1 Tbsp 2 tsp	1/4 Cup	1/2 Cup	1 Cup		WASH HANDS before beginning preparation. SANITIZE surfaces & equipment. Prepare flat top grill with a thin layer of Vegetable Oil. Dredge Cube Steak in Flour and place on grill. Brown for 5 min on each side. Transfer to hotel pan(s), 20 steaks per pan.
1	Beef, Steak Cube Raw	10 each	25 each	50 each	100 each		giiii. Brown for 3 min on each side. Transfer to noter pan(s), 20 steaks per pan.
	Flour, All Purpose	1 2/3 Cup	1 Qt	2 Qt	1 Gal		
	Gravy Brown f/Mix	3 1/4 Cup	2 Qt	1 Gal	2 Gal	Prepared	Equally distribute the Gravy between the pans and evenly top with Onions and Tomatoes. Cover with plastic and foil and bake until *internal temp 145F/63C held for 15 sec.
2	Onion, Yellow	1 1/2 Cup	3 3/4 Cup	2.0 Qt	3 3/4 Qt	Sliced	
	Tomato, Diced Cnd	3 1/4 Cup	2 Qt	1 Gal	2 Gal		
3							CCP Maintain >140F/60C for only 4 hrs. CCP Cool: Product must reach 140F/60C to 70F/21C within 2 hrs and 70F/21C to 40F/4C within 4 hrs. CCP Reheat: To internal temp of 165F/74C held 15 sec within 1 hr - one time only.

11 Dec 2023 | 7:35 PM

Gravy Brown f/Mix (Brown Gravy)

COOK-END TEMP	COOK METHOD	SERVING SIZE	ALLERGENS
145 °F	Simmer	2 fl. oz	❶Contains: AllergenWheat, AllergenSoy, AllergenMilk

		NUTRIENTS PER SERV	ING		
CALORIES	CARBOHYDRATES	PROTEIN	TOTAL FAT	CALCIUM	SODIUM
20 kcal	4 g	1 g	0.5 g	10 mg	280 mg

	INGREDIENTS	SERVINGS 10	SERVINGS 25	SERVINGS 50	SERVINGS 100	PREPARATION STEP
1						WASH HANDS before beginning preparation & SANITIZE surfaces & equipment.
2	Gravy Mix, Brown Dry	2 Oz	5 Oz	10 Oz	1 lb 4 Oz	Follow package directions for preparation.
	Water, Tap	2 1/2 Cup	1 1/2 Qt	3 1/8 Qt	1 Gal 4 Cup	
3						For Milk & Cheese or non-hazardous items: Cook to internal temp of 145F/62C held for 15 sec.
4						CCP Maintain: Product held at >135F/57C Temperature should be taken every 2 hours during holding. *Maintaining at the proper temperature will present no food safety issue; long hot holding times can affect food quality.
5						CCP Cool: Product must reach 135F/57C to 70F/21C within 2 hrs and 70F/21C to 40F/4C within 4 hrs.
6						CCP Reheat: To internal temperature of 165F/74C held for at least 15 seconds.

Potato Red w/Skin Sliced f/Fresh (Buttered Red Potatoes)

COOK METHOD	SERVING SIZE	ALLERGENS			
Bake	1/2 Cup	❸ Contains: Potatoes, AllergenMilk, AllergenSoy			

NUTRIENTS PER SERVING					
CALORIES	CARBOHYDRATES	PROTEIN	TOTAL FAT	CALCIUM	SODIUM
130 kcal	28 g	3 g	1.5 g	20 mg	20 mg

	II	NGREDIENTS	SERVINGS 10	SERVINGS 25	SERVINGS 50	SERVINGS 100	PREPARATION STEP
		otato, Red resh	3 lb	7 lb 8 Oz	15 lb	30 lb	WASH HANDS before beginning preparation. SANITIZE surfaces & equipment. Preprep: Wash Potatoes & remove blemishes. Do not remove skin. Slice Potatoes into 1/2 inch slices. Steam Potatoes until tender.
2	_	/largarine, olids	1 Tbsp 1 tsp	3 Tbsp	1/3 Cup	3/4 Cup	Place Potatoes in greased counter pan. Melt Margarine; drizzle over Potatoes and cover.
•	3						CCP Maintain >140F/60C. Temperature should be taken every 2 hours during holding. *Maintaining at the proper temperature will present no food safety issue; long hot holding times can affect food quality. Refer to local or regional public health regulations for specific times. CCP Cool: Product must reach 140F/60C to 70F/21C within 2 hrs and 70F/21C to 40F/4C within 4 hrs. CCP Reheat: To internal temp of 165F/74C held 15 sec within 2 hrs - one time only.

Asparagus Seasoned f/Frz (Lemon Asparagus)

COOK TIME	COOK METHOD	SERVING SIZE	ALLERGENS
10 Min	Steam	1/2 Cup	● Contains: Asparagus, Citrus, AllergenMilk, AllergenSoy

NUTRIENTS PER SERVING						
CALORIES	CARBOHYDRATES	PROTEIN	TOTAL FAT	CALCIUM	SODIUM	
30 kcal	2 g	3 g	2 g	20 mg	20 mg	

	INGREDIENTS	SERVINGS 10	SERVINGS 25	SERVINGS 50	SERVINGS 100	PREPARATION STEP
1						WASH HANDS before beginning preparation & SANITIZE surfaces & equipment.
	Juice, Lemon RTS	1/2 tsp	1 tsp	2 tsp	1 Tbsp 1 tsp	Steam or boil vegetables until tender. Add seasoning and mix well.
2	Margarine, Solids	1 Tbsp 2 tsp	1/4 Cup	1/2 Cup	1 Cup	
	Asparagus, Cuts Frz	2 lb	5 lb	10 lb	20 lb	
3						CCP Maintain: Product held at >135F/57C Temperature should be taken every 2 hours during holding. *Maintaining at the proper temperature will present no food safety issue; long hot holding times can affect food quality.
4						CCP Cool: Product must reach 135F/57C to 70F/21C within 2 hrs and 70F/21C to 40F/4C within 4 hrs.
5			_			CCP Reheat: To internal temperature of 165F/74C held for at least 15 seconds.
6						

Bread Wheat (Wheat Bread)

SERVING SIZE	ALLERGENS
2 slice	G Contains: AllergenWheat

NUTRIENTS PER SERVING						
CALORIES	CARBOHYDRATES	PROTEIN	TOTAL FAT	CALCIUM	SODIUM	
140 kcal	24 g	6 g	2.5 g	75 mg	240 mg	

	INGREDIENTS	SERVINGS 10	SERVINGS 25	SERVINGS 50	SERVINGS 100	PREPARATION STEP
1						WASH HANDS before beginning preparation & SANITIZE surfaces & equipment.
2						Portion according to serving size.
3						

Margarine Spread Cup PC (Soft Margarine Cup)

SERVING SIZE	ALLERGENS
1 each	€ Contains: AllergenMilk

		NUTRIENTS PER SERV	ING		
CALORIES	CARBOHYDRATES	PROTEIN	TOTAL FAT	CALCIUM	SODIUM
25 kcal	0 g	0 g	3 g	0 mg	35 mg

	INGREDIENTS	SERVINGS 10	SERVINGS 25	SERVINGS 50	SERVINGS 100	PREPARATION STEP
1						WASH HANDS before beginning preparation & SANITIZE surfaces & equipment.
2						Portion according to serving size.
3						

Fruit Fresh Winter Salad f/Fresh & Cnd (Fresh Fruit Salad)

СООК ТЕМР	COOK METHOD	SERVING SIZE	ALLERGENS
0.0 °F	Chill	1/2 Cup	❶Contains: Pineapple, Bananas, Citrus, Apples, Cherry

		NUTRIENTS PER SERV	ING		
CALORIES	CARBOHYDRATES	PROTEIN	TOTAL FAT	CALCIUM	SODIUM
40 kcal	11 g	0 g	0 g	10 mg	5 mg

	INGREDIENTS	SERVINGS 10	SERVINGS 25	SERVINGS 50	SERVINGS 100	INGREDIENT PREP	PREPARATION STEP
1							WASH HANDS before beginning preparation & SANITIZE surfaces & equipment.
	Apple, Red Delicious	ople, Red Delicious 7.5 Oz 1 lb 3 Oz 2 lb 5 Oz 4 lb 11 Oz Diced	Fruit may vary from foods listed. Drain Pineapple, reserving Juice to use with Apples & Bananas. Drain Maraschino Cherries and chop.				
	Orange Fresh Whole	7.5 Oz	1 lb 3 Oz	2 lb 5 Oz	4 lb 11 Oz		Wash all Fruit. Peel and section Oranges. Place Apples and Bananas in reserved Pineapple Juice to delay browning. Drain before
2	Banana Whole Fresh	7.5 Oz	1 lb 3 Oz	2 lb 5 Oz	4 lb 11 Oz	Sliced	using.
	Pineapple, Chunks JcPk	3 Oz	8 Oz	1 lb	2 lb		
	Cherries, Maraschino	2 IDSD = 1/3 (IDS	2/3 Cup	1 1/3 Cup	Chopped		
3							Mix all Fruit together. Serve immediately, portioning 1/2 cup per serving.
4							

Orange Fresh Whole (Fresh Whole Orange)

SERVING SIZE	ALLERGENS
1 whole	① Contains: Citrus

		NUTRIENTS PER SERV	ING		
CALORIES	CARBOHYDRATES	PROTEIN	TOTAL FAT	CALCIUM	SODIUM
70 kcal	17 g	2 g	0 g	75 mg	0 mg

	INGREDIENTS	SERVINGS 10	SERVINGS 25	SERVINGS 50	SERVINGS 100	PREPARATION STEP
1						WASH HANDS before beginning preparation & SANITIZE surfaces & equipment.
2						Portion according to serving size.
3						

Banana Whole Fresh (Banana)

SERVING SIZE	ALLERGENS
1 each	● Contains: Bananas

		NUTRIENTS PER SERV	ING		
CALORIES	CARBOHYDRATES	PROTEIN	TOTAL FAT	CALCIUM	SODIUM
100 kcal	26 g	2 g	0 g	10 mg	5 mg

	INGREDIENTS	SERVINGS 10	SERVINGS 25	SERVINGS 50	SERVINGS 100	PREPARATION STEP
1						WASH HANDS before beginning preparation & SANITIZE surfaces & equipment.
2						Portion according to serving size.
3						

Milk 1% 8 flz PC (1% Milk)

SERVING SIZE	ALLERGENS
8 fl. oz	● Contains: AllergenMilk

		NUTRIENTS PER SERV	ING		
CALORIES	CARBOHYDRATES	PROTEIN	TOTAL FAT	CALCIUM	SODIUM
100 kcal	13 g	9 g	2.5 g	350 mg	110 mg

	INGREDIENTS	SERVINGS 10	SERVINGS 25	SERVINGS 50	SERVINGS 100	PREPARATION STEP
1						WASH HANDS before beginning preparation & SANITIZE surfaces & equipment.
2						Portion according to serving size.
3						CCP Maintain <40F/4C.
4						

House Salad * (House Salad)

COOK METHOD	SERVING SIZE	ALLERGENS
Chill	1 Cup	9 Contains: Cucumber, Tomato

	NUTRIENTS PER SERVING											
CALORIES CARBOHYDRATES PROTEIN TOTAL FAT CALCIUM SODIUM												
25 kcal	6 g	2 g	0 g	40 mg	15 mg							

	INGREDIENTS	SERVINGS 10	SERVINGS 25	SERVINGS 50	SERVINGS 100	INGREDIENT PREP	PREPARATION STEP
	Lettuce, Iceberg	0.8 head	2 head	4 head	8 head	Diced	WASH HANDS before beginning preparation. SANITIZE surfaces & equipment. Place 1cup Lettuce in serving bowl or plate. Top with Tomatoes and Cucumbers.
1	Lettuce, Romaine Fresh	14.5 Oz	2 lb 4 Oz	4 lb 8 Oz	9 lb	Diced	Place Tcup Lettuce in Serving bowl of place. Top with Tolliatoes and Cucumbers.
ľ	Tomato, Grape Fresh	1 2/3 Cup	1 Qt	2 Qt	1 Gal		
	Cucumber, Fresh	9.5 Oz	1 lb 8 Oz	3 lb	6 lb	Peeled & Sliced	

Chicken Orange Breast (Orange Chicken)

COOK TIME	СООК ТЕМР	COOK METHOD	SERVING SIZE	ALLERGENS
40 Min	350.0 °F	Bake	3 Oz	⊕ Contains: Chicken, AllergenMilk, Citrus, AllergenSoy

	NUTRIENTS PER SERVING											
CALORIES	CARBOHYDRATES	PROTEIN	TOTAL FAT	CALCIUM	SODIUM							
130 kcal	3 g	20 g	4.5 g	10 mg	60 mg							

	INGREDIENTS	SERVINGS 10	SERVINGS 25	SERVINGS 50	SERVINGS 100	INGREDIENT PREP	PREPARATION STEP
	Juice, Lemon RTS	2 Tbsp	1/3 Cup	2/3 Cup	1 1/4 Cup		WASH HANDS before beginning preparation & SANITIZE surfaces & equipment.
	Juice Orange f/BIB 6 flz	3/4 Cup	2 1/8 Cup	1.0 Qt	2 1/8 Qt	Prepared	Combine juices, rind and spice with margarine; mix well. Pour over
1	Orange, Zest	2 Tbsp	1/3 Cup	2/3 Cup	1 1/4 Cup		chicken.
•	Nutmeg, Ground	1/8 tsp	1/4 tsp	3/4 tsp	1 1/4 tsp		
	Pepper, Black Ground	1/4 tsp	3/4 tsp	1 1/4 tsp	2 1/2 tsp		
	Margarine, Solids	2 Tbsp	1/3 Cup	2/3 Cup	1 1/4 Cup		
2	Chicken, Breast Bnls Sknls Large	2 lb 10 Oz	6 lb 8 Oz	13 lb	26 lb		Place chicken in greased baking pans. Pour sauce over chicken.
3							Bake to *internal temp >165F for 15 sec ensuring chicken is cooked throughout.
4							Serve: Pour 3 Tbsp sauce over chicken.

Chicken Orange Breast (Orange Chicken)

		INGREDIENTS	SERVINGS 10	SERVINGS 25	SERVINGS 50	SERVINGS 100	INGREDIENT PREP	PREPARATION STEP
5	5							CCP Maintain >135F/57C. Temperature should be taken every 2 hours during holding. *Maintaining at the proper temperature will present no food safety issue; long hot holding times can affect food quality. Refer to local or regional public health regulations for specific times. CCP Cool: Product must reach 135F/57C to 70F/21C within 2 hrs and 70F/21C to 40F/4C within 4 hrs. CCP Reheat: To internal temp of 165F/74C held 15 sec within 2 hrs - one time only.

Juice Orange f/BIB 6 flz (Orange Juice)

COOK METHOD	SERVING SIZE	ALLERGENS
Make	6 fl. oz	● Contains: Citrus

	NUTRIENTS PER SERVING											
CALORIES CARBOHYDRATES PROTEIN TOTAL FAT CALCIUM SODIUM												
60 kcal	14 g	1 g	0 g	20 mg	10 mg							

	INGREDIENTS	SERVINGS 10	SERVINGS 25	SERVINGS 50	SERVINGS 100	PREPARATION STEP
1						WASH HANDS before beginning preparation & SANITIZE surfaces & equipment.
2	Water, Tap	1 1/2 Qt	3 3/4 Qt	1 Gal 5 Cup	3 Gal 5 Cup	Prepare product as per package instructions.
	Juice, Orange Conc BIB 4:1	1 1/2 Cup	3 3/4 Cup	2.0 Qt	3 3/4 Qt	
3						+CCP - Serve Chilled <40F/4C.

Rice Long Grain & Wild (White & Wild Rice Blend)

СООК ТІМЕ	СООК ТЕМР	COOK-END TEMP	COOK METHOD	SERVING SIZE	ALLERGENS
35 Min	350.0 °F	145 °F	Bake	1/2 Cup	● Contains: Rice, AllergenMilk, AllergenSoy

	NUTRIENTS PER SERVING											
CALORIES CARBOHYDRATES PROTEIN TOTAL FAT CALCIUM SODIUM												
120 kcal	26 g	3 g	1 g	30 mg	55 mg							

	INGREDIENTS	SERVINGS 10	SERVINGS 25	SERVINGS 50	SERVINGS 100	INGREDIENT PREP	PREPARATION STEP
1							WASH HANDS before beginning preparation & SANITIZE surfaces & equipment.
	Salt, lodized	1/4 tsp	1/2 tsp	1 tsp	2 tsp		Cook according to package directions or use the following directions. Place rice and margarine in shallow baking pan. Add salt, and boiling water amount according to manufacturer's
	Margarine, Solids	1 1/4 tsp	1 Tbsp	2 Tbsp	1/4 Cup	Melted	instruction. Stir. Cover pan with heavy duty foil. Bake for 30-35 min until liquid is absorbed. Fluff with fork.
2	Rice, Wild & Long Grain Blend	11 Oz	1 lb 12 Oz	3 lb 8 Oz	7 lb		
	Water, Tap	3 1/3 Cup	2 1/8 Qt	1 Gal	2 Gal 1 Cup	Boiled	
3							For Milk & Cheese or non-hazardous items: Cook to internal temp of 145F/62C held for 15 sec.
4							CCP Maintain: Product held at >135F/57C Temperature should be taken every 2 hours during holding. *Maintaining at the proper temperature will present no food safety issue; long hot holding times can affect food quality.

Rice Long Grain & Wild (White & Wild Rice Blend)

	INGREDIENTS	SERVINGS 10	SERVINGS 25	SERVINGS 50	SERVINGS 100	INGREDIENT PREP	PREPARATION STEP
5							CCP Cool: Product must reach 135F/57C to 70F/21C within 2 hrs and 70F/21C to 40F/4C within 4 hrs.
6							CCP Reheat: To internal temperature of 165F/74C held for at least 15 seconds.

Vegetable Mix Oriental Blend (Oriental Blend Vegetables)

СООК ТЕМР	COOK METHOD	SERVING SIZE	ALLERGENS
0.0 °F	Steam	1/2 Cup	❶Contains: Mushroom, Broccoli, AllergenMilk, Peas, Onion, AllergenSoy

	NUTRIENTS PER SERVING								
CALORIES	CARBOHYDRATES	PROTEIN	TOTAL FAT	CALCIUM	SODIUM				
80 kcal	12 g	3 g	2 g	30 mg	50 mg				

	INGREDIENTS	SERVINGS 10	SERVINGS 25	SERVINGS 50	SERVINGS 100	PREPARATION STEP
1						WASH HANDS before beginning preparation & SANITIZE surfaces & equipment.
	Vegetable Mix, Oriental Frz	2 lb	5 lb	10 lb	20 lb	Steam or boil Vegetables until tender. Add Seasoning and mix well.
2	Margarine, Solids	1 Tbsp 2 tsp	1/4 Cup	1/2 Cup	1 Cup	
	Ginger, Ground	1/4 tsp	1/2 tsp	1 tsp	2 tsp	
3						CCP Maintain: Product held at >135F/57C Temperature should be taken every 2 hours during holding. *Maintaining at the proper temperature will present no food safety issue; long hot holding times can affect food quality.
4						CCP Cool: Product must reach 135F/57C to 70F/21C within 2 hrs and 70F/21C to 40F/4C within 4 hrs.
5						CCP Reheat: To internal temperature of 165F/74C held for at least 15 seconds.

Dressing Italian LoCal PC (LoCal Italian Dressing)

SERVING SIZE	ALLERGENS
1 each	None

	NUTRIENTS PER SERVING								
CALORIES	CARBOHYDRATES	PROTEIN	TOTAL FAT	CALCIUM	SODIUM				
15 kcal	2 g	0 g	1 g	0 mg	135 mg				

	INGREDIENTS	SERVINGS 10	SERVINGS 25	SERVINGS 50	SERVINGS 100	PREPARATION STEP
1						WASH HANDS before beginning preparation & SANITIZE surfaces & equipment.
2						Portion according to serving size.
3						

Margarine Spread Cup PC (Soft Margarine Cup)

SERVING SIZE	ALLERGENS
1 each	€ Contains: AllergenMilk

	NUTRIENTS PER SERVING								
CALORIES	CARBOHYDRATES	PROTEIN	TOTAL FAT	CALCIUM	SODIUM				
25 kcal	0 g	0 g	3 g	0 mg	35 mg				

	INGREDIENTS	SERVINGS 10	SERVINGS 25	SERVINGS 50	SERVINGS 100	PREPARATION STEP
1						WASH HANDS before beginning preparation & SANITIZE surfaces & equipment.
2						Portion according to serving size.
3						

Cake Angel Food Pineapple f/Mix (Pineapple Angel Cake)

COOK TIME	СООК ТЕМР	COOK METHOD	SERVING SIZE	ALLERGENS
35 Min	350.0 °F	Bake	1 each	€ Contains: Pineapple, AllergenEggs, AllergenWheat

NUTRIENTS PER SERVING								
CALORIES	CARBOHYDRATES	PROTEIN	TOTAL FAT	CALCIUM	SODIUM			
160 kcal	38 g	3 g	0 g	75 mg	300 mg			

	INGREDIENTS	SERVINGS 10	SERVINGS 25	SERVINGS 50	SERVINGS 100	PREPARATION STEP
1						WASH HANDS before beginning preparation & SANITIZE surfaces & equipment.
2	Cake Mix, Angel Food	12.5 Oz	1 lb 15 Oz	3 lb 15 Oz	7 lb 13 Oz	Combine cake mix and crushed pineapple. Scale batter into an ungreased 10-inch pan. Bake according to package directions.
_	Pineapple Crushed Chilled JcPk Cnd	1 lb 0 Oz	2 lb 8 Oz	5 lb 1 Oz	10 lb 2 Oz	
3						Cut each cake into 1 oz slices, approximately 12 slices per cake. Cover.
4						CCP Maintain <40F/4C

Pineapple Crushed Chilled JcPk Cnd (Chilled Crushed Pineapple)

COOK METHOD	SERVING UTENSIL	SERVING SIZE	ALLERGENS
Chill	4z Spoodle	1/2 Cup	G Contains: Pineapple

NUTRIENTS PER SERVING									
CALORIES	CARBOHYDRATES	PROTEIN	TOTAL FAT	CALCIUM	SODIUM				
70 kcal	19 g	1 g	0 g	20 mg	5 mg				

	INGREDIENTS	SERVINGS 10	SERVINGS 25	SERVINGS 50	SERVINGS 100	PREPARATION STEP
1	Pineapple, Crushed JcPk	1 1/4 Qt	3 Qt	1 Gal 3 Cup	3 Gal	*WASH HANDS before beginning preparation & SANITIZE surfaces & equipment.
2						Lightly drain Fruit. Portion using 1/2 Cup solid spoodle or #10 scoop.
3						CCP Maintain <40F/4C

Milk 1% 8 flz PC (1% Milk)

SERVING SIZE	ALLERGENS
8 fl. oz	④ Contains: AllergenMilk

NUTRIENTS PER SERVING									
CALORIES	CARBOHYDRATES	PROTEIN	TOTAL FAT	CALCIUM	SODIUM				
100 kcal	13 g	9 g	2.5 g	350 mg	110 mg				

	INGREDIENTS	SERVINGS 10	SERVINGS 25	SERVINGS 50	SERVINGS 100	PREPARATION STEP
1						WASH HANDS before beginning preparation & SANITIZE surfaces & equipment.
2						Portion according to serving size.
3						CCP Maintain <40F/4C.
4						

Pork Loin Roast Ginger Apple (Ginger Apple Pork)

COOK TEMP	COOK METHOD	SERVING SIZE	ALLERGENS
350.0 °F	Bake	3 Oz	❸ Contains: Pork & Products, AllergenMilk, Apples, AllergenSoy

NUTRIENTS PER SERVING								
CALORIES	CARBOHYDRATES	PROTEIN	TOTAL FAT	CALCIUM	SODIUM			
240 kcal	13 g	17 g	14 g	30 mg	75 mg			

	INGREDIENTS	SERVINGS 10	SERVINGS 25	SERVINGS 50	SERVINGS 100	INGREDIENT PREP	PREPARATION STEP
1	Pork, Loin Bnls	2 lb 8 Oz	6 lb 4 Oz	12 lb 8 Oz	25 lb		WASH HANDS before beginning preparation. SANITIZE surfaces & equipment. Place Roast with fat side up in roasting pans. Depending on size, roast at 350F/176C to internal temp >160F/71C held for 15 sec. Convection oven: 350F/176C for 1 hr 15 min.
	Apple Slices, Unsweetened Cnd	2 lb	5 lb	10 lb	20 lb		While Pork is cooking, combine Apples with Juice, Margarine, and Ginger. Slice Meat to order. Serve 3 oz Meat with 1 oz Apple mixture.
2	Juice Apple f/Frz Conc 6 flz	3/4 Cup	2 Cup	1 Qt	2 Qt		
	Margarine, Solids	1.5 Oz	4 Oz	8 Oz	1 lb	Melted	
	Ginger, Ground	1 1/4 tsp	1 Tbsp	2 Tbsp	1/4 Cup		
3							CCP Maintain >140F/60C. Temperature should be taken every 2 hours during holding. *Maintaining at the proper temperature will present no food safety issue; long hot holding times can affect food quality. Refer to local or regional public health regulations for specific times. CCP Cool: Product must reach 140F/60C to 70F/21C within 2 hrs and 70F/21C to 40F/4C within 4 hrs. CCP Reheat: To internal temp of 165F/74C held 15 sec within 2 hrs - one time only.

Pork Loin Roast Ginger Apple (Ginger Apple Pork)

	INGREDIENTS	SERVINGS 10	SERVINGS 25	SERVINGS 50	SERVINGS 100	INGREDIENT PREP	PREPARATION STEP
4							Cook Time: 2-4 hrs

Juice Apple f/Frz Conc 6 flz (Apple Juice)

COOK METHOD	SERVING SIZE	ALLERGENS
Make	6 fl. oz	① Contains: Apples

	NUTRIENTS PER SERVING												
CALORIES CARBOHYDRATES PROTEIN TOTAL FAT CALCIUM SODIUM													
70 kcal	18 g	0 g	0 g	20 mg	20 mg								

	INGREDIENTS	SERVINGS 10	SERVINGS 25	SERVINGS 50	SERVINGS 100	PREPARATION STEP
1						WASH HANDS before beginning preparation & SANITIZE surfaces & equipment.
2	Juice, Apple Conc Frz 5x1	12.25 fl. oz	30.63 fl. oz	61.25 fl. oz	122.5 fl. oz	Dilute in cool water; stirring well, refrigerate.
	Water, Tap	1 1/2 Qt	3 3/4 Qt	1 Gal 5 Cup	3 Gal 5 Cup	
3						CCP Maintain <40F/4C

Potato Red Roasted Herbed f/Fresh (Roasted Red Potatoes)

COOK TIME	СООК ТЕМР	COOK METHOD	SERVING UTENSIL	SERVING SIZE	ALLERGENS
30 Min	375.0 °F	Bake	4z Spoodle	1/2 Cup	● Contains: Potatoes, AllergenMilk

	NUTRIENTS PER SERVING											
CALORIES CARBOHYDRATES PROTEIN TOTAL FAT CALCIUM SODIUM												
130 kcal	28 g	3 g	1 g	30 mg	65 mg							

	INGREDIENTS	SERVINGS 10	SERVINGS 25	SERVINGS 50	SERVINGS 100	INGREDIENT PREP	PREPARATION STEP
1							*WASH HANDS before beginning preparation & SANITIZE surfaces & equipment.
2							WASH ALL PRODUCE under cool, running water. Drain well.
3	Potato, Red Fresh	3 lb	7 lb 8 Oz	15 lb	30 lb		Peel potatoes & cut into wedges.
	Oil, Olive	1 3/4 tsp	1 Tbsp 2 tsp	3 Tbsp	1/3 Cup		Combine all ingredients except potatoes in a bowl.
	Cheese, Parmesan Grated	1 Tbsp 2 tsp	1/4 Cup	1/2 Cup	1 Cup		
4	Thyme, Fresh	1/4 tsp	3/4 tsp	1 1/2 tsp	1 Tbsp		
	Parsley, Fresh	1/4 tsp	3/4 tsp	1 1/2 tsp	1 Tbsp	Minced	
	Salt, lodized	1/8 tsp	1/2 tsp	3/4 tsp	1 1/2 tsp		
	Pepper, Black Ground	1/8 tsp	1/2 tsp	3/4 tsp	1 1/2 tsp		

Potato Red Roasted Herbed f/Fresh (Roasted Red Potatoes)

	INGREDIENTS	SERVINGS 10	SERVINGS 25	SERVINGS 50	SERVINGS 100	INGREDIENT PREP	PREPARATION STEP
5							Add potatoes. Toss evenly to coat potatoes. Arrange in single layer on parchment-lined sheet pans. Roast in until tender, approximately 30 min.
6							CCP Maintain >135F/57C. Temperature should be taken every 2 hours during holding
7							

Zucchini Seasoned f/Frz (Seasoned Zucchini)

COOK TIME	COOK METHOD	SERVING SIZE	ALLERGENS
8 Min	Steam	1/2 Cup	● Contains: AllergenMilk, AllergenSoy

	NUTRIENTS PER SERVING												
CALORIES CARBOHYDRATES PROTEIN TOTAL FAT CALCIUM SODIUM													
30 kcal	4 g	2 g	2 g	20 mg	20 mg								

	INGREDIENTS	SERVINGS 10	SERVINGS 25	SERVINGS 50	SERVINGS 100	PREPARATION STEP
1						WASH HANDS before beginning preparation & SANITIZE surfaces & equipment.
2	Zucchini, Frz	2 lb	5 lb	10 lb	20 lb	Steam or boil vegetables until tender, approximately 6-8 min; or cook according to package instructions. Gently stir in margarine.
_	Margarine, Solids	1 Tbsp 2 tsp	1/4 Cup	1/2 Cup	1 Cup	
3						CCP Maintain: Product held at >135F/57C Temperature should be taken every 2 hours during holding. *Maintaining at the proper temperature will present no food safety issue; long hot holding times can affect food quality.
4						CCP Cool: Product must reach 135F/57C to 70F/21C within 2 hrs and 70F/21C to 40F/4C within 4 hrs.
5						CCP Reheat: To internal temperature of 165F/74C held for at least 15 seconds.

Roll Wheat f/RTB Dough (Wheat Dinner Roll)

COOK TIME	COOK TEMP	COOK-END TEMP	COOK METHOD	SERVING SIZE	ALLERGENS
20 Min	350.0 °F	145 °F	Bake	1 each	① Contains: AllergenWheat, AllergenSoy

NUTRIENTS PER SERVING											
CALORIES CARBOHYDRATES PROTEIN TOTAL FAT CALCIUM SODIUM											
110 kcal	22 g	4 g	2 g	50 mg	230 mg						

	INGREDIENTS	SERVINGS 10	SERVINGS 25	SERVINGS 50	SERVINGS 100	PREPARATION STEP
1						WASH HANDS before beginning preparation & SANITIZE surfaces & equipment.
2						Prepare product as per package instructions.
3	Roll Dough, Whole Wheat	10 each	25 each	50 each	100 each	Place rolls 2 inches apart on baking sheet and bake at 350F/177C until golden brown.
4						For Milk & Cheese or non-hazardous items: Cook to internal temp of 145F/62C held for 15 sec.
5						CCP Maintain <40F/4C

Margarine Spread Cup PC (Soft Margarine Cup)

SERVING SIZE	ALLERGENS				
1 each	€ Contains: AllergenMilk				

	NUTRIENTS PER SERVING										
CALORIES	CARBOHYDRATES	PROTEIN	TOTAL FAT	CALCIUM	SODIUM						
25 kcal	0 g	0 g	3 g	0 mg	35 mg						

	INGREDIENTS	SERVINGS 10	SERVINGS 25	SERVINGS 50	SERVINGS 100	PREPARATION STEP
1						WASH HANDS before beginning preparation & SANITIZE surfaces & equipment.
2						Portion according to serving size.
3						

Strawberry Fruit Salad f/Frz (Strawberry Fruit Cup)

СООК ТЕМР	COOK METHOD	SERVING SIZE	ALLERGENS
0.0 °F	Chill	1/2 Cup	①Contains: Corn, Cinnamon, Pineapple, Citrus, Strawberry

	NUTRIENTS PER SERVING										
CALORIES	CARBOHYDRATES	PROTEIN	TOTAL FAT	CALCIUM	SODIUM						
90 kcal	24 g	0 g	0 g	20 mg	5 mg						

	INGREDIENTS	SERVINGS 10	SERVINGS 25	SERVINGS 50	SERVINGS 100	INGREDIENT PREP	PREPARATION STEP
1	Fruit Salad, Orange Pineapple Melon Grape	1 lb 14 Oz	4 lb 12 Oz	9 lb 8 Oz	19 lb		WASH HANDS before beginning preparation. SANITIZE surfaces & equipment. Pour Fruit Salad into large bowl. Let thaw slightly.
2	Strawberries, Sliced Unsweetened Frz	6.5 Oz	1 lb	2 lb	4 lb	Thawed	Puree Strawberries until smooth.
3	Juice Orange f/BIB 6 flz	2/3 Cup	1 1/2 Cup	3 Cup	1 1/2 Qt	Prepared	Add Juice to Strawberry puree to equal 4 cups per 50 servings. Set aside.
	Nutmeg, Ground	1/4 tsp	1/2 tsp	1 tsp	2 tsp		Combine Spices and blend well. Mix into Juice mixture. Cook and stir over medium heat until Sauce comes to a boil and thickens. Let cool to room temp.
	Cinnamon, Ground	1/2 tsp	1 tsp	2 tsp	1 Tbsp 1 tsp		median reac and sauce comes to a son and trickens. Let coor to room temp.
4	Cornstarch	2 tsp	2 Tbsp	1/4 Cup	1/2 Cup		
	Ginger, Ground	1/8 tsp	1/4 tsp	1/2 tsp	1 tsp		
	Sugar, Granulated Bulk	2 tsp	2 Tbsp	1/4 Cup	1/2 Cup		
5							Mlx in gently with Fruit. Portion 1/2 cup into serving dishes. Refrigerate until time of service.
6							CCP Maintain <40F.

11 Dec 2023 | 7:35 PM

Juice Orange f/BIB 6 flz (Orange Juice)

COOK METHOD	SERVING SIZE	ALLERGENS
Make	6 fl. oz	● Contains: Citrus

	NUTRIENTS PER SERVING										
CALORIES	CARBOHYDRATES	PROTEIN	TOTAL FAT	CALCIUM	SODIUM						
60 kcal	14 g	1 g	0 g	20 mg	10 mg						

	INGREDIENTS	SERVINGS 10	SERVINGS 25	SERVINGS 50	SERVINGS 100	PREPARATION STEP
1						WASH HANDS before beginning preparation & SANITIZE surfaces & equipment.
2	Water, Tap	1 1/2 Qt	3 3/4 Qt	1 Gal 5 Cup	3 Gal 5 Cup	Prepare product as per package instructions.
	Juice, Orange Conc BIB 4:1	1 1/2 Cup	3 3/4 Cup	2.0 Qt	3 3/4 Qt	
3						+CCP - Serve Chilled <40F/4C.

Milk 1% 8 flz PC (1% Milk)

SERVING SIZE	ALLERGENS				
8 fl. oz	● Contains: AllergenMilk				

NUTRIENTS PER SERVING									
CALORIES	CARBOHYDRATES	PROTEIN	TOTAL FAT	CALCIUM	SODIUM				
100 kcal	13 g	9 g	2.5 g	350 mg	110 mg				

	INGREDIENTS	SERVINGS 10	SERVINGS 25	SERVINGS 50	SERVINGS 100	PREPARATION STEP
1						WASH HANDS before beginning preparation & SANITIZE surfaces & equipment.
2						Portion according to serving size.
3						CCP Maintain <40F/4C.
4						

Fish Pollock Tacos (Fish Tacos)

СООК ТІМЕ	COOK-END TEMP	SERVING SIZE	ALLERGENS	
7 Min	145 °F	2 each	Contains: Corn, Onion, AllergenFish, AllergenSulphites	

	NUTRIENTS PER SERVING				
CALORIES	CARBOHYDRATES	PROTEIN	TOTAL FAT	CALCIUM	SODIUM
310 kcal	31 g	21 g	9 g	250 mg	120 mg

	INGREDIENTS	SERVINGS 10	SERVINGS 25	SERVINGS 50	SERVINGS 100	INGREDIENT PREP	PREPARATION STEP		
1							WASH HANDS before beginning preparation & SANITIZE surfaces & equipment.		
2	Onion, Red/Burmuda	1.25 each	3.13 each	6.25 each	12.5 each		Place red onion in bowl and cover with red wine vinegar. Set aside and let sit 30 minutes to quick pickle. In a separate bowl, combine olive oil, spices and cilantro to make a marinade. Mix well.		
	Vinegar, Wine Red	3 1/4 Cup	2 Qt	1 Gal	2 Gal				
	Oil, Olive	1/3 Cup	3/4 Cup	1 1/2 Cup	3 Cup				
	Chili Powder, Mild	2 tsp	2 Tbsp	1/4 Cup	1/2 Cup				
	Oregano, Dry	2 tsp	2 Tbsp	1/4 Cup	1/2 Cup				
	Cumin, Ground	1 1/4 tsp	1 Tbsp	2 Tbsp	1/4 Cup				
	Cilantro, Raw Bunch	2/3 Cup	1 1/2 Cup	3 Cup	1 1/2 Qt	Chopped			

Fish Pollock Tacos (Fish Tacos)

	INGREDIENTS	SERVINGS 10	SERVINGS 25	SERVINGS 50	SERVINGS 100	INGREDIENT PREP	PREPARATION STEP
3	Fish, Pollock 2- 4z Frz	2 lb 8 Oz	6 lb 4 Oz	12 lb 8 Oz	25 lb		Place fish on a dish and pour the marinade over, coating the fish well on both sides. Set aside for 20 minutes, chill. Remove the fish from the marinade. Discard marinade. Place the fish in hot pan. Cook fish undisturbed for 4 minutes, then turn and cook for 2 more minutes. Remove pan from heat and flake the fish making sure to mix in all the marinade that has stuck to the bottom of the pan.
4	Tortilla, Corn 6 in	20 each	50 each	100 each	200 each		Heat the tortilla by placing 4 each between damp paper towels. Microwave on high for 45 seconds. Repeat for remaining tortillas.
5							Assemble the tacos by placing 2 oz fish onto the center of 1 tortilla. Top with 1/2 oz onion.
6							Notes: Can be served with salsa and garnished with lime.
7							Fish: Cook to internal temp of 145F/63C held for 15 sec.
8							CCP Maintain: Product held at >135F/57C Temperature should be taken every 2 hours during holding. *Maintaining at the proper temperature will present no food safety issue; long hot holding times can affect food quality.
9							CCP Cool: Product must reach 135F/57C to 70F/21C within 2 hrs and 70F/21C to 40F/4C within 4 hrs.
10							CCP Reheat: To internal temperature of 165F/74C held for at least 15 seconds.

Rice Spanish w/Veg Base (Spanish Rice)

COOK TIME	СООК ТЕМР	COOK-END TEMP	соок метнор	SERVING SIZE	ALLERGENS
30 Min	0.0 °F	145 °F	Steam	1/2 Cup	❸ Contains: Onion, Tomato, Peppers Bell, Carrots, Corn, Garlic, Rice, Celery

	NUTRIENTS PER SERVING								
CALORIES	CARBOHYDRATES	PROTEIN	TOTAL FAT	CALCIUM	SODIUM				
120 kcal	24 g	3 g	2 g	40 mg	80 mg				

	INGREDIENTS	SERVINGS 10	SERVINGS 25	SERVINGS 50	SERVINGS 100	INGREDIENT PREP	PREPARATION STEP
1							WASH HANDS before beginning preparation & SANITIZE surfaces & equipment.
	Oil, Vegetable	1 Tbsp	2 Tbsp 2 tsp	1/3 Cup	2/3 Cup		Saute onion, celery, and bell pepper in oil.
2	Celery, Fresh	2 Oz	5.5 Oz	10.5 Oz	1 lb 5 Oz	Diced	
	Pepper, Green Fresh	reen Fresh 2.5 Oz 5.5 Oz 11.5 Oz 1 lb 7 Oz Diced					
	Onion, Yellow	3 Oz	7 Oz	14.5 Oz	1 lb 13 Oz	Diced	
3	Rice, White Parboiled	1 1/4 Cup	3 Cup	1 1/2 Qt	3 Qt		Add raw rice and stir 2-3 min until grains are coated with oil.
	Parsley, Dried	1/2 tsp	1 1/2 tsp	1 Tbsp	2 Tbsp		Stir in seasonings. Place rice in steam table pan.
4	Paprika	1/2 tsp	1 tsp	2 tsp	1 Tbsp 1 tsp		
	Cumin, Ground	1/4 tsp	3/4 tsp	1 1/2 tsp	1 Tbsp		

Rice Spanish w/Veg Base (Spanish Rice)

	INGREDIENTS	SERVINGS 10	SERVINGS 25	SERVINGS 50	SERVINGS 100	INGREDIENT PREP	PREPARATION STEP
	Water, Tap	2 1/3 Cup	1 1/2 Qt	3 Qt	1 Gal 3 Cup		Combine tomatoes, base, and water; mix well.
5	Tomato, Diced Cnd	1 Cup	2 1/2 Cup	1 1/4 Qt	2 1/2 Qt		
	Base, Vegetable Paste LS G-F	1 3/4 tsp	1 Tbsp 2 tsp	3 Tbsp	1/3 Cup		
6							Pour Tomato Mixture over Rice.
7							Steam or bake 25-30 min. Stir before serving.
8							For Milk & Cheese or non-hazardous items: Cook to internal temp of 145F/62C held for 15 sec.
9							CCP Maintain: Product held at >135F/57C Temperature should be taken every 2 hours during holding. *Maintaining at the proper temperature will present no food safety issue; long hot holding times can affect food quality.
10							CCP Cool: Product must reach 135F/57C to 70F/21C within 2 hrs and 70F/21C to 40F/4C within 4 hrs.
11							CCP Reheat: To internal temperature of 165F/74C held for at least 15 seconds.

Corn Cobbette Frz (Corn Cobbette)

COOK METHOD	SERVING SIZE	ALLERGENS
Steam	1 each	①Contains: Corn

	NUTRIENTS PER SERVING								
CALORIES	CARBOHYDRATES	PROTEIN	TOTAL FAT	CALCIUM	SODIUM				
70 kcal	18 g	3 g	0.5 g	0 mg	5 mg				

	INGREDIENTS	SERVINGS 10	SERVINGS 25	SERVINGS 50	SERVINGS 100	PREPARATION STEP
1						WASH HANDS before beginning preparation & SANITIZE surfaces & equipment.
2	Corn, Cobbette Frz 2.75z	1 lb 12 Oz	4 lb 5 Oz	8 lb 10 Oz	17 lb 3 Oz	Steam or boil vegetables according to package instructions.
3						CCP Maintain: Product held at >135F/57C Temperature should be taken every 2 hours during holding. *Maintaining at the proper temperature will present no food safety issue; long hot holding times can affect food quality.
4						CCP Cool: Product must reach 135F/57C to 70F/21C within 2 hrs and 70F/21C to 40F/4C within 4 hrs.
5						CCP Reheat: To internal temperature of 165F/74C held for at least 15 seconds.

Garnish Lettuce Shredded (Shredded Lettuce Garnish)

COOK METHOD	SERVING SIZE	ALLERGENS
Chill	1/4 Cup	None

	NUTRIENTS PER SERVING							
CALORIES	CARBOHYDRATES	PROTEIN	TOTAL FAT	CALCIUM	SODIUM			
5 kcal	2 g	0 g	0 g	10 mg	5 mg			

	INGREDIENTS	SERVINGS 10	SERVINGS 25	SERVINGS 50	SERVINGS 100	INGREDIENT PREP	PREPARATION STEP
1							WASH HANDS before beginning preparation & SANITIZE surfaces & equipment.
2							WASH ALL PRODUCE under cool, running water. Drain well.
3	Lettuce, Iceberg	14.5 Oz	2 lb 4 Oz	4 lb 8 Oz	9 lb	Shredded	Serve 1/2 cup per portion.
4							CCP Maintain <40F/4C

Margarine Spread Cup PC (Soft Margarine Cup)

SERVING SIZE	ALLERGENS
1 each	€ Contains: AllergenMilk

		NUTRIENTS PER SERV	ING		
CALORIES	CARBOHYDRATES	PROTEIN	TOTAL FAT	CALCIUM	SODIUM
25 kcal	0 g	0 g	3 g	0 mg	35 mg

	INGREDIENTS	SERVINGS 10	SERVINGS 25	SERVINGS 50	SERVINGS 100	PREPARATION STEP
1						WASH HANDS before beginning preparation & SANITIZE surfaces & equipment.
2						Portion according to serving size.
3						

Pico de Gallo f/Fresh (Pico de Gallo)

COOK METHOD	SERVING SIZE	ALLERGENS
Make	1 #12 sc.	①Contains: Tomato, Garlic, Onion

		NUTRIENTS PER SERV	ING		
CALORIES	CARBOHYDRATES	PROTEIN	TOTAL FAT	CALCIUM	SODIUM
10 kcal	3 g	1 g	0 g	10 mg	15 mg

	INGREDIENTS	SERVINGS 10	SERVINGS 25	SERVINGS 50	SERVINGS 100	INGREDIENT PREP	PREPARATION STEP
1							WASH HANDS before beginning preparation & SANITIZE surfaces & equipment.
	Tomato, Fresh	14.5 Oz	2 lb 4 Oz	4 lb 8 Oz	9 lb	Diced	WASH ALL PRODUCE under cool, running water. Drain well.
	Onion, Red/Burmuda	3 Oz	8 Oz	1 lb	2 lb	Chopped Fine	
	Cilantro, Raw Bunch	2 tsp	2 Tbsp	1/4 Cup	1/2 Cup	Chopped Fine	
2	Pepper, Jalapeno Cnd	2 tsp	2 Tbsp	1/4 Cup	1/2 Cup	Chopped Fine	
	Garlic, Whole Fresh	1/2 tsp	1 1/4 tsp	2 1/2 tsp	1 Tbsp 2 tsp	Minced	
	Garlic, Powder	1/4 tsp	3/4 tsp	1 1/4 tsp	2 1/2 tsp		
	Cumin, Ground	1/4 tsp	3/4 tsp	1 1/4 tsp	2 1/2 tsp		
3							Combine all Ingredients.
4							CCP Maintain <40F/4C

Milk 1% 8 flz PC (1% Milk)

SERVING SIZE	ALLERGENS
8 fl. oz	● Contains: AllergenMilk

		NUTRIENTS PER SERV	ING		
CALORIES	CARBOHYDRATES	PROTEIN	TOTAL FAT	CALCIUM	SODIUM
100 kcal	13 g	9 g	2.5 g	350 mg	110 mg

	INGREDIENTS	SERVINGS 10	SERVINGS 25	SERVINGS 50	SERVINGS 100	PREPARATION STEP
1						WASH HANDS before beginning preparation & SANITIZE surfaces & equipment.
2						Portion according to serving size.
3						CCP Maintain <40F/4C.
4						

Beef Italian Sndw (Italian Beef Sandwich)

СООК ТІМЕ	СООК ТЕМР	COOK METHOD	SERVING SIZE	ALLERGENS
210 Min	450.0 °F	Roast	1 each	Contains: Corn, AllergenWheat, Beef, Garlic

		NUTRIENTS PER SERV	ING		
CALORIES	CARBOHYDRATES	PROTEIN	TOTAL FAT	CALCIUM	SODIUM
270 kcal	30 g	15 g	9 g	100 mg	290 mg

	INGREDIENTS	SERVINGS 10	SERVINGS 25	SERVINGS 50	SERVINGS 100	INGREDIENT PREP	PREPARATION STEP
1							WASH HANDS before beginning preparation & SANITIZE surfaces & equipment.
	Beef, Roast Raw Rnd- Top Inside	1 lb 13 Oz	4 lb 8 Oz	9 lb	18 lb	Thawed	Season thawed meat with seasoning. Place meat in roasting pan. Brown at 450F/232C for about 30 min.
2	Basil, Dried Leaves	1/2 tsp	1 tsp	2 tsp	1 Tbsp 1 tsp		
	Garlic, Powder	1/2 tsp	1 1/2 tsp	1 Tbsp	2 Tbsp		
	Oregano, Dry	1/2 tsp	1 1/2 tsp	1 Tbsp	2 Tbsp		
3	Base, Beef Paste LS G- F	2 tsp	2 Tbsp	1/4 Cup	1/2 Cup		Prepare beef base with water according to package instructions. Pour 1/2 of broth over meat. Reduce heat to 300F/149C. Cover and slowly cook until tender, about 3 hrs. Add beef broth as needed. Slice roast wafer thin with sanitized utensils. Place sliced beef in counter pan. Heat remaining broth and pour over meat. Cover with foil and hold.
	Water, Tap	3 1/4 Cup	2 Qt	1 Gal	2 Gal		remaining stour and pour over mean cover with for and note.

Beef Italian Sndw (Italian Beef Sandwich)

	INGREDIENTS	SERVINGS 10	SERVINGS 25	SERVINGS 50	SERVINGS 100	INGREDIENT PREP	PREPARATION STEP
4							For Fresh Beef, Veal, and Lamb Cuts (Steaks, Roasts, Chops): Cook to internal temp of 145F/63C held for 15 sec.
5	Roll Hoagie	10 each	25 each	50 each	100 each		Serve 2 oz slice beef on bun with a side cup of hot beef broth for dipping.
6							CCP Maintain: Product held at >135F/57C Temperature should be taken every 2 hours during holding. *Maintaining at the proper temperature will present no food safety issue; long hot holding times can affect food quality.
7							CCP Cool: Product must reach 135F/57C to 70F/21C within 2 hrs and 70F/21C to 40F/4C within 4 hrs.
8							CCP Reheat: To internal temperature of 165F/74C held for at least 15 seconds.

Potato Wedges Paprika f/Fresh (Paprika Potatoes)

COOK TIME	СООК ТЕМР	COOK METHOD	SERVING SIZE	ALLERGENS
30 Min	400.0 °F	Bake	1/2 Cup	① Contains: Potatoes

NUTRIENTS PER SERVING										
CALORIES	CARBOHYDRATES	PROTEIN	TOTAL FAT	CALCIUM	SODIUM					
120 kcal	23 g	3 g	3.5 g	10 mg	150 mg					

	INGREDIENTS	SERVINGS 10	SERVINGS 25	SERVINGS 50	SERVINGS 100	INGREDIENT PREP	PREPARATION STEP
1							WASH HANDS before beginning preparation & SANITIZE surfaces & equipment.
2	Potato, Russet/Baking Fresh	2 lb 3 Oz	5 lb 8 Oz	11 lb	22 lb	Cut into Wedges	Place potatoes in a greased baking pan.
3	Oil, Vegetable	2 Tbsp 1 tsp	1/3 Cup	3/4 Cup	1 1/2 Cup		Drizzle oil over potatoes. Turn to coat well.
4	Paprika	1 Tbsp 2 tsp	1/4 Cup	1/2 Cup	1 Cup		Sprinkle salt & pepper over potatoes. Bake at 400F/204C for 30 min, stirring occasionally.
	Salt, lodized	1/2 tsp	1 1/2 tsp	1 Tbsp	2 Tbsp		
5							CCP Maintain: Product held at >135F/57C Temperature should be taken every 2 hours during holding. *Maintaining at the proper temperature will present no food safety issue; long hot holding times can affect food quality.
6							CCP Cool: Product must reach 135F/57C to 70F/21C within 2 hrs and 70F/21C to 40F/4C within 4 hrs.
7							CCP Reheat: To internal temperature of 165F/74C held for at least 15 seconds.

Green Beans Creole Tomato f/Frz (Creole Green Beans)

COOK TEMP	соок метнор	SERVING SIZE	ALLERGENS
0.0 °F	Simmer	1/2 Cup	①Contains: Onion, Peppers Bell, Tomato, Celery, AllergenWheat, AllergenMilk, AllergenSoy, Beans/Legumes

NUTRIENTS PER SERVING										
CALORIES	CARBOHYDRATES	PROTEIN	TOTAL FAT	CALCIUM	SODIUM					
45 kcal	10 g	2 g	1 g	75 mg	135 mg					

	INGREDIENTS	SERVINGS 10	SERVINGS 25	SERVINGS 50	SERVINGS 100	INGREDIENT PREP	PREPARATION STEP
1							WASH HANDS before beginning preparation & SANITIZE surfaces & equipment.
	Onion, Yellow	1 Oz	2 Oz	4 Oz	7.5 Oz	Diced	Sauté onions, peppers and celery in margarine until tender.
2	Pepper, Green Fresh	0.5 Oz	1.5 Oz	2.5 Oz	5 Oz	Diced	
	Celery, Fresh	1 Oz	2.5 Oz	5 Oz	10 Oz	Diced	
	Margarine, Solids	0.5 Oz	0.5 Oz	1.5 Oz	2.5 Oz	Melted	
3	Flour, All Purpose	3/4 tsp	2.0 tsp	1 Tbsp 1 tsp	2 Tbsp 2 tsp		Add flour. Stir until smooth.
4	Tomato, Diced Cnd	1 1/8 Cup	2 3/4 Cup	1 1/2 Qt	2 3/4 Qt		Add tomatoes and salt to above. Stir and cook until thickened.
4	Salt, lodized	1/4 tsp	3/4 tsp	1 1/4 tsp	2 1/2 tsp		

Green Beans Creole Tomato f/Frz (Creole Green Beans)

	INGREDIENTS	SERVINGS 10	SERVINGS 25	SERVINGS 50	SERVINGS 100	INGREDIENT PREP	PREPARATION STEP
5	Sugar, Granulated Bulk	3/4 tsp	2.0 tsp	1 Tbsp 1 tsp	2 Tbsp 2 tsp		Add sugar, green beans and remaining ingredients to tomato mixture. Simmer.
3	Green Beans, Cut Frz	2 lb 4 Oz	5 lb 10 Oz	11 lb 4 Oz	22 lb 8 Oz		
6							CCP Maintain: Product held at >135F/57C Temperature should be taken every 2 hours during holding. *Maintaining at the proper temperature will present no food safety issue; long hot holding times can affect food quality.
7							CCP Cool: Product must reach 135F/57C to 70F/21C within 2 hrs and 70F/21C to 40F/4C within 4 hrs.
8							CCP Reheat: To internal temperature of 165F/74C held for at least 15 seconds.

Applesauce Cinnamon JcPk Cnd (Cinnamon Applesauce)

COOK METHOD	SERVING SIZE	ALLERGENS
Chill	1/2 Cup	● Contains: Apples, Cinnamon

NUTRIENTS PER SERVING										
CALORIES	CARBOHYDRATES	PROTEIN	TOTAL FAT	CALCIUM	SODIUM					
50 kcal	15 g	0 g	0 g	20 mg	5 mg					

	INGREDIENTS	SERVINGS 10	SERVINGS 25	SERVINGS 50	SERVINGS 100	PREPARATION STEP
1						WASH HANDS before beginning preparation & SANITIZE surfaces & equipment.
2	Applesauce, Unswt	1 1/4 Qt	3 1/8 Qt	1 Gal 4 Cup	3 Gal 1 Cup	Mix applesauce with cinnamon to distribute evenly.
	Cinnamon, Ground	1 Tbsp	2 Tbsp 2 tsp	1/3 Cup	2/3 Cup	
3						CCP Maintain <40F/4C

Margarine Spread Cup PC (Soft Margarine Cup)

SERVING SIZE	ALLERGENS
1 each	€ Contains: AllergenMilk

NUTRIENTS PER SERVING										
CALORIES	CARBOHYDRATES	PROTEIN	TOTAL FAT	CALCIUM	SODIUM					
25 kcal	0 g	0 g	3 g	0 mg	35 mg					

	INGREDIENTS	SERVINGS 10	SERVINGS 25	SERVINGS 50	SERVINGS 100	PREPARATION STEP
1						WASH HANDS before beginning preparation & SANITIZE surfaces & equipment.
2						Portion according to serving size.
3						

Milk 1% 8 flz PC (1% Milk)

SERVING SIZE	ALLERGENS
8 fl. oz	● Contains: AllergenMilk

	NUTRIENTS PER SERVING								
CALORIES	CARBOHYDRATES	PROTEIN	TOTAL FAT	CALCIUM	SODIUM				
100 kcal	13 g	9 g	2.5 g	350 mg	110 mg				

	INGREDIENTS	SERVINGS 10	SERVINGS 25	SERVINGS 50	SERVINGS 100	PREPARATION STEP
1						WASH HANDS before beginning preparation & SANITIZE surfaces & equipment.
2						Portion according to serving size.
3						CCP Maintain <40F/4C.
4						

Chicken French f/Thigh (French Chicken)

СООК ТЕМР	соок метнор	SERVING SIZE	ALLERGENS
325.0 °F	Bake	3 Oz	Contains: Chicken, Peas, Tomato, Garlic, Corn, Carrots, Onion, AllergenSulphites

	NUTRIENTS PER SERVING									
CALORIES	CARBOHYDRATES	PROTEIN	TOTAL FAT	CALCIUM	SODIUM					
150 kcal	4 g	18 g	7 g	20 mg	170 mg					

	INGREDIENTS	SERVINGS 10	SERVINGS 25	SERVINGS 50	SERVINGS 100	INGREDIENT PREP	PREPARATION STEP		
1	Chicken, Thigh Bnls Sknls	2 lb 11 Oz	6 lb 12 Oz	13 lb 9 Oz	27 lb 2 Oz		WASH HANDS before beginning preparation. SANITIZE surfaces & equipment. Preprep: Thaw Chicken under refrigeration at <40F./4C Place a single layer of Chicken loosely on baking sheet. Bake immediately or chill at <40F/4C until ready to bake. Bake Chicken until reaches internal temp of >165F/74C held for 15 sec. CCP - Maintain at >140F/60C for only 4 hrs.		
	Dressing, French Bulk	1/3 Cup	1 Cup	2 Cup	1 Qt		Combine French Dressing, Broth, Peas, & Carrots. Heat to boiling & simmer 10 min.		
2	Soup Broth Chicken f/Base	3 Tbsp 1 tsp	1/2 Cup	1 Cup	2 Cup	Prepared			
	Carrot, Fresh	3 Oz	8 Oz	1 lb	2 lb	Sliced			
	Peas, Green Frz	2/3 Cup	1 1/2 Cup	3 Cup	1 1/2 Qt				
3							Pour Sauce over Chicken. Cover & return to oven for 10 min.		

Chicken French f/Thigh (French Chicken)

	INGREDIENTS	SERVINGS 10	SERVINGS 25	SERVINGS 50	SERVINGS 100	INGREDIENT PREP	PREPARATION STEP
4							CCP Maintain >140F/60C. Temperature should be taken every 2 hours during holding. *Maintaining at the proper temperature will present no food safety issue; long hot holding times can affect food quality. Refer to local or regional public health regulations for specific times. CCP Cool: Product must reach 140F/60C to 70F/21C within 2 hrs and 70F/21C to 40F/4C within 4 hrs. CCP Reheat: To internal temp of 165F/74C held 15 sec within 2 hrs - one time only.
5							Cook Time: 30-45 min

Soup Broth Chicken f/Base (Chicken Broth)

СООК ТЕМР	COOK METHOD	SERVING SIZE	ALLERGENS
0.0 °F	Boil	6 fl. oz	❶Contains: Corn, Chicken, Garlic, Onion

	NUTRIENTS PER SERVING								
CALORIES	CARBOHYDRATES	PROTEIN	TOTAL FAT	CALCIUM	SODIUM				
15 kcal	2 g	1 g	0 g	10 mg	120 mg				

	INGREDIENTS	SERVINGS 10	SERVINGS 25	SERVINGS 50	SERVINGS 100	PREPARATION STEP
1						WASH HANDS before beginning preparation & SANITIZE surfaces & equipment.
2	Base, Chicken Paste LS G-F	2 Tbsp	1/3 Cup	2/3 Cup	1 1/3 Cup	Heat Water and add Base, stirring until well dissolved, heated to *internal temp of 145F/62C held for 15 sec.
	Water, Tap	1 3/4 Qt	1 Gal 1 Cup	2 Gal 2 Cup	4 Gal 3 Cup	
3						CCP Maintain: Product held at >135F/57C Temperature should be taken every 2 hours during holding. *Maintaining at the proper temperature will present no food safety issue; long hot holding times can affect food quality.
4						CCP Cool: Product must reach 135F/57C to 70F/21C within 2 hrs and 70F/21C to 40F/4C within 4 hrs.
5						CCP Reheat: To internal temperature of 165F/74C held for at least 15 seconds.

Macaroni & Cheese Side (Macaroni & Cheese)

COOK TIME	СООК ТЕМР	COOK-END TEMP	соок метнор	SERVING SIZE	ALLERGENS
50 Min	350.0 °F	145 °F	Bake	1/2 Cup	❸ Contains: AllergenMilk, AllergenWheat, AllergenFish, AllergenSoy, Mustard

	NUTRIENTS PER SERVING												
CALORIES	CALORIES CARBOHYDRATES PROTEIN TOTAL FAT CALCIUM SODIUM												
240 kcal	25 g	10 g	11 g	200 mg	290 mg								

	INGREDIENTS	SERVINGS 10	SERVINGS 25	SERVINGS 50	SERVINGS 100	INGREDIENT PREP	PREPARATION STEP
1	Macaroni, Elbow Dry	8 Oz	1 lb 4 Oz	2 lb 8 Oz	5 lb		WASH HANDS before beginning preparation & SANITIZE surfaces & equipment.
	Margarine, Solids	2 Tbsp 1 tsp	1/3 Cup	3/4 Cup	1 1/2 Cup	Melted	Stir macaroni into boiling water. Cook 10-12 min or until tender, stirring occasionally. Drain well.
2	Flour, All Purpose	3 Tbsp 1 tsp	1/2 Cup	1 Cup	2 Cup		
2	Salt, lodized	1/4 tsp	3/4 tsp	1 1/2 tsp	1 Tbsp		
	Mustard, Ground	1/4 tsp	3/4 tsp	1 1/2 tsp	1 Tbsp		
	Sauce, Worcestershire	1 1/4 tsp	1 Tbsp	2 Tbsp	1/4 Cup		
3	Milk, 2% Bulk	1 2/3 Cup	1 Qt	2 Qt	1 Gal		Melt 1st portion margarine. Stir in flour and seasoning.
4	Cheese, Cheddar Shredded	6.5 Oz	1 lb	2 lb	4 lb	Shredded	Add milk gradually, stirring constantly. Cook until thickened.

Macaroni & Cheese Side (Macaroni & Cheese)

	INGREDIENTS	SERVINGS 10	SERVINGS 25	SERVINGS 50	SERVINGS 100	INGREDIENT PREP	PREPARATION STEP
5	Bread Crumbs, Plain	1.5 Oz	4 Oz	8 Oz	1 lb		Add cheese to sauce; stir until smooth. Pour cheese sauce over macaroni. Mix well. Scale into baking pans, 12 lbs per pan.
	Margarine, Solids	2 tsp	2 Tbsp	1/4 Cup	1/2 Cup	Melted #2	
6							Combine bread crumbs and 2nd portion margarine. Sprinkle over macaroni and cheese. Bake at 350F/176C for 30-40 min.
7							For Milk & Cheese or non-hazardous items: Cook to internal temp of 145F/62C held for 15 sec.
8							CCP Maintain: Product held at >135F/57C Temperature should be taken every 2 hours during holding. *Maintaining at the proper temperature will present no food safety issue; long hot holding times can affect food quality.
9							CCP Cool: Product must reach 135F/57C to 70F/21C within 2 hrs and 70F/21C to 40F/4C within 4 hrs.
10							CCP Reheat: To internal temperature of 165F/74C held for at least 15 seconds.

Vegetable Mix Italian f/Indv Frz (Italian Mix Vegetables)

СООК ТЕМР	COOK METHOD	SERVING SIZE	ALLERGENS
0.0 °F	Steam	1 Cup	❶Contains: Cauliflower, Carrots, Beans/Legumes, AllergenMilk, AllergenSoy, Peppers Bell

	NUTRIENTS PER SERVING												
CALORIES	CALORIES CARBOHYDRATES PROTEIN TOTAL FAT CALCIUM SODIUM												
100 kcal	16 g	4 g	4 g	100 mg	85 mg								

	INGREDIENTS	SERVINGS 10	SERVINGS 25	SERVINGS 50	SERVINGS 100	INGREDIENT PREP	PREPARATION STEP
1							WASH HANDS before beginning preparation & SANITIZE surfaces & equipment.
	Basil, Dried Leaves	3 tsp	2 Tbsp	1/4 Cup	1/2 Cup		Steam or boil Vegetables until tender. Add Seasonings and mix well.
	Oregano, Dry	3 tsp	2 Tbsp	1/4 Cup	1/2 Cup		
	Margarine, Solids	3 Tbsp 1 tsp	1/2 Cup	1 Cup	2 Cup		
2	Pepper, Red Frz	2.5 Oz	6.5 Oz	12.5 Oz	1 lb 9 Oz	Diced	
	Beans, Lima Baby Frz	5 Oz	12.5 Oz	1 lb 9 Oz	3 lb 2 Oz		
	Green Beans, Italian Cut Frz	15 Oz	2 lb 5 Oz	4 lb 11 Oz	9 lb 5 Oz		
	Carrot, Bias Cut Frz	1 lb 2 Oz	2 lb 12 Oz	5 lb 8 Oz	11 lb		

Vegetable Mix Italian f/Indv Frz (Italian Mix Vegetables)

INGREDIENTS	SERVINGS 10	SERVINGS 25	SERVINGS 50	SERVINGS 100	INGREDIENT PREP	PREPARATION STEP
Cauliflower, Frz	1 lb 4 Oz	3 lb 2 Oz	6 lb 4 Oz	12 lb 8 Oz		
Zucchini, Frz	1 lb 4 Oz	3 lb 2 Oz	6 lb 4 Oz	12 lb 8 Oz		
						CCP Maintain: Product held at >135F/57C Temperature should be taken every 2 hours during holding. *Maintaining at the proper temperature will present no food safety issue; long hot holding times can affect food quality.
						CCP Cool: Product must reach 135F/57C to 70F/21C within 2 hrs and 70F/21C to 40F/4C within 4 hrs.
						CCP Reheat: To internal temperature of 165F/74C held for at least 15 seconds.

Roll Wheat f/RTB Dough (Wheat Dinner Roll)

COOK TIME	E COOK TEMP COOK-END TEMP		COOK METHOD	SERVING SIZE	ALLERGENS		
20 Min	350.0 °F	145 °F	Bake	1 each	● Contains: AllergenWheat, AllergenSoy		

	NUTRIENTS PER SERVING											
CALORIES CARBOHYDRATES PROTEIN TOTAL FAT CALCIUM SODIUM												
110 kcal	22 g	4 g	2 g	50 mg	230 mg							

	INGREDIENTS	SERVINGS 10	SERVINGS 25	SERVINGS 50	SERVINGS 100	PREPARATION STEP
1						WASH HANDS before beginning preparation & SANITIZE surfaces & equipment.
2						Prepare product as per package instructions.
3	Roll Dough, Whole Wheat	10 each	25 each	50 each	100 each	Place rolls 2 inches apart on baking sheet and bake at 350F/177C until golden brown.
4						For Milk & Cheese or non-hazardous items: Cook to internal temp of 145F/62C held for 15 sec.
5						CCP Maintain <40F/4C

Margarine Spread Cup PC (Soft Margarine Cup)

SERVING SIZE	ALLERGENS
1 each	€ Contains: AllergenMilk

	NUTRIENTS PER SERVING												
CALORIES CARBOHYDRATES PROTEIN TOTAL FAT CALCIUM SODIUM													
25 kcal	0 g	0 g	3 g	0 mg	35 mg								

	INGREDIENTS	SERVINGS 10	SERVINGS 25	SERVINGS 50	SERVINGS 100	PREPARATION STEP
1						WASH HANDS before beginning preparation & SANITIZE surfaces & equipment.
2						Portion according to serving size.
3						

Pear Halves Poached f/Cnd (Poached Pears)

COOK TIME	COOK TEMP	COOK-END TEMP	COOK METHOD	SERVING SIZE	ALLERGENS
15 Min	350.0 °F	145 °F	Poach	1/2 Cup	● Contains: Pear, Citrus, Cinnamon

	NUTRIENTS PER SERVING						
CALORIES	CARBOHYDRATES	PROTEIN	TOTAL FAT	CALCIUM	SODIUM		
100 kcal	26 g	1 g	0 g	30 mg	10 mg		

	INGREDIENTS	SERVINGS 10	SERVINGS 25	SERVINGS 50	SERVINGS 100	PREPARATION STEP
1	Pears, Halves JcPk	1 1/4 Qt	3 1/4 Qt	1 Gal 4 Cup	3 Gal 2 Cup	WASH HANDS before beginning preparation & SANITIZE surfaces & equipment.
	Sugar, Brown Light	3 Tbsp 2 tsp	1/2 Cup	1 1/8 Cup	2 1/4 Cup	Drain pears. Reserve juice. Place pears cut side down in counter pans.
	Sugar, Granulated Bulk	2 Tbsp	1/3 Cup	2/3 Cup	1 1/3 Cup	
2	Cinnamon, Ground	1 Tbsp	2 Tbsp 2 tsp	1/3 Cup	2/3 Cup	
	Nutmeg, Ground	1 Tbsp	2 Tbsp 2 tsp	1/3 Cup	2/3 Cup	
	Juice, Lemon RTS	1 Tbsp 1 tsp	3 Tbsp	1/3 Cup	3/4 Cup	
3						Mix sugars, cinnamon, nutmeg and lemon juice. Add to1.25 qt reserved juice. Heat to boiling, stirring until sugar is dissolved.

Pear Halves Poached f/Cnd (Poached Pears)

	INGREDIENTS	SERVINGS 10	SERVINGS 25	SERVINGS 50	SERVINGS 100	PREPARATION STEP
4						Pour over pears. Mix thoroughly for flavors to distribute. Bake pears until sauce is bubbly and pears are heated through.
5						Portion: Serve 1/2 cup pears cut side up with sweetened syrup.
6						For Milk & Cheese or non-hazardous items: Cook to internal temp of 145F/62C held for 15 sec.
7						CCP Maintain: Product held at >135F/57C Temperature should be taken every 2 hours during holding. *Maintaining at the proper temperature will present no food safety issue; long hot holding times can affect food quality.
8						CCP Cool: Product must reach 135F/57C to 70F/21C within 2 hrs and 70F/21C to 40F/4C within 4 hrs.
9						CCP Reheat: To internal temperature of 165F/74C held for at least 15 seconds.
10						

Milk 1% 8 flz PC (1% Milk)

SERVING SIZE	ALLERGENS
8 fl. oz	● Contains: AllergenMilk

	NUTRIENTS PER SERVING						
CALORIES	CARBOHYDRATES	PROTEIN	TOTAL FAT	CALCIUM	SODIUM		
100 kcal	13 g	9 g	2.5 g	350 mg	110 mg		

	INGREDIENTS	SERVINGS 10	SERVINGS 25	SERVINGS 50	SERVINGS 100	PREPARATION STEP
1						WASH HANDS before beginning preparation & SANITIZE surfaces & equipment.
2						Portion according to serving size.
3						CCP Maintain <40F/4C.
4						

Eggplant Breaded f/RTC (Breaded Eggplant)

COOK METHOD	SERVING SIZE	ALLERGENS
Bake	2 each	• Contains: AllergenWheat

NUTRIENTS PER SERVING						
CALORIES	CARBOHYDRATES	PROTEIN	TOTAL FAT	CALCIUM	SODIUM	
210 kcal	22 g	6 g	12 g	50 mg	190 mg	

	INGREDIENTS	SERVINGS 10	SERVINGS 25	SERVINGS 50	SERVINGS 100	PREPARATION STEP
1	Eggplant, Brd Frz	2 lb 3 Oz	5 lb 8 Oz	11 lb	22 lb	WASH HANDS before beginning preparation & SANITIZE surfaces & equipment.
2						Prepare per manufacturer's instructions to *internal temp 145F for 15 sec.
3						CCP Maintain: Product held at >135F/57C Temperature should be taken every 2 hours during holding. *Maintaining at the proper temperature will present no food safety issue; long hot holding times can affect food quality.
4						CCP Cool: Product must reach 135F/57C to 70F/21C within 2 hrs and 70F/21C to 40F/4C within 4 hrs.
5						CCP Reheat: To internal temperature of 165F/74C held for at least 15 seconds.

Pasta Angel Hair in Marinara Sc (Angel Pasta/Marinara)

COOK METHOD	SERVING SIZE	ALLERGENS
Dysphasia 2	1/2 Cup	●Contains: Peppers Bell, Onion, Tomato, Celery, Garlic, AllergenFish, AllergenWheat, AllergenMilk, AllergenSoy

	NUTRIENTS PER SERVING											
CALORIES	CALORIES CARBOHYDRATES PROTEIN TOTAL FAT CALCIUM SODIUM											
160 kcal	28 g	5 g	3 g	40 mg	140 mg							

	INGREDIENTS	SERVINGS 10	SERVINGS 25	SERVINGS 50	SERVINGS 100	INGREDIENT PREP	PREPARATION STEP
	Pasta Angel Hair Buttered	1 1/4 Qt	3 1/8 Qt	1 Gal 4 Cup	3 Gal 1 Cup		WASH HANDS before beginning preparation. SANITIZE surfaces & equipment.
1	Sauce Marinara	1 1/4 Cup	3 1/8 Cup	1 1/2 Qt	3 1/8 Qt	Prepared	Prepare Pasta & Sauce as per separate recipe. Stir Sauce into Pasta to ensure complete coverage. CCP - Maintain >140F for only 4 hrs. Portion 1/2 cup per serving.

Pasta Angel Hair Buttered (Angel Hair Pasta)

COOK TIME	COOK METHOD	SERVING SIZE	ALLERGENS
8 Min	Boil	1/2 Cup	❶ Contains: AllergenSoy, AllergenWheat, AllergenMilk

	NUTRIENTS PER SERVING											
CALORIES	CALORIES CARBOHYDRATES PROTEIN TOTAL FAT CALCIUM SODIUM											
140 kcal	24 g	5 g	2.5 g	20 mg	40 mg							

	INGREDIENTS	SERVINGS 10	SERVINGS 25	SERVINGS 50	SERVINGS 100	INGREDIENT PREP	PREPARATION STEP
1							WASH HANDS before beginning preparation & SANITIZE surfaces & equipment.
	Water, Tap	1 1/4 Qt	3 1/4 Qt	1 Gal 4 Cup	3 Gal 2 Cup		Bring Water to a boil. Add pasta gradually while stirring. Reheat to boiling temp. Cook uncovered at a fast boil until tender, approximately 8-10 min. Test for doneness. Pasta should still be firm to the bite. Stir occasionally to help prevent sticking. Drain.
2	Pasta, Angel Hair Dry	11 Oz	1 lb 12 Oz	3 lb 8 Oz	7 lb		to the bite. 3th occasionally to help prevent sticking. Drain.
3	Margarine, Solids	2 Tbsp	1/3 Cup	2/3 Cup	1 1/4 Cup	Melted	Mix in melted margarine until well blended. Stir in salt.
3	Salt, lodized	1/8 tsp	1/8 tsp	1/4 tsp	1/2 tsp		
4							CCP Maintain: Product held at >135F/57C Temperature should be taken every 2 hours during holding. *Maintaining at the proper temperature will present no food safety issue; long hot holding times can affect food quality.
5							CCP Cool: Product must reach 135F/57C to 70F/21C within 2 hrs and 70F/21C to 40F/4C within 4 hrs.

Pasta Angel Hair Buttered (Angel Hair Pasta)

	INGREDIENTS	SERVINGS 10	SERVINGS 25	SERVINGS 50	SERVINGS 100	INGREDIENT PREP	PREPARATION STEP
6							CCP Reheat: To internal temperature of 165F/74C held for at least 15 seconds.
7							

Sauce Marinara (Marinara Sauce)

COOK TIME	COOK METHOD	SERVING SIZE	ALLERGENS
30 Min	Simmer	2 fl. oz	①Contains: Peppers Bell, Onion, Tomato, Celery, AllergenFish, AllergenSoy, Garlic

	NUTRIENTS PER SERVING											
CALORIES	CALORIES CARBOHYDRATES PROTEIN TOTAL FAT CALCIUM SODIUM											
35 kcal	8 g	2 g	0.5 g	50 mg	210 mg							

	INGREDIENTS	SERVINGS 10	SERVINGS 25	SERVINGS 50	SERVINGS 100	INGREDIENT PREP	PREPARATION STEP
1							WASH HANDS before beginning preparation & SANITIZE surfaces & equipment.
	Onion, Yellow	2.5 Oz	6.5 Oz	12.5 Oz	1 lb 9 Oz	Minced	Saute onions, pepper, and celery in oil until tender.
	Pepper, Green Fresh	2.5 Oz	6.5 Oz	12.5 Oz	1 lb 9 Oz	Minced	
2	Celery, Fresh	2.5 Oz	6.5 Oz	12.5 Oz	1 lb 9 Oz	Minced	
	Oil, Vegetable	1/2 tsp	1 1/2 tsp	3.0 tsp	1 Tbsp 3 tsp		
	Sugar, Granulated Bulk	1.0 tsp	2 1/4 tsp	1 Tbsp 2 tsp	3 Tbsp		Add remaining ingredients. Bring to boil. Simmer for 30 min. Remove bay leaf.
3	Tomato, Diced Cnd	1 1/2 Cup	3 3/4 Cup	2.0 Qt	3 3/4 Qt		
	Tomato Paste, Cnd	1/3 Cup	3/4 Cup	1 2/3 Cup	3 1/3 Cup		
	Water, Tap	1/3 Cup	3/4 Cup	1 2/3 Cup	3 1/3 Cup		

Sauce Marinara (Marinara Sauce)

INGREDIENTS	SERVINGS 10	SERVINGS 25	SERVINGS 50	SERVINGS 100	INGREDIENT PREP	PREPARATION STEP
Oregano, Dry	1/4 tsp	3/4 tsp	1 3/4 tsp	1 Tbsp		
Salt, lodized	1/2 tsp	1 1/8 tsp	2 1/4 tsp	1 Tbsp 1 tsp		
Garlic, Powder	1/2 tsp	1 1/8 tsp	2 1/4 tsp	1 Tbsp 1 tsp		
Basil, Dried Leaves	1/8 tsp	1/4 tsp	1/2 tsp	3/4 tsp		
Bay Leaf, Whole	0.4 each	1 each	2 each	4 each		
Parsley, Dried	1.0 tsp	2 1/4 tsp	1 Tbsp 2 tsp	3 Tbsp		
Sauce, Worcestershire	1/2 tsp	1 1/8 tsp	2 1/4 tsp	1 Tbsp 1 tsp		
						CCP Maintain: Product held at >135F/57C Temperature should be taken every 2 hours during holding. *Maintaining at the proper temperature will present no food safety issue long hot holding times can affect food quality.
						CCP Cool: Product must reach 135F/57C to 70F/21C within 2 hrs and 70F/21C to 40F/40 within 4 hrs.
						CCP Reheat: To internal temperature of 165F/74C held for at least 15 seconds.

Spinach w/Garlic Butter (Spinach with Garlic Butter)

COOK TEMP	COOK METHOD	SERVING UTENSIL	SERVING SIZE	ALLERGENS
350.0 °F	Cook	Slotted Spoon	1/2 Cup	● Contains: AllergenMilk, Spinach, Garlic

	NUTRIENTS PER SERVING											
CALORIES	CALORIES CARBOHYDRATES PROTEIN TOTAL FAT CALCIUM SODIUM											
45 kcal	4 g	3 g	3.5 g	100 mg	105 mg							

	INGREDIENTS	SERVINGS 10	SERVINGS 25	SERVINGS 50	SERVINGS 100	INGREDIENT PREP	PREPARATION STEP
1 2 3	Spread Garlic Butter	1 Oz	3 Oz	6 Oz	12 Oz	Prepared	WASH HANDS before beginning preparation & SANITIZE surfaces & equipment.
	Spinach, Fresh	1 lb 13 Oz	4 lb 8 Oz	9 lb	18 lb	Trimmed	
	Salt, lodized	1/8 tsp	1/2 tsp	3/4 tsp	1 1/2 tsp		Prepare Garlic Butter per separate recipe. Blanch Spinach in hot Water for 2 minutes. Drain and place in ice water bath immediately to cool. Drain thoroughly; squeeze out any remaining liquid.
	Pepper, Black Ground	1/8 tsp	1/2 tsp	3/4 tsp	1 1/2 tsp		
							Place Spinach in pan(s). Sprinkle with Salt and Pepper. Dot with Garlic Butter. Cover and Bake at 350F for 10-15 minutes.
							CCP Maintain: Product held at >135F/57C Temperature should be taken every 2 hours during holding. *Maintaining at the proper temperature will present no food safety issue; long hot holding times can affect food quality.

Spinach w/Garlic Butter (Spinach with Garlic Butter)

	INGREDIENTS	SERVINGS 10	SERVINGS 25	SERVINGS 50	SERVINGS 100	INGREDIENT PREP	PREPARATION STEP
5							CCP Cool: Product must reach 135F/57C to 70F/21C within 2 hrs and 70F/21C to 40F/4C within 4 hrs.
6							CCP Reheat: To internal temperature of 165F/74C held for at least 15 seconds.

Spread Garlic Butter (Garlic Butter Spread)

COOK METHOD	SERVING SIZE	ALLERGENS			
Mix & Chill	1 Oz	● Contains: AllergenMilk, Garlic			

		NUTRIENTS PER SERV	ING		
CALORIES	CARBOHYDRATES	PROTEIN	TOTAL FAT	CALCIUM	SODIUM
220 kcal	0 g	0 g	25 g	20 mg	5 mg

	INGREDIENTS	SERVINGS 10	SERVINGS 25	SERVINGS 50	SERVINGS 100	INGREDIENT PREP	PREPARATION STEP
1							WASH HANDS before beginning preparation & SANITIZE surfaces & equipment.
2	Butter, Unsalted Bulk	10.5 Oz	1 lb 11 Oz	3 lb 5 Oz	6 lb 11 Oz		Blend butter with a mixer 10 minutes until light and fluffy.
	Garlic, Whole Fresh	1 Tbsp	2 Tbsp 2 tsp	1/3 Cup	2/3 Cup	Minced	Add garlic and blend for 1 minute. Add thyme and blend for 1 minute. Add parsley and blend for 5 minutes until mixed thoroughly.
3	Thyme, Ground	1/2 tsp	1 1/4 tsp	3 tsp	1 Tbsp 2 tsp		
	Parsley, Fresh	1 1/2 tsp	1 Tbsp 1 tsp	2 Tbsp 2 tsp	1/3 Cup	Minced	
4							CCP Maintain <40F/4C.

Margarine Spread Cup PC (Soft Margarine Cup)

SERVING SIZE	ALLERGENS
1 each	€ Contains: AllergenMilk

		NUTRIENTS PER SERV	ING		
CALORIES	CARBOHYDRATES	PROTEIN	TOTAL FAT	CALCIUM	SODIUM
25 kcal	0 g	0 g	3 g	0 mg	35 mg

	INGREDIENTS	SERVINGS 10	SERVINGS 25	SERVINGS 50	SERVINGS 100	PREPARATION STEP
1						WASH HANDS before beginning preparation & SANITIZE surfaces & equipment.
2						Portion according to serving size.
3						

Yogurt Vanilla Spiced & Fruit Cocktail (Fruit Cocktail & Yogurt)

COOK METHOD	SERVING SIZE	ALLERGENS
Mix & Chill	1 Cup	Gontains: AllergenMilk, Pineapple, Cinnamon, Cherry, Peach, Pear

		NUTRIENTS PER SERV	ING		
CALORIES	CARBOHYDRATES	PROTEIN	TOTAL FAT	CALCIUM	SODIUM
160 kcal	32 g	7 g	1.5 g	225 mg	85 mg

	INGREDIENTS	SERVINGS 10	SERVINGS 25	SERVINGS 50	SERVINGS 100	INGREDIENT PREP	PREPARATION STEP
1							WASH HANDS before beginning preparation & SANITIZE surfaces & equipment.
	Yogurt, Vanilla Low Fat Bulk	Tat 1 1/4 Qt 3.0 Qt 1 Gal 3 Cup 3 Gal Combine yogurt, cinnamon 8		Combine yogurt, cinnamon & nutmeg. Keep chilled.			
2	Cinnamon, Ground	1/2 tsp	1 1/4 tsp	2 3/4 tsp	1 Tbsp 2 tsp		
	Nutmeg, Ground	1/4 tsp	3/4 tsp	1 1/4 tsp	2 3/4 tsp		
3	Fruit Cocktail, JcPk	2 lb 11 Oz	6 lb 12 Oz	13 lb 7 Oz	26 lb 14 Oz	Drained	Fold yogurt into fruit. Portion and cover.
4							CCP Maintain <40F/4C

Milk 1% 8 flz PC (1% Milk)

SERVING SIZE	ALLERGENS
8 fl. oz	● Contains: AllergenMilk

		NUTRIENTS PER SERV	ING		
CALORIES	CARBOHYDRATES	PROTEIN	TOTAL FAT	CALCIUM	SODIUM
100 kcal	13 g	9 g	2.5 g	350 mg	110 mg

	INGREDIENTS	SERVINGS 10	SERVINGS 25	SERVINGS 50	SERVINGS 100	PREPARATION STEP
1						WASH HANDS before beginning preparation & SANITIZE surfaces & equipment.
2						Portion according to serving size.
3						CCP Maintain <40F/4C.
4						

Steak Salisbury w/Gravy f/Hmd Patty (Salisbury Steak & Gravy)

COOK METHOD	SERVING SIZE	ALLERGENS
Make	3 Oz	Contains: Beef, Garlic, AllergenMilk, AllergenWheat, AllergenSoy, Onion

NUTRIENTS PER SERVING											
CALORIES	CARBOHYDRATES	PROTEIN	TOTAL FAT	CALCIUM	SODIUM						
240 kcal	8 g	15 g	16 g	50 mg	510 mg						

	INGREDIENTS	SERVINGS 10	SERVINGS 25	SERVINGS 50	SERVINGS 100	INGREDIENT PREP	PREPARATION STEP
1							WASH HANDS before beginning preparation & SANITIZE surfaces & equipment.
2	Steak Salisbury f/Hmd Patty	10 each	25 each	50 each	100 each	Prepared	Prepare steak patty and gravy as per separate recipes.
	Gravy Brown f/Mix	20 fl. oz	50 fl. oz	100 fl. oz	200 fl. oz	Prepared	
3							To serve: Cover 3 oz steak with 2 fl oz gravy.
4							CCP Maintain: Product held at >135F/57C Temperature should be taken every 2 hours during holding. *Maintaining at the proper temperature will present no food safety issue; long hot holding times can affect food quality.
5							CCP Cool: Product must reach 135F/57C to 70F/21C within 2 hrs and 70F/21C to 40F/4C within 4 hrs.
6				_		_	CCP Reheat: To internal temperature of 165F/74C held for at least 15 seconds.
7							

Steak Salisbury f/Hmd Patty (Salisbury Steak)

COOK TIME	COOK TEMP COOK-END TEMP		COOK METHOD SERVING SIZE		OOK-END TEMP COOK METHOD SERVING SIZE		ALLERGENS
35 Min	325.0 °F	160 °F	Bake	3 Oz	❸ Contains: Beef, Onion, AllergenMilk, AllergenWheat, Garlic		

NUTRIENTS PER SERVING											
CALORIES	CARBOHYDRATES	PROTEIN	TOTAL FAT	CALCIUM	SODIUM						
220 kcal	5 g	15 g	16 g	40 mg	230 mg						

	INGREDIENTS	SERVINGS 10	SERVINGS 25	SERVINGS 50	SERVINGS 100	INGREDIENT PREP	PREPARATION STEP
1							WASH HANDS before beginning preparation & SANITIZE surfaces & equipment.
	Onion, Yellow	1/3 Cup	1 Cup	2 Cup	1 Qt	Chopped Fine	Mix all ingredients in mixer. Avoid over mixing. CCP Maintain <40F/4C until ready to bake.
	Bread Crumbs, Plain	1/3 Cup	1 Cup	2 Cup	1 Qt		
	Milk, 2% Bulk	1/3 Cup	1 Cup	2 Cup	1 Qt		
2	Salt, lodized	1/2 tsp	1 1/2 tsp	1 Tbsp	2 Tbsp		
	Pepper, Black Ground	1/2 tsp	1 tsp	2 tsp	1 Tbsp 1 tsp		
	Garlic, Powder	1/4 tsp	3/4 tsp	1 1/2 tsp	1 Tbsp		
	Beef, Ground 80-85/20-15 Raw	2 lb 6 Oz	6 lb	12 lb	24 lb		

Steak Salisbury f/Hmd Patty (Salisbury Steak)

	INGREDIENTS	SERVINGS 10	SERVINGS 25	SERVINGS 50	SERVINGS 100	INGREDIENT PREP	PREPARATION STEP
3							Portion 1/4 cup for each patty into baking pans and flatten slightly. CCP Maintain <40F/4C if not baking immediately. Bake at for 25-35 min. Transfer to steam table pans, overlapping slightly.
4							For Ground Meat (Beef, Pork, Veal, Lamb) and Meat Mixtures: Cook to internal temp of 160F/71C held for 3 minutes.
5							CCP Maintain: Product held at >135F/57C Temperature should be taken every 2 hours during holding. *Maintaining at the proper temperature will present no food safety issue; long hot holding times can affect food quality.
6							CCP Cool: Product must reach 135F/57C to 70F/21C within 2 hrs and 70F/21C to 40F/4C within 4 hrs.
7							CCP Reheat: To internal temperature of 165F/74C held for at least 15 seconds.

Gravy Brown f/Mix (Brown Gravy)

COOK-END TEMP	COOK METHOD	SERVING SIZE	ALLERGENS
145 °F	Simmer	2 fl. oz	❶Contains: AllergenWheat, AllergenSoy, AllergenMilk

NUTRIENTS PER SERVING											
CALORIES	CARBOHYDRATES	PROTEIN	TOTAL FAT	CALCIUM	SODIUM						
20 kcal	4 g	1 g	0.5 g	10 mg	280 mg						

	INGREDIENTS	SERVINGS 10	SERVINGS 25	SERVINGS 50	SERVINGS 100	PREPARATION STEP
1						WASH HANDS before beginning preparation & SANITIZE surfaces & equipment.
2	Gravy Mix, Brown Dry	2 Oz	5 Oz	10 Oz	1 lb 4 Oz	Follow package directions for preparation.
	Water, Tap	2 1/2 Cup	1 1/2 Qt	3 1/8 Qt	1 Gal 4 Cup	
3						For Milk & Cheese or non-hazardous items: Cook to internal temp of 145F/62C held for 15 sec.
4						CCP Maintain: Product held at >135F/57C Temperature should be taken every 2 hours during holding. *Maintaining at the proper temperature will present no food safety issue; long hot holding times can affect food quality.
5						CCP Cool: Product must reach 135F/57C to 70F/21C within 2 hrs and 70F/21C to 40F/4C within 4 hrs.
6						CCP Reheat: To internal temperature of 165F/74C held for at least 15 seconds.

Potato Mashed f/Pearls (Mashed Potatoes)

COOK METHOD	SERVING SIZE	ALLERGENS
Boil	1/2 Cup	● Contains: AllergenSoy, Potatoes, AllergenMilk

NUTRIENTS PER SERVING											
CALORIES	CARBOHYDRATES	PROTEIN	TOTAL FAT	CALCIUM	SODIUM						
110 kcal	23 g	3 g	1.5 g	10 mg	130 mg						

	INGREDIENTS	SERVINGS 10	SERVINGS 25	SERVINGS 50	SERVINGS 100	INGREDIENT PREP	PREPARATION STEP
1							WASH HANDS before beginning preparation & SANITIZE surfaces & equipment.
2	Water, Tap	3.0 Cup	1 3/4 Qt	3 1/2 Qt	1 Gal 5 Cup	Boiled	Heat water to boil. Stir in potato pearls, or prepare product as per package instructions.
	Potato, Pearls	9.5 Oz	1 lb 8 Oz	3 lb	6 lb		
3	Margarine, Solids	0.5 Oz	1.5 Oz	2.5 Oz	5 Oz		Add margarine and seasonings, then remove from heat and stir until desired consistency. Fluff with fork before serving.
3	Salt, Iodized	1/2 tsp	1 tsp	2 tsp	1 Tbsp 1 tsp		
4							CCP Maintain: Product held at >135F/57C Temperature should be taken every 2 hours during holding. *Maintaining at the proper temperature will present no food safety issue; long hot holding times can affect food quality.
5							CCP Cool: Product must reach 135F/57C to 70F/21C within 2 hrs and 70F/21C to 40F/4C within 4 hrs.
6							CCP Reheat: To internal temperature of 165F/74C held for at least 15 seconds.

Vegetable Mix Winter Duet Blend (Winter Blend Vegetables)

COOK METHOD	SERVING SIZE	ALLERGENS
Steam	1/2 Cup	❶Contains: AllergenSoy, Broccoli, Cauliflower, AllergenMilk

	NUTRIENTS PER SERVING					
CALORIES	CARBOHYDRATES	PROTEIN	TOTAL FAT	CALCIUM	SODIUM	
50 kcal	7 g	3 g	2 g	40 mg	55 mg	

	INGREDIENTS	SERVINGS 10	SERVINGS 25	SERVINGS 50	SERVINGS 100	PREPARATION STEP
1						WASH HANDS before beginning preparation & SANITIZE surfaces & equipment.
2	Vegetable Mix, Winter Frz	2 lb	5 lb	10 lb	20 lb	Steam or boil vegetables until tender; prepare according to package instructions.
3	Margarine, Solids	1 Tbsp 2 tsp	1/4 Cup	1/2 Cup	1 Cup	Add melted margarine and seasoning.
	Paprika	1/2 tsp	1 1/2 tsp	1 Tbsp	2 Tbsp	
4						CCP Maintain: Product held at >135F/57C Temperature should be taken every 2 hours during holding. *Maintaining at the proper temperature will present no food safety issue; long hot holding times can affect food quality.
5						CCP Cool: Product must reach 135F/57C to 70F/21C within 2 hrs and 70F/21C to 40F/4C within 4 hrs.
6						CCP Reheat: To internal temperature of 165F/74C held for at least 15 seconds.

Bread Wheat (Wheat Bread)

SERVING SIZE	ALLERGENS
2 slice	① Contains: AllergenWheat

	NUTRIENTS PER SERVING					
CALORIES	CARBOHYDRATES	PROTEIN	TOTAL FAT	CALCIUM	SODIUM	
140 kcal	24 g	6 g	2.5 g	75 mg	240 mg	

	INGREDIENTS	SERVINGS 10	SERVINGS 25	SERVINGS 50	SERVINGS 100	PREPARATION STEP
1						WASH HANDS before beginning preparation & SANITIZE surfaces & equipment.
2						Portion according to serving size.
3						

Margarine Spread Cup PC (Soft Margarine Cup)

SERVING SIZE	ALLERGENS
1 each	€ Contains: AllergenMilk

NUTRIENTS PER SERVING					
CALORIES	CARBOHYDRATES	PROTEIN	TOTAL FAT	CALCIUM	SODIUM
25 kcal	0 g	0 g	3 g	0 mg	35 mg

	INGREDIENTS	SERVINGS 10	SERVINGS 25	SERVINGS 50	SERVINGS 100	PREPARATION STEP
1						WASH HANDS before beginning preparation & SANITIZE surfaces & equipment.
2						Portion according to serving size.
3						

Fruit Salad w/Cherry Filling (Cherry Fruit Salad)

20 g

COOK TEMP	COOK METHOD	SERVING SIZE	ALLERGENS			
0.0 °F	Chill	1/2 Cup	9 Co	rry		
		NUTRIENTS PER SERVING	G			
CALORIES	CARBOHYDRATES	PROTEIN	TOTAL FAT	CALCIUM	SODIUM	

1 g

0 g

20 mg

10 mg

	INGREDIENTS	SERVINGS 10	SERVINGS 25	SERVINGS 50	SERVINGS 100	PREPARATION STEP
1	Fruit Salad, Peach Pear Grape	0.41 no. 10 can	1.02 no. 10 can	2.03 no. 10 can	4.06 no. 10 can	WASH HANDS before beginning preparation. SANITIZE surfaces & equipment. Drain Fruit. Fold Pie Filling into Fruit. Mix gently. Refrigerate overnight.
	Pie Filling, Cherry Cnd	4 Oz	10 Oz	1 lb 4 Oz	2 lb 8 Oz	Drain Fruit. Fold Fie Filling into Fruit. With gently. Reingerate overlight.
2						Portion 1/2 cup into serving dishes.
3						CCP Keep chilled at 40F.

80 kcal

Milk 1% 8 flz PC (1% Milk)

SERVING SIZE	ALLERGENS				
8 fl. oz	① Contains: AllergenMilk				

NUTRIENTS PER SERVING											
CALORIES	CARBOHYDRATES	PROTEIN	TOTAL FAT	CALCIUM	SODIUM						
100 kcal	13 g	9 g	2.5 g	350 mg	110 mg						

	INGREDIENTS	SERVINGS 10	SERVINGS 25	SERVINGS 50	SERVINGS 100	PREPARATION STEP
1						WASH HANDS before beginning preparation & SANITIZE surfaces & equipment.
2						Portion according to serving size.
3						CCP Maintain <40F/4C.
4						

Pork Wings Ckd (Pork Wings)

SERVING SIZE	ALLERGENS
1 each	None

NUTRIENTS PER SERVING											
CALORIES	CARBOHYDRATES	PROTEIN	TOTAL FAT	CALCIUM	SODIUM						
130 kcal	0 g	15 g	8 g	10 mg	50 mg						

	INGREDIENTS	SERVINGS 10	SERVINGS 25	SERVINGS 50	SERVINGS 100	PREPARATION STEP
1						WASH HANDS before beginning preparation. SANITIZE surfaces & equipment. To Bake: Thaw Pork Wings. Maintain <40F/4C. Bake at 350F/176C for 15 to 20 minutes, turning pieces halfway through heating time. Cook to internal temp of 160F/71C held for 15 sec.
2						To Fry: Heat fryer to 350F/176C. Fry Pork 2-3 minutes or until golden brown. Cook to internal temp of 160F/71C held for 15 sec.
3						CCP Maintain >140F/60C for only 4 hrs. CCP Cool: Product must reach 140F/60C to 70F/21C within 2 hrs and 70F/21C to 40F/4C within 4 hrs. CCP Reheat: To internal temp of 165F/74C held 15 sec within 1 hr - one time only.

Potato Au Gratin f/Fresh (Au Gratin Potatoes)

COOK TIME	COOK TEMP	COOK METHOD	SERVING SIZE	ALLERGENS
25 Min	400.0 °F	Bake	1/2 Cup	● Contains: AllergenMilk, AllergenSoy, AllergenWheat, Potatoes

NUTRIENTS PER SERVING											
CALORIES	CARBOHYDRATES	PROTEIN	TOTAL FAT	CALCIUM	SODIUM						
220 kcal	26 g	7 g	10 g	150 mg	170 mg						

	INGREDIENTS	SERVINGS 10	SERVINGS 25	SERVINGS 50	SERVINGS 100	INGREDIENT PREP	PREPARATION STEP
1							WASH HANDS before beginning preparation & SANITIZE surfaces & equipment.
2	Potato, Russet/Baking Fresh	2 lb 0 Oz	5 lb 1 Oz	10 lb 2 Oz	20 lb 4 Oz	Peeled & Sliced	Boil or steam potatoes until softened but not totally cooked.
3	Pan Coating, Spray	0.5 Oz	0.5 Oz	1 Oz	2 Oz		Place slices of potatoes in pans sprayed with non-stick coating. CCP - Cover and chill <40F until used.
	Margarine, Solids	3 Tbsp 1 tsp	1/2 Cup	1 Cup	2 Cup		Prepare Sauce: Melt margarine. Add flour and paprika. Stir until smooth, about 2-3 min.
4	Flour, All Purpose	3 Tbsp 1 tsp	1/2 Cup	1 Cup	2 Cup		
	Paprika	1 1/4 tsp	1 Tbsp	2 Tbsp	1/4 Cup		
5	Milk, 2% Bulk	1 1/4 Cup	3 Cup	1 1/2 Qt	3 Qt		Add milk gradually while stirring. Cook until thickened to form a white sauce.
6	Cheese, Cheddar Shredded	5.5 Oz	13 Oz	1 lb 10 Oz	3 lb 4 Oz		Add grated cheese to white sauce and stir until cheese is melted. Pour over potatoes. CCP - Maintain >135F/57C until ready to use.

Potato Au Gratin f/Fresh (Au Gratin Potatoes)

	INGREDIENTS	SERVINGS 10	SERVINGS 25	SERVINGS 50	SERVINGS 100	INGREDIENT PREP	PREPARATION STEP
	Margarine, Solids	1 1/4 tsp	1 Tbsp	2 Tbsp	1/4 Cup		Melt margarine. Combine crumbs and margarine and sprinkle over top of potatoes. Bake at 400F/204C for approximately 25 min. CCP - Cook to internal temp of 165F/74C held for 15 sec.
7	Bread Crumbs, Plain	3 Tbsp 1 tsp	1/2 Cup	1 Cup	2 Cup		
8							CCP Maintain: Product held at >135F/57C Temperature should be taken every 2 hours during holding. *Maintaining at the proper temperature will present no food safety issue; long hot holding times can affect food quality.
9							CCP Cool: Product must reach 135F/57C to 70F/21C within 2 hrs and 70F/21C to 40F/4C within 4 hrs.
10							CCP Reheat: To internal temperature of 165F/74C held for at least 15 seconds.

Peas Snow Ginger & Shallots f/Frz (Seasoned Snow Peas)

COOK METHOD	SERVING SIZE	ALLERGENS
Cook	1/2 Cup	● Contains: Onion, AllergenSoy, Peas, AllergenMilk

NUTRIENTS PER SERVING											
CALORIES	CARBOHYDRATES	PROTEIN	TOTAL FAT	CALCIUM	SODIUM						
70 kcal	11 g	4 g	2 g	75 mg	135 mg						

	INGREDIENTS	SERVINGS 10	SERVINGS 25	SERVINGS 50	SERVINGS 100	INGREDIENT PREP	PREPARATION STEP
1							WASH HANDS before beginning preparation & SANITIZE surfaces & equipment.
	Margarine, Solids	1 Tbsp 1 tsp	3 Tbsp	1/3 Cup	3/4 Cup		Sauté shallots in melted margarine until softened. Add ginger.
2	Ginger, Ground	1/8 tsp	1/4 tsp	1/2 tsp	1 tsp		
	Shallots, Peeled Fresh	1 Tbsp 1 tsp	3 Tbsp	1/3 Cup	3/4 Cup	Minced	
	Pepper, Black Ground	1/4 tsp	3/4 tsp	1 1/4 tsp	2 1/2 tsp		Steam peas until tender. Steam in small batches. Season with margarine mixture, salt and pepper.
3	Salt, lodized	1/2 tsp	1 1/4 tsp	2 1/2 tsp	1 Tbsp 2 tsp		
	Peas, Snow Frz	2 lb 7 Oz	6 lb 2 Oz	12 lb 4 Oz	24 lb 8 Oz	Trimmed	

Peas Snow Ginger & Shallots f/Frz (Seasoned Snow Peas)

	INGREDIENTS	SERVINGS 10	SERVINGS 25	SERVINGS 50	SERVINGS 100	INGREDIENT PREP	PREPARATION STEP
4							CCP Maintain: Product held at >135F/57C Temperature should be taken every 2 hours during holding. *Maintaining at the proper temperature will present no food safety issue; long hot holding times can affect food quality.
5							CCP Cool: Product must reach 135F/57C to 70F/21C within 2 hrs and 70F/21C to 40F/4C within 4 hrs.
6							CCP Reheat: To internal temperature of 165F/74C held for at least 15 seconds.

Margarine Spread Cup PC (Soft Margarine Cup)

SERVING SIZE	ALLERGENS
1 each	● Contains: AllergenMilk

	NUTRIENTS PER SERVING							
CALORIES	CARBOHYDRATES	PROTEIN	TOTAL FAT	CALCIUM	SODIUM			
25 kcal	0 g	0 g	3 g	0 mg	35 mg			

	INGREDIENTS	SERVINGS 10	SERVINGS 25	SERVINGS 50	SERVINGS 100	PREPARATION STEP
1						WASH HANDS before beginning preparation & SANITIZE surfaces & equipment.
2						Portion according to serving size.
3						

Banana Cinnamon (Cinnamon Bananas)

COOK METHOD	SERVING SIZE	ALLERGENS	
Mix & Chill	1/2 Cup	Contains: Cinnamon, AllergenSoy, Bananas, Citrus	

	NUTRIENTS PER SERVING							
CALORIES	CARBOHYDRATES	PROTEIN	TOTAL FAT	CALCIUM	SODIUM			
60 kcal	15 g	1 g	0 g	10 mg	5 mg			

	INGREDIENTS	SERVINGS 10	SERVINGS 25	SERVINGS 50	SERVINGS 100	INGREDIENT PREP	PREPARATION STEP
1							WASH HANDS before beginning preparation & SANITIZE surfaces & equipment.
2	Banana Whole Fresh	1 lb 10 Oz	4 lb 2 Oz	8 lb 4 Oz	16 lb 8 Oz	Peeled & Sliced	Fold bananas into juice to keep from discoloring. Drain juice before continue to next step.
2	Juice Orange f/BIB 8 flz	3.2 fl. oz	8 fl. oz	16 fl. oz	32 fl. oz	Prepared	
	Sugar, Brown Light	1 Tbsp 2 tsp	1/4 Cup	1/2 Cup	1 Cup		Combine brown sugar and cinnamon. Mix well to break up lumps. Sprinkle sugar mixtur over bananas and mix lightly. Top with dollop of whipped topping. Garnish with dusting cinnamon.
3	Cinnamon, Ground	1.0 tsp	2 tsp	1 Tbsp 2 tsp	3 Tbsp		CHITIAITION.
	Topping, Whip Non-Dairy Bag Frz	3 Tbsp 1 tsp	1/2 Cup	1 Cup	2 Cup		
4							CCP Maintain <40F/4C; discard unused product.
5							Note: Prepare as close to service as possible.

Banana Whole Fresh (Banana)

SERVING SIZE	ALLERGENS
1 each	● Contains: Bananas

	NUTRIENTS PER SERVING								
CALORIES	CARBOHYDRATES	PROTEIN	TOTAL FAT	CALCIUM	SODIUM				
100 kcal	26 g	2 g	0 g	10 mg	5 mg				

	INGREDIENTS	SERVINGS 10	SERVINGS 25	SERVINGS 50	SERVINGS 100	PREPARATION STEP
1						WASH HANDS before beginning preparation & SANITIZE surfaces & equipment.
2						Portion according to serving size.
3						

Juice Orange f/BIB 8 flz (Orange Juice)

COOK METHOD	SERVING SIZE	ALLERGENS
Mix & Chill	8 fl. oz	⊕ Contains: Citrus

		NUTRIENTS PER SERV	ING		
CALORIES	CARBOHYDRATES	PROTEIN	TOTAL FAT	CALCIUM	SODIUM
80 kcal	19 g	2 g	0 g	30 mg	10 mg


	INGREDIENTS	SERVINGS 10	SERVINGS 25	SERVINGS 50	SERVINGS 100	PREPARATION STEP
1						WASH HANDS before beginning preparation & SANITIZE surfaces & equipment.
2	Water, Tap	2 Qt	1 Gal 2 Cup	2 Gal 3 Cup	5 Gal	Prepare product as per package instructions.
_	Juice, Orange Conc BIB 4:1	2 1/8 Cup	1 1/4 Qt	2 1/2 Qt	1 Gal 2 Cup	
3				-	_	CCP Maintain <40F/4C

Milk 1% 8 flz PC (1% Milk)

SERVING SIZE	ALLERGENS
8 fl. oz	• Contains: AllergenMilk

		NUTRIENTS PER SERV	ING		
CALORIES	CARBOHYDRATES	PROTEIN	TOTAL FAT	CALCIUM	SODIUM
100 kcal	13 g	9 g	2.5 g	350 mg	110 mg

	INGREDIENTS	SERVINGS 10	SERVINGS 25	SERVINGS 50	SERVINGS 100	PREPARATION STEP
1						WASH HANDS before beginning preparation & SANITIZE surfaces & equipment.
2						Portion according to serving size.
3						CCP Maintain <40F/4C.
4						



NUTRIENT ANALYSIS

Nutrient analysis software has been used to ensure the menus and recipes provided meet the requirements of the Older Americans Act (OAA) Nutrition Program and adhere to the 2020-2025 Dietary Guidelines for Americans.

Nutrient analysis is provided for both the monthly and daily timeframes.





Nutrient Analysis North Dakota Department On Aging Month Menu Lunch January 2024

	Goal is 1/3 of DRI	
Macronutrients	Minimum Requirements	Menu Provides
Calories (kcal)	660 kcal	740 kcal
Protein (g)	30 (g)	40 (g)
Carbohydrate	NA	100 (g)
Fat	30-35% of calories, less is acceptable	28%
Fiber (g)	9 (g)	11 (g)
Vitamins and Minerals	Minimum Requirements +/- 10%	Menu Provides
Vitamins and Minerals Vitamin A	The state of the s	Menu Provides 602.36 mcg
	10%	
Vitamin A	10% 300 mcg	602.36 mcg
Vitamin A Vitamin B-6	10% 300 mcg .6 mg	602.36 mcg 1.09 mg
Vitamin A Vitamin B-6 Vitamin B12	10% 300 mcg .6 mg .8 mcg	602.36 mcg 1.09 mg 2.88 mcg
Vitamin A Vitamin B-6 Vitamin B12 Vitamin C	10% 300 mcg .6 mg .8 mcg 30 mcg	602.36 mcg 1.09 mg 2.88 mcg 44.93 mcg
Vitamin A Vitamin B-6 Vitamin B12 Vitamin C Vitamin D	10% 300 mcg .6 mg .8 mcg 30 mcg 3 mcg	602.36 mcg 1.09 mg 2.88 mcg 44.93 mcg 4.5 mcg

Goals are based on meeting 1/3 of the DRI for one meal per day on this menu.

The 2020-2025 Dietary Guidelines for Americans recommends limiting high sodium foods and beverages. Sodium below the specified goal is acceptable and desirable for heart health.

This menu does not exceed tolerable upper limits for any vitamins and minerals as defined by the Food and Nutrition Board, Institute of Medicine, National Academies.





Daily Nutrient Analysis: Monday, Week 1, Month Menu January 2024 Diet: Regular | Texture: Regular | Choice: No choice

Dakota |



	CAL (KCAL)	CHO (G)	FIBER (G)	SOL FIBR (G)	INSOL FIBR (G)	SUGAR (G)	ADDED SUGAR (G)	PRO (G)	FAT (G)	Ca (MG)	Fe (MG)	K (MG)	Na (MG)	P (MG)	VIT A (RE)	VIT C (MG)	VIT D (MCG)	VIT K (MCG)	FOL (MCG)	CHOL (MG)	FATRN (G)	SAT FAT (G)
DAILY TOTAL	985	127	11	0	0	46	0	45	39	735	8	1750	1515	711	1137	30	5	57	85	105	1	12
									Lunch													
8fl. oz Milk 1% 8 flz PC	100	13	0	0	0	13	0	9	2.5	350	0.1	400	110	233.64	142.65	0	3	0.25	12.3	15	0	1.5
1/2cup Sauerkraut f/Cnd	20	5	3	0	0	2	0	2	0	40	1.75	200	750	22.41	1.12	16.47	0	14.56	26.89	0	0	0
1/2cup Crisp Pear Hmd	190	35	3	0	0	24	0	2	6	30	0.75	175	55	40.48	55.34	2.29	0.8	6.7	4.15	0	0.39	1
1 Each Margarine Spread Cup PC	25	0	0	0	0	0	0	0	3	0	0	0	35	0.8	40.95	0.01	0	5.05	0.05	5	0.18	0.5
1/2cup Carrot Parsley *	50	8	3	0	0	4	0	1	2.5	40	0.75	200	75	30.47	786.42	2.73	0.4	21.37	10.92	0	0.13	0
3oz Pork Loin Roast Herbed	200	4	0	0	0	1	0	17	13	30	1	350	50	167.2	2.29	2.45	0.6	6.09	2.64	55	0.01	4
1/2cup Company Potatoes	180	17	1	0	0	2	0	8	10	225	1	350	310	165	108.43	6.04	0.6	1.26	12.34	30	0.18	5
1 Each Pretzel Soft Bake	220	45	1	0	0	0	0	6	2	20	3	75	130	50.56	0	0	0	1.73	15.36	0	0	0
Lunch TOTAL	985	127	11	0	0	46	0	45	39.0	735	8.35	1750	1515	710.56	1137.2	29.99	5.4	57.01	84.65	105	0.89	12.0

Daily Nutrient Analysis: Tuesday, Week 1, Month Menu January 2024 Diet: Regular | Texture: Regular | Choice: No choice

Dakota Be Legendary.

Health & Human Services



	CAL (KCAL)	CHO (G)	FIBER (G)	SOL FIBR (G)	INSOL FIBR (G)	SUGAR (G)	ADDED SUGAR (G)	PRO (G)	FAT (G)	Ca (MG)	Fe (MG)	K (MG)	Na (MG)	P (MG)	VIT A (RE)	VIT C (MG)	VIT D (MCG)	VIT K (MCG)	FOL (MCG)	CHOL (MG)	FATRN (G)	SAT FAT (G)
DAILY TOTAL	630	100	11	0	0	41	0	34	15	500	6	1340	1035	387	299	85	4	53	74	65	0	4
							l	unch														
8fl. oz Milk 1% 8 flz PC	100	13	0	0	0	13	0	9	2.5	350	0.1	400	110	233.64	142.65	0	3	0.25	12.3	15	0	1.5
1 Pepper Beef Stuffed Pepper RTC	170	15	3	0	0	4	0	15	5	50	3	0	670	0	25.17	50.85	0	0	0	45	0	2
1/2cup Green Beans w/Pimento f/Frz	45	7	3	0	0	2	0	2	2	40	1	175	20	28.2	50.89	11.55	0.4	37.5	21.47	0	0.13	0
1/2cup Peaches Sliced JcPk Cnd w/Cranberry Sauce	80	23	2	0	0	19	0	2	0	10	0.5	175	10	22.99	25.46	4.77	0	4.5	6.42	0	0	0
1/2cup Potato Sliced Parslied f/Fresh	140	30	2	0	0	2	0	3	1.5	10	0.75	550	70	68.96	14.02	17.66	0.2	4.57	12.61	0	0.1	0
1 Slice Bread Wheat	70	12	1	0	0	1	0	3	1	40	1	40	120	32.25	0	0.05	0	1.22	21.25	0	0.01	0
1 Each Margarine Spread Cup PC	25	0	0	0	0	0	0	0	3	0	0	0	35	0.8	40.95	0.01	0	5.05	0.05	5	0.18	0.5
Lunch TOTAL	630	100	11	0	0	41	0	34	15.0	500	6.35	1340	1035	386.84	299.14	84.89	3.6	53.09	74.1	65	0.42	4.0

Daily Nutrient Analysis: Wednesday, Week 1, Month Menu January 2024 Diet: Regular | Texture: Regular | Choice: No choice

Health & Human Services



	CAL (KCAL)	CHO (G)	FIBER (G)	SOL FIBR (G)	INSOL FIBR (G)	SUGAR (G)	ADDED SUGAR (G)	PRO (G)	FAT (G)	Ca (MG)	Fe (MG)	K (MG)	Na (MG)	P (MG)	VIT A (RE)	VIT C (MG)	VIT D (MCG)	VIT K (MCG)	FOL (MCG)	CHOL (MG)	FATRN (G)	SAT FAT (G)
DAILY TOTAL	705	98	10	0	0	36	0	36	25	520	5	1900	960	807	264	75	4	21	246	85	0	6
								L	unch													
1 Each Banana Whole Fresh	100	26	3	0	0	14	0	2	0	10	0.3	450	5	24.86	3.39	9.83	0	0.56	22.6	0	0	0
8fl. oz Milk 1% 8 flz PC	100	13	0	0	0	13	0	9	2.5	350	0.1	400	110	233.64	142.65	0	3	0.25	12.3	15	0	1.5
1/2cup Corn Calico f/Frz	90	19	2	0	0	3	0	3	2.5	0	0.5	250	20	74.66	39.9	16.2	0.4	3.12	35.62	0	0.13	0
2 Each Hushpuppies RTB Frz	170	23	2	0	0	2	0	4	7	75	1.5	150	470	232.47	0	0	0	1.93	81.08	0	0	1.5
3oz Catfish Baked Cornflake f/Fillet	150	6	0	0	0	1	0	16	7	10	2	350	160	209.09	26.53	1.14	0.6	3.95	29.31	60	0.05	1.5
1/2cup Coleslaw f/Shredded Mix	70	11	3	0	0	3	0	2	3	75	0.75	300	160	31.9	10.16	47.65	0	5.81	64.94	5	0.01	0.5
1 Each Margarine Spread Cup PC	25	0	0	0	0	0	0	0	3	0	0	0	35	0.8	40.95	0.01	0	5.05	0.05	5	0.18	0.5
Lunch TOTAL	705	98	10	0	0	36	0	36	25.0	520	5.15	1900	960	807.42	263.58	74.83	4.0	20.67	245.9	85	0.37	5.5

Daily Nutrient Analysis: Thursday, Week 1, Month Menu January 2024 Diet: Regular | Texture: Regular | Choice: No choice



	CAL (KCAL)	CHO (G)	FIBER (G)	SOL FIBR (G)	INSOL FIBR (G)	SUGAR (G)	ADDED SUGAR (G)	PRO (G)	FAT (G)	Ca (MG)	Fe (MG)	K (MG)	Na (MG)	P (MG)	VIT A (RE)	VIT C (MG)	VIT D (MCG)	VIT K (MCG)	FOL (MCG)	CHOL (MG)	FATRN (G)	SAT FAT (G)
															_						_	
DAILY TOTAL	700	92	9	0	0	42	0	30	28	515	5	1280	640	445	1245	19	4	44	69	70	1	8
								Lunch														
8fl. oz Milk 1% 8 flz PC	100	13	0	0	0	13	0	9	2.5	350	0.1	400	110	233.64	142.65	0	3	0.25	12.3	15	0	1.5
1 Each Hamburger on WW Bun *	270	20	2	0	0	1	0	16	15	75	2.5	175	140	95.09	5.21	2.4	0	1.16	4.3	45	0.7	4.5
1/2cup Potato Sweet Fries	60	14	1	0	0	0	0	1	0	20	0.4	225	140	24.95	465.5	5.16	0	0	12.47	0	0	0
1 Each Garnish Lettuce Tomato Onion	15	4	1	0	0	2	0	1	0	20	0.3	150	10	19.28	22.29	5.85	0	13.05	19.65	0	0	0
1 Serv Condiment Low Fat Mustard Mayo Ketchup	40	5	0	0	0	2	0	0	2.5	0	0.2	30	140	7.76	2.1	0.3	0	3.25	1.02	5	0	0
1/2cup Pear Halves Ginger Cinn Nutmeg Whip *	140	29	2	0	0	22	0	1	3	30	0.75	150	25	30.04	18.59	1.91	0.4	2.7	2.47	0	0.13	1
1/2cup Vegetable Mix California Blend f/Frz	50	7	3	0	0	2	0	2	2	20	0.75	150	40	33.68	547.33	3.45	0.4	18.58	16.35	0	0.13	0
1 Each Margarine Spread Cup PC	25	0	0	0	0	0	0	0	3	0	0	0	35	0.8	40.95	0.01	0	5.05	0.05	5	0.18	0.5
Lunch TOTAL	700	92	9	0	0	42	0	30	28.0	515	5.0	1280	640	445.24	1244.62	19.08	3.8	44.04	68.61	70	1.14	7.5

Daily Nutrient Analysis: Friday, Week 1, Month Menu January 2024 Diet: Regular | Texture: Regular | Choice: No choice

Dakota Be Legendary.



	CAL (KCAL)	CHO (G)	FIBER (G)	SOL FIBR (G)	INSOL FIBR (G)	SUGAR (G)	ADDED SUGAR (G)	PRO (G)	FAT (G)	Ca (MG)	Fe (MG)	K (MG)	Na (MG)	P (MG)	VIT A (RE)	VIT C (MG)	VIT D (MCG)	VIT K (MCG)	FOL (MCG)	CHOL (MG)	FATRN (G)	SAT FAT (G)
DAILY TOTAL	685	99	13	0	0	40	0	37	19	635	6	1495	1065	745	689	50	5	133	241	55	1	5
								L	unch													
1/2cup Applesauce Strawberry	50	14	2	0	0	10	0	0	0	0	0.4	75	5	4.39	0.88	20.64	0	0.44	2.64	0	0	0
8fl. oz Milk 1% 8 flz PC	100	13	0	0	0	13	0	9	2.5	350	0.1	400	110	233.64	142.65	0	3	0.25	12.3	15	0	1.5
1cup Seafood Pasta Primavera Hmd	280	35	2	0	0	6	0	16	9	175	2	400	510	307.08	180.54	4.78	2	31.64	67.32	35	0.49	2.5
1 Each Breadstick Whole Grain 6in	100	16	3	0	0	2	0	5	1.5	40	1	100	140	82.08	0	0.04	0	0.5	27	0	0	0
1 Each Dressing Italian LoCal PC	15	2	0	0	0	1	0	0	1	0	0	20	135	1.77	0.15	0	0	1.85	0.44	0	0	0
1/2cup Peas Green w/Paprika f/Frz	90	13	4	0	0	5	0	5	2	30	1.5	150	115	74.79	114.15	16.33	0.4	27.45	48.15	0	0.13	0
1cup House Salad *	25	6	2	0	0	3	0	2	0	40	1	350	15	40.21	209.59	8.37	0	65.87	82.79	0	0	0
1 Each Margarine Spread Cup PC	25	0	0	0	0	0	0	0	3	0	0	0	35	0.8	40.95	0.01	0	5.05	0.05	5	0.18	0.5
Lunch TOTAL	685	99	13	0	0	40	0	37	19.0	635	6.0	1495	1065	744.76	688.91	50.17	5.4	133.05	240.69	55	0.8	4.5

Daily Nutrient Analysis: Monday, Week 2, Month Menu January 2024 Diet: Regular | Texture: Regular | Choice: No choice

Dakota Be Legendary.

Health & Human Services



	CAL (KCAL)	CHO (G)	FIBER (G)	SOL FIBR (G)	INSOL FIBR (G)	SUGAR (G)	ADDED SUGAR (G)	PRO (G)	FAT (G)	Ca (MG)	Fe (MG)	K (MG)	Na (MG)	P (MG)	VIT A (RE)	VIT C (MG)	VIT D (MCG)	VIT K (MCG)	FOL (MCG)	CHOL (MG)	FATRN (G)	SAT FAT (G)
DAILY TOTAL	725	97	11	0	0	56	0	38	25	510	5	1365	780	524	890	94	5	206	166	80	1	6
	<u> </u>			·			I	Luncl	h	•		•									· · · · · · · · · · · · · · · · · · ·	
8fl. oz Milk 1% 8 flz PC	100	13	0	0	0	13	0	9	2.5	350	0.1	400	110	233.64	142.65	0	3	0.25	12.3	15	0	1.5
2fl. oz Gravy Poultry Hmd	50	3	0	0	0	0	0	1	4.5	0	0.1	10	160	3.78	46.16	0.02	0.6	5.52	0.92	0	0.33	1
1/2cup Strawberries f/Frz & Pineapple f/JcPk	60	15	2	0	0	11	0	0	0	10	0.4	100	5	3.73	1.24	37.79	0	0.19	3.11	0	0	0
1 Slice Bread Wheat	70	12	1	0	0	1	0	3	1	40	1	40	120	32.25	0	0.05	0	1.22	21.25	0	0.01	0
1/2cup Brussels Sprouts f/Frz	50	8	4	0	0	2	0	4	2	30	0.5	300	30	51.2	62.44	41.46	0.4	178.13	91.69	0	0.13	0
3oz Turkey Roast f/Bnls	110	0	0	0	0	0	0	17	4.5	10	0.75	175	105	141.44	13.14	0	0.4	0	5.41	60	0.05	1
1/2cup Potato Sweet Glazed f/Cnd	170	36	3	0	0	28	0	2	3	30	1.25	300	65	37.54	544.83	14.41	0.4	5.98	9.71	0	0.2	0.5
1/4cup Dressing Stuffing Bread Sage	90	10	1	0	0	1	0	2	4.5	40	1	40	150	19.26	38.2	0.26	0.6	9.6	21.76	0	0.27	1
1 Each Margarine Spread Cup PC	25	0	0	0	0	0	0	0	3	0	0	0	35	0.8	40.95	0.01	0	5.05	0.05	5	0.18	0.5
Lunch TOTAL	725	97	11	0	0	56	0	38	25.0	510	5.1	1365	780	523.64	889.61	94.0	5.4	205.94	166.2	80	1.17	5.5

Daily Nutrient Analysis: Tuesday, Week 2, Month Menu January 2024 Diet: Regular | Texture: Regular | Choice: No choice

Dakota



	CAL (KCAL)	CHO (G)	FIBER (G)	SOL FIBR (G)	INSOL FIBR (G)	SUGAR (G)	ADDED SUGAR (G)	PRO (G)	FAT (G)	Ca (MG)	Fe (MG)	K (MG)	Na (MG)	P (MG)	VIT A (RE)	VIT C (MG)	VIT D (MCG)	VIT K (MCG)	FOL (MCG)	CHOL (MG)	FATRN (G)	SAT FAT (G)
DAILY TOTAL	745	72	8	0	0	35	0	44	38	735	4	1500	1095	720	409	40	3	42	86	125	1	15
Lunch																						
8fl. oz Milk 1% 8 flz PC	100	13	0	0	0	13	0	9	2.5	350	0.1	400	110	233.64	142.65	0	3	0.25	12.3	15	0	1.5
1 Each Taco Salad *	280	8	3	0	0	4	0	18	21	250	2.5	500	570	253.93	163.77	6.68	0.4	27.16	43.76	70	0.87	10
6fl. oz Soup Chicken Tortilla Hmd	150	15	2	0	0	4	0	13	5	75	0.75	350	280	158.55	33.63	6.84	0	3.21	20.56	35	0.06	2
1/2cup Orange & Pineapple f/Cnd	60	16	1	0	0	14	0	1	0	20	0.4	175	5	9.72	27.57	26.66	0	0.18	6.05	0	0	0
1oz Chips Tortilla Yellow Bulk	130	20	2	0	0	0	0	3	6	40	0.5	75	95	63.79	0	0	0	5.93	3.4	0	0.23	1
1 Each Margarine Spread Cup PC	25	0	0	0	0	0	0	0	3	0	0	0	35	0.8	40.95	0.01	0	5.05	0.05	5	0.18	0.5
Lunch TOTAL	745	72	8	0	0	35	0	44	37.5	735	4.25	1500	1095	720.43	408.57	40.19	3.4	41.78	86.12	125	1.34	15.0

Daily Nutrient Analysis: Wednesday, Week 2, Month Menu January 2024 Diet: Regular | Texture: Regular | Choice: No choice

Health & Human Services



	CAL (KCAL)	CHO (G)	FIBER (G)	SOL FIBR (G)	INSOL FIBR (G)	SUGAR (G)	ADDED SUGAR (G)	PRO (G)	FAT (G)	Ca (MG)	Fe (MG)	K (MG)	Na (MG)	P (MG)	VIT A (RE)	VIT C (MG)	VIT D (MCG)	VIT K (MCG)	FOL (MCG)	CHOL (MG)	FATRN (G)	SAT FAT (G)
DAILY TOTAL	695	99	12	0	0	52	0	43	19	660	5	1525	985	607	750	49	4	574	191	90	0	4
Lunch																						
8fl. oz Milk 1% 8 flz PC	100	13	0	0	0	13	0	9	2.5	350	0.1	400	110	233.64	142.65	0	3	0.25	12.3	15	0	1.5
2 Slice Bread Wheat	140	24	2	0	0	3	0	6	2.5	75	2	75	240	64.5	0	0.1	0	2.45	42.5	0	0.02	0
1/2cup Potato Sweet Hash Bacon Apple Brussels	110	18	4	0	0	6	0	3	4	40	0.75	350	135	56.63	347.52	25.58	0	106.07	53.66	5	0	1
1/2cup Kale Seasoned f/Fresh	60	6	4	0	0	1	0	4	3	175	1	175	250	45.84	177.51	19.38	0.4	457.12	70.78	0	0.13	0.5
1/2cup Peaches Spiced Slices Hot Cold f/Cnd	130	31	2	0	0	24	0	1	1	10	0.4	175	15	21.38	32.12	4.33	0.2	3.19	3.7	0	0.07	0
3oz BBQ Chicken Breast Bnls	130	7	0	0	0	5	0	20	2.5	10	0.5	350	200	183.99	9.36	0.09	0	0.28	7.96	65	0.01	0
1 Each Margarine Spread Cup PC	25	0	0	0	0	0	0	0	3	0	0	0	35	0.8	40.95	0.01	0	5.05	0.05	5	0.18	0.5
Lunch TOTAL	695	99	12	0	0	52	0	43	18.5	660	4.75	1525	985	606.78	750.11	49.49	3.6	574.41	190.95	90	0.41	3.5

Daily Nutrient Analysis: Thursday, Week 2, Month Menu January 2024 Diet: Regular | Texture: Regular | Choice: No choice

Dakota Be Legendary.

Health & Human Services



	CAL (KCAL)	CHO (G)	FIBER (G)	SOL FIBR (G)	INSOL FIBR (G)	SUGAR (G)	ADDED SUGAR (G)	PRO (G)	FAT (G)	Ca (MG)	Fe (MG)	K (MG)	Na (MG)	P (MG)	VIT A (RE)	VIT C (MG)	VIT D (MCG)	VIT K (MCG)	FOL (MCG)	CHOL (MG)	FATRN (G)	SAT FAT (G)
DAILY TOTAL	685	103	10	0	0	46	0	44	16	550	6	1525	855	724	543	53	4	123	97	80	1	4
Lunch																						
8fl. oz Milk 1% 8 flz PC	100	13	0	0	0	13	0	9	2.5	350	0.1	400	110	233.64	142.65	0	3	0.25	12.3	15	0	1.5
1cup Beef Stir Fry f/Cubes & Frz Veg	180	10	2	0	0	3	0	22	6	50	2.5	500	320	230.88	177.74	16.37	0.2	28.67	20.88	60	0.22	2
1 Each Roll Wheat f/RTB Dough	110	22	3	0	0	4	0	4	2	50	1.25	125	230	95.2	0	0	0	0.85	12.75	0	0	0
1 2x3 Gelatin Orange Pineapple	100	25	1	0	0	23	0	3	0	30	0.5	175	95	40.53	139.09	20.61	0	42.96	18.97	0	0	0
1/2cup Vegetable Mix Oriental f/Indv Frz	50	8	3	0	0	3	0	3	2	50	0.75	225	25	46.55	42.66	15.59	0.4	44.85	26.35	0	0.13	0
1 #8 sc. Rice Brown Pilaf	120	25	1	0	0	0	0	3	0.5	20	0.5	100	40	76.04	0	0.08	0	0.03	5.71	0	0	0
1 Each Margarine Spread Cup PC	25	0	0	0	0	0	0	0	3	0	0	0	35	0.8	40.95	0.01	0	5.05	0.05	5	0.18	0.5
Lunch TOTAL	685	103	10	0	0	46	0	44	16.0	550	5.6	1525	855	723.64	543.09	52.66	3.6	122.66	97.01	80	0.53	4.0

Daily Nutrient Analysis: Friday, Week 2, Month Menu January 2024 Diet: Regular | Texture: Regular | Choice: No choice

Dakota Be Legendary.



	CAL (KCAL)	CHO (G)	FIBER (G)	SOL FIBR (G)	INSOL FIBR (G)	SUGAR (G)	ADDED SUGAR (G)	PRO (G)	FAT (G)	Ca (MG)	Fe (MG)	K (MG)	Na (MG)	P (MG)	VIT A (RE)	VIT C (MG)	VIT D (MCG)	VIT K (MCG)	FOL (MCG)	CHOL (MG)	FATRN (G)	SAT FAT (G)
DAILY TOTAL	730	101	13	0	0	35	0	39	24	535	7	1875	850	646	264	71	4	34	289	65	0	6
Lunch																						
8fl. oz Milk 1% 8 flz PC	100	13	0	0	0	13	0	9	2.5	350	0.1	400	110	233.64	142.65	0	3	0.25	12.3	15	0	1.5
2 Each Pork Carnitas Flour Tortilla f/Loin	320	33	2	0	0	0	0	19	13	50	3	350	360	204.21	12.89	2.78	0.4	1.03	74.38	45	0	4
1/2cup Beans Ranchero	150	25	6	0	0	3	0	8	2.5	75	3	600	310	143.61	29.5	10.93	0.4	7.79	165.2	0	0.13	0
1/2cup Peppers & Onions f/Fresh	50	8	2	0	0	4	0	2	2.5	20	0.3	175	5	26.67	9.8	47.79	0	5.8	15.79	0	0.01	0
1/4cup Garnish Lettuce Shredded	5	2	0	0	0	1	0	0	0	10	0.2	75	5	8.16	10.21	1.14	0	9.84	11.84	0	0	0
1 #12 sc. Pico de Gallo f/Fresh	10	3	1	0	0	1	0	1	0	10	0.2	125	15	13.39	18.03	6.4	0	3.6	8.04	0	0	0
1/2cup Pear Halves Cinnamon JcPk Cnd	70	17	2	0	0	13	0	0	0	20	0.4	150	10	15.67	0.05	2.08	0	0.48	1.31	0	0	0
1 Each Margarine Spread Cup PC	25	0	0	0	0	0	0	0	3	0	0	0	35	0.8	40.95	0.01	0	5.05	0.05	5	0.18	0.5
Lunch TOTAL	730	101	13	0	0	35	0	39	23.5	535	7.2	1875	850	646.15	264.08	71.13	3.8	33.84	288.91	65	0.32	6.0

Daily Nutrient Analysis: Monday, Week 3, Month Menu January 2024 Diet: Regular | Texture: Regular | Choice: No choice

Dakota



	CAL (KCAL)	CHO (G)	FIBER (G)	SOL FIBR (G)	INSOL FIBR (G)	SUGAR (G)	ADDED SUGAR (G)	PRO (G)	FAT (G)	Ca (MG)	Fe (MG)	K (MG)	Na (MG)	P (MG)	VIT A (RE)	VIT C (MG)	VIT D (MCG)	VIT K (MCG)	FOL (MCG)	CHOL (MG)	FATRN (G)	SAT FAT (G)
DAILY TOTAL	695	82	11	0	0	39	0	49	22	775	6	1825	1015	761	370	25	4	29	140	95	1	8
								Lun	ch													
1/2cup Peaches Halves f/Cnd	60	16	2	0	0	13	0	1	0	10	0.4	175	10	22.17	24.78	4.69	0	2.22	3.91	0	0	0
1 3x4 Lasagna Chicken	320	28	3	0	0	7	0	30	10	300	3	650	610	335.18	91.86	9.18	0.2	7.22	74.16	70	0.04	4.5
8fl. oz Milk 1% 8 flz PC	100	13	0	0	0	13	0	9	2.5	350	0.1	400	110	233.64	142.65	0	3	0.25	12.3	15	0	1.5
1cup Zucchini Parmesan	90	9	3	0	0	4	0	4	5	75	1.25	500	110	87.48	69.42	11.54	0.6	13.52	22.2	5	0.3	1.5
1 Each Breadstick Garlic Whole Grain 6in	100	16	3	0	0	2	0	5	1.5	40	1	100	140	82.08	0	0.04	0	0.5	27	0	0	0
1 Each Margarine Spread Cup PC	25	0	0	0	0	0	0	0	3	0	0	0	35	0.8	40.95	0.01	0	5.05	0.05	5	0.18	0.5
Lunch TOTAL	695	82	11	0	0	39	0	49	22.0	775	5.75	1825	1015	761.35	369.66	25.46	3.8	28.76	139.62	95	0.52	8.0

Daily Nutrient Analysis: Tuesday, Week 3, Month Menu January 2024 Diet: Regular | Texture: Regular | Choice: No choice

Dakota



	CAL (KCAL)	CHO (G)	FIBER	SOL FIBR (G)	INSOL FIBR (G)	SUGAR (G)	ADDED SUGAR (G)	PRO (G)	FAT (G)	Ca (MG)	Fe (MG)	K (MG)	Na (MG)	P (MG)	VIT A (RE)	VIT C (MG)	VIT D (MCG)	VIT K (MCG)	FOL (MCG)	CHOL (MG)	FATRN (G)	SAT FAT (G)
DAILY TOTAL	605	83	8	0	0	35	0	37	17	610	6	1090	690	570	1083	8	6	35	138	90	1	5
								Lu	ınch													
8fl. oz Milk 1% 8 flz PC	100	13	0	0	0	13	0	9	2.5	350	0.1	400	110	233.64	142.65	0	3	0.25	12.3	15	0	1.5
1/2cup Applesauce Cinnamon JcPk Cnd	50	15	2	0	0	11	0	0	0	20	0.4	100	5	6.63	1.34	1.25	0	0.87	3.71	0	0	0
1cup Tuna Noodle Casserole	290	32	2	0	0	5	0	23	7	150	3	350	330	265.89	111.77	3.7	2.5	9.31	82.63	60	0.31	2.5
1/2cup Carrot Savory f/Frz	50	8	3	0	0	4	0	1	2.5	40	0.75	200	75	29.31	786.24	2.73	0.4	16.34	10.53	5	0.13	0
1 Each Roll Potato	90	15	1	0	0	2	0	4	2	50	1.25	40	135	34.16	0.28	0.06	0	2.97	28.28	5	0	0
1 Each Margarine Spread Cup PC	25	0	0	0	0	0	0	0	3	0	0	0	35	0.8	40.95	0.01	0	5.05	0.05	5	0.18	0.5
Lunch TOTAL	605	83	8	0	0	35	0	37	17.0	610	5.5	1090	690	570.43	1083.23	7.75	5.9	34.79	137.5	90	0.62	4.5

Daily Nutrient Analysis: Wednesday, Week 3, Month Menu January 2024 Diet: Regular | Texture: Regular | Choice: No choice



	CAL	сно	FIBER	SOL FIBR	INSOL FIBR	SUGAR	ADDED SUGAR	PRO	FAT	Ca	Fe	К	Na	Р	VIT A	VIT C	VIT D	VIT K	FOL	CHOL	FATRN	SAT FAT
	(KCAL)	(G)	(G)	(G)	(G)	(G)	(G)	(G)	(G)	Ca (MG)	(MG)	(MG)	Na (MG)	(MG)	(RE)	(MG)	(MCG)	(MCG)	(MCG)	(MG)	(G)	(G)
DAILY TOTAL	805	105	11	0	0	34	0	40	30	535	7	1475	1160	620	477	35	4	41	115	130	1	9
								Luncl	h													
8fl. oz Milk 1% 8 flz PC	100	13	0	0	0	13	0	9	2.5	350	0.1	400	110	233.64	142.65	0	3	0.25	12.3	15	0	1.5
1/2cup Fruit Heavenly Hash	60	14	1	0	0	11	0	1	1	10	0.3	125	10	11.91	23.18	15.33	0	1.2	4.74	0	0	0.5
2 Slice Bread Wheat	140	24	2	0	0	3	0	6	2.5	75	2	75	240	64.5	0	0.1	0	2.45	42.5	0	0.02	0
3 Each Meatballs Porcupine w/Sauce	290	18	2	0	0	3	0	18	17	50	3	500	590	195.1	45.58	6.8	0.6	3.81	26.85	110	0.91	6
1/2cup Potato Mashed Herbed f/Inst	110	24	2	0	0	1	0	3	1.5	20	0.5	200	125	67.76	12.2	10.18	0.2	4.73	11.55	0	0.08	0
1/2cup Vegetable Mix Prince Edward Blend	80	12	4	0	0	3	0	3	2	30	0.75	175	50	46.38	212.58	2.91	0.4	23.38	17.26	0	0.13	0
1 Each Margarine Spread Cup PC	25	0	0	0	0	0	0	0	3	0	0	0	35	0.8	40.95	0.01	0	5.05	0.05	5	0.18	0.5
Lunch TOTAL	805	105	11	0	0	34	0	40	29.5	535	6.65	1475	1160	620.09	477.14	35.33	4.2	40.87	115.25	130	1.32	8.5

Daily Nutrient Analysis: Thursday, Week 3, Month Menu January 2024 Diet: Regular | Texture: Regular | Choice: No choice



	CAL (KCAL)	CHO (G)	FIBER (G)	SOL FIBR (G)	INSOL FIBR (G)	SUGAR (G)	ADDED SUGAR (G)	PRO (G)	FAT (G)	Ca (MG)	Fe (MG)	K (MG)	Na (MG)	P (MG)	VIT A (RE)	VIT C (MG)	VIT D (MCG)	VIT K (MCG)	FOL (MCG)	CHOL (MG)	FATRN (G)	SAT FAT (G)
DAILY TOTAL	865	111	14	0	0	49	0	43	28	625	8	1725	1180	667	1482	37	4	63	145	125	1	10
									Lunch													
3oz Chicken Moutarde	310	10	2	0	0	4	0	19	18	100	3	400	590	214.39	109.75	5.06	0.4	24.41	18.88	105	0.38	8
8fl. oz Milk 1% 8 flz PC	100	13	0	0	0	13	0	9	2.5	350	0.1	400	110	233.64	142.65	0	3	0.25	12.3	15	0	1.5
2 Slice Bread Wheat	140	24	2	0	0	3	0	6	2.5	75	2	75	240	64.5	0	0.1	0	2.45	42.5	0	0.02	0
1 Whole Potato Sweet Bkd f/Fresh	130	31	5	0	0	6	0	3	0	50	1	550	85	71.06	1071.95	3.63	0	2.72	16.63	0	0	0
1/2cup Pineapple Tidbits f/Cnd	70	20	1	0	0	18	0	1	0	20	0.4	150	5	7.35	2.45	11.63	0	0.37	6.12	0	0	0
1/2cup Peas Green w/Paprika f/Frz	90	13	4	0	0	5	0	5	2	30	1.5	150	115	74.79	114.15	16.33	0.4	27.45	48.15	0	0.13	0
1 Each Margarine Spread Cup PC	25	0	0	0	0	0	0	0	3	0	0	0	35	0.8	40.95	0.01	0	5.05	0.05	5	0.18	0.5
Lunch TOTAL	865	111	14	0	0	49	0	43	28.0	625	8.0	1725	1180	666.53	1481.9	36.76	3.8	62.7	144.63	125	0.71	10.0

Daily Nutrient Analysis: Friday, Week 3, Month Menu January 2024 Diet: Regular | Texture: Regular | Choice: No choice

Dakota Be Legendary.



	CAL (KCAL)	CHO (G)	FIBER (G)	SOL FIBR (G)	INSOL FIBR (G)	SUGAR (G)	ADDED SUGAR (G)	PRO (G)	FAT (G)	Ca (MG)	Fe (MG)	K (MG)	Na (MG)	P (MG)	VIT A (RE)	VIT C (MG)	VIT D (MCG)	VIT K (MCG)	FOL (MCG)	CHOL (MG)	FATRN (G)	SAT FAT (G)
DAILY TOTAL	675	86	12	0	0	38	0	35	24	580	8	1435	1185	594	250	20	3	81	182	80	1	9
								L	unch													
8fl. oz Milk 1% 8 flz PC	100	13	0	0	0	13	0	9	2.5	350	0.1	400	110	233.64	142.65	0	3	0.25	12.3	15	0	1.5
1cup Spaghetti & Meat Sauce Hmd	330	29	2	0	0	6	0	18	16	75	4	550	380	198.18	16.4	8.2	0	5.5	78.38	55	0.9	6
1 Each Breadstick Whole Grain 6in	100	16	3	0	0	2	0	5	1.5	40	1	100	140	82.08	0	0.04	0	0.5	27	0	0	0
1 Each Cheese Parmesan Grated PC	15	0	0	0	0	0	0	1	1	30	0	10	65	21.94	9.17	0	0	0.06	0.21	5	0.03	0.5
1 Each Apple Whole Fresh	70	20	3	0	0	14	0	0	0	10	0.2	150	5	15.18	4.14	6.35	0	3.04	4.14	0	0	0
1cup Green Beans Cut f/Cnd	35	8	4	0	0	3	0	2	0	75	2.5	225	450	42.34	36.74	5.08	0	67.04	60.04	0	0	0
1 Each Margarine Spread Cup PC	25	0	0	0	0	0	0	0	3	0	0	0	35	0.8	40.95	0.01	0	5.05	0.05	5	0.18	0.5
Lunch TOTAL	675	86	12	0	0	38	0	35	24.0	580	7.8	1435	1185	594.16	250.05	19.68	3	81.44	182.12	80	1.11	8.5

Daily Nutrient Analysis: Monday, Week 4, Month Menu January 2024 Diet: Regular | Texture: Regular | Choice: No choice

Dakota Be Legendary.



	CAL (KCAL)	CHO (G)	FIBER (G)	SOL FIBR (G)	INSOL FIBR (G)	SUGAR (G)	ADDED SUGAR (G)	PRO (G)	FAT (G)	Ca (MG)	Fe (MG)	K (MG)	Na (MG)	P (MG)	VIT A (RE)	VIT C (MG)	VIT D (MCG)	VIT K (MCG)	FOL (MCG)	CHOL (MG)	FATRN (G)	SAT FAT (G)
DAILY TOTAL	705	102	9	0	0	33	0	42	19	545	4	1265	735	613	1050	16	5	38	80	110	1	4
								Lu	inch													
1/2cup Carrot Parsley *	50	8	3	0	0	4	0	1	2.5	40	0.75	200	75	30.47	786.42	2.73	0.4	21.37	10.92	0	0.13	0
1/2cup Potato Mashed f/Inst Granules	110	24	2	0	0	1	0	3	1.5	20	0.3	200	125	66.75	11.88	10.07	0.2	3.75	10.9	0	0.08	0
8fl. oz Milk 1% 8 flz PC	100	13	0	0	0	13	0	9	2.5	350	0.1	400	110	233.64	142.65	0	3	0.25	12.3	15	0	1.5
1cup Turkey & Dumplings f/Pulled	290	28	1	0	0	2	0	26	8	75	1.25	300	260	233.68	67.72	0.81	1.5	6.37	23.07	90	0.34	2
1/2cup Pear Slices JcPk Cnd	60	17	2	0	0	12	0	0	0	20	0.4	125	10	15.24	0	2.03	0	0.38	1.27	0	0	0
1 Slice Bread Wheat	70	12	1	0	0	1	0	3	1	40	1	40	120	32.25	0	0.05	0	1.22	21.25	0	0.01	0
1 Each Margarine Spread Cup PC	25	0	0	0	0	0	0	0	3	0	0	0	35	0.8	40.95	0.01	0	5.05	0.05	5	0.18	0.5
Lunch TOTAL	705	102	9	0	0	33	0	42	18.5	545	3.8	1265	735	612.83	1049.62	15.7	5.1	38.39	79.76	110	0.74	4.0

Daily Nutrient Analysis: Tuesday, Week 4, Month Menu January 2024 Diet: Regular | Texture: Regular | Choice: No choice

Dakota Be Legendary.



	CAL (KCAL)	CHO (G)	FIBER (G)	SOL FIBR (G)	INSOL FIBR (G)	SUGAR (G)	ADDED SUGAR (G)	PRO (G)	FAT (G)	Ca (MG)	Fe (MG)	K (MG)	Na (MG)	P (MG)	VIT A (RE)	VIT C (MG)	VIT D (MCG)	VIT K (MCG)	FOL (MCG)	CHOL (MG)	FATRN (G)	SAT FAT (G)
DAILY TOTAL	715	105	8	0	0	28	0	45	18	550	7	1775	1020	646	266	52	4	93	218	75	1	4
								Lunch														
1/2cup Asparagus Seasoned f/Frz	30	2	1	0	0	0	0	3	2	20	0.75	175	20	44.58	54.73	22.22	0.4	74.64	122.53	0	0.13	0
8fl. oz Milk 1% 8 flz PC	100	13	0	0	0	13	0	9	2.5	350	0.1	400	110	233.64	142.65	0	3	0.25	12.3	15	0	1.5
3oz Steak Swiss	250	27	2	0	0	4	0	24	6	75	3.5	550	590	238.81	10.54	8.4	0	4.94	19.45	55	0.14	1.5
2 Slice Bread Wheat	140	24	2	0	0	3	0	6	2.5	75	2	75	240	64.5	0	0.1	0	2.45	42.5	0	0.02	0
1/2cup Fruit Fresh Winter Salad f/Fresh & Cnd	40	11	1	0	0	7	0	0	0	10	0.2	125	5	8.72	3.2	11.39	0	0.59	8.65	0	0	0
1 Each Margarine Spread Cup PC	25	0	0	0	0	0	0	0	3	0	0	0	35	0.8	40.95	0.01	0	5.05	0.05	5	0.18	0.5
1/2cup Potato Red w/Skin Sliced f/Fresh	130	28	2	0	0	1	0	3	1.5	20	0.5	450	20	54.52	14.41	10.07	0.2	4.61	12.26	0	0.1	0
Lunch TOTAL	715	105	8	0	0	28	0	45	17.5	550	7.05	1775	1020	645.57	266.48	52.19	3.6	92.53	217.74	75	0.57	3.5

Daily Nutrient Analysis: Wednesday, Week 4, Month Menu January 2024 Diet: Regular | Texture: Regular | Choice: No choice



	CAL (KCAL)	CHO (G)	FIBER (G)	SOL FIBR (G)	INSOL FIBR (G)	SUGAR (G)	ADDED SUGAR (G)	PRO (G)	FAT (G)	Ca (MG)	Fe (MG)	K (MG)	Na (MG)	P (MG)	VIT A (RE)	VIT C (MG)	VIT D (MCG)	VIT K (MCG)	FOL (MCG)	CHOL (MG)	FATRN (G)	SAT FAT (G)
DAILY TOTAL	755	116	11	0	0	51	0	45	16	575	5	1570	900	760	643	25	4	100	251	85	1	3
					· · · · · · · · · · · · · · · · · · ·			Lur	ich													
1/2cup Rice Long Grain & Wild	120	26	1	0	0	0	0	3	1	30	1.25	75	55	48.61	4.61	0	0	0.55	81.61	0	0.03	0
1/2cup Vegetable Mix Oriental Blend	80	12	4	0	0	3	0	3	2	30	0.75	175	50	46.44	212.58	2.91	0.4	23.38	17.26	0	0.13	0
1cup House Salad *	25	6	2	0	0	3	0	2	0	40	1	350	15	40.21	209.59	8.37	0	65.87	82.79	0	0	0
8fl. oz Milk 1% 8 flz PC	100	13	0	0	0	13	0	9	2.5	350	0.1	400	110	233.64	142.65	0	3	0.25	12.3	15	0	1.5
3oz Chicken Orange Breast	130	3	0	0	0	1	0	20	4.5	10	0.4	350	60	184.31	31.72	9.17	0.4	2.71	12.04	65	0.17	1
1 Each Dressing Italian LoCal PC	15	2	0	0	0	1	0	0	1	0	0	20	135	1.77	0.15	0	0	1.85	0.44	0	0	0
1 Each Breadstick Whole Grain 6in	100	16	3	0	0	2	0	5	1.5	40	1	100	140	82.08	0	0.04	0	0.5	27	0	0	0
1 Each Cake Angel Food Pineapple f/Mix	160	38	1	0	0	28	0	3	0	75	0.3	100	300	122.18	0.92	4.36	0	0.17	17.18	0	0	0
1 Each Margarine Spread Cup PC	25	0	0	0	0	0	0	0	3	0	0	0	35	0.8	40.95	0.01	0	5.05	0.05	5	0.18	0.5
Lunch TOTAL	755	116	11	0	0	51	0	45	15.5	575	4.8	1570	900	760.04	643.17	24.86	3.8	100.33	250.67	85	0.51	3.0

Daily Nutrient Analysis: Thursday, Week 4, Month Menu January 2024 Diet: Regular | Texture: Regular | Choice: No choice

Dakota Be Legendary.



	CAL (KCAL)	CHO (G)	FIBER (G)	SOL FIBR (G)	INSOL FIBR (G)	SUGAR (G)	ADDED SUGAR (G)	PRO (G)	FAT (G)	Ca (MG)	Fe (MG)	K (MG)	Na (MG)	P (MG)	VIT A (RE)	VIT C (MG)	VIT D (MCG)	VIT K (MCG)	FOL (MCG)	CHOL (MG)	FATRN (G)	SAT FAT (G)
DAILY TOTAL	725	104	9	0	0	33	0	35	25	500	4	1725	540	594	259	51	4	22	61	80	1	7
								Lunch	1													
8fl. oz Milk 1% 8 flz PC	100	13	0	0	0	13	0	9	2.5	350	0.1	400	110	233.64	142.65	0	3	0.25	12.3	15	0	1.5
3oz Pork Loin Roast Ginger Apple	240	13	1	0	0	10	0	17	14	30	1	400	75	169.35	39.72	5.5	1	4.61	3.67	55	0.26	4.5
1/2cup Zucchini Seasoned f/Frz	30	4	1	0	0	2	0	2	2	20	0.5	200	20	25.51	27.52	4.81	0.4	5.88	9.09	0	0.13	0
1 Each Roll Wheat f/RTB Dough	110	22	3	0	0	4	0	4	2	50	1.25	125	230	95.2	0	0	0	0.85	12.75	0	0	0
1/2cup Potato Red Roasted Herbed f/Fresh	130	28	2	0	0	1	0	3	1	30	0.5	450	65	60.86	2.87	10.14	0	4.9	12.49	5	0.01	0
1/2cup Strawberry Fruit Salad f/Frz	90	24	2	0	0	3	0	0	0	20	0.75	150	5	8.23	5.6	30.27	0	0.05	10.22	0	0	0
1 Each Margarine Spread Cup PC	25	0	0	0	0	0	0	0	3	0	0	0	35	0.8	40.95	0.01	0	5.05	0.05	5	0.18	0.5
Lunch TOTAL	725	104	9	0	0	33	0	35	24.5	500	4.1	1725	540	593.59	259.31	50.73	4.4	21.59	60.57	80	0.58	6.5

Daily Nutrient Analysis: Friday, Week 4, Month Menu January 2024 Diet: Regular | Texture: Regular | Choice: No choice

Dakota Be Legendary.



	CAL (KCAL)	CHO (G)	FIBER (G)	SOL FIBR (G)	INSOL FIBR (G)	SUGAR (G)	ADDED SUGAR (G)	PRO (G)	FAT (G)	Ca (MG)	Fe (MG)	K (MG)	Na (MG)	P (MG)	VIT A (RE)	VIT C (MG)	VIT D (MCG)	VIT K (MCG)	FOL (MCG)	CHOL (MG)	FATRN (G)	SAT FAT (G)
DAILY TOTAL	680	102	9	0	0	26	0	38	17	700	6	1525	370	586	254	69	4	34	98	90	0	3
								Lu	ınch													
8fl. oz Milk 1% 8 flz PC	100	13	0	0	0	13	0	9	2.5	350	0.1	400	110	233.64	142.65	0	3	0.25	12.3	15	0	1.5
1/2cup Rice Spanish w/Veg Base	120	24	1	0	0	2	0	3	2	40	0.75	150	80	49.53	7.43	8.03	0	5.2	7.91	5	0.01	0
1/2cup Orange Sections Refrigerated	40	11	2	0	0	8	0	1	0	40	0.1	175	0	12.61	9.91	47.93	0	0	27.03	0	0	0
1 Each Corn Cobbette Frz	70	18	2	0	0	0	0	3	0.5	0	0.5	200	5	58.51	0	3.74	0	0	24.19	0	0	0
2 Each Fish Pollock Tacos	310	31	3	0	0	1	0	21	9	250	4.5	400	120	209.77	24.99	1.72	1	9.93	6.99	65	0	1
1 #12 sc. Pico de Gallo f/Fresh	10	3	1	0	0	1	0	1	0	10	0.2	125	15	13.39	18.03	6.4	0	3.6	8.04	0	0	0
1/4cup Garnish Lettuce Shredded	5	2	0	0	0	1	0	0	0	10	0.2	75	5	8.16	10.21	1.14	0	9.84	11.84	0	0	0
1 Each Margarine Spread Cup PC	25	0	0	0	0	0	0	0	3	0	0	0	35	0.8	40.95	0.01	0	5.05	0.05	5	0.18	0.5
Lunch TOTAL	680	102	9	0	0	26	0	38	17.0	700	6.35	1525	370	586.41	254.17	68.97	4	33.87	98.35	90	0.19	3.0

Daily Nutrient Analysis: Monday, Week 5, Month Menu January 2024 Diet: Regular | Texture: Regular | Choice: No choice

Dakota Be Legendary.



	CAL (KCAL)	CHO (G)	FIBER (G)	SOL FIBR (G)	INSOL FIBR (G)	SUGAR (G)	ADDED SUGAR (G)	PRO (G)	FAT (G)	Ca (MG)	Fe (MG)	K (MG)	Na (MG)	P (MG)	VIT A (RE)	VIT C (MG)	VIT D (MCG)	VIT K (MCG)	FOL (MCG)	CHOL (MG)	FATRN (G)	SAT FAT (G)
DAILY TOTAL	610	91	10	0	0	32	0	29	19	555	6	1450	725	469	243	22	3	53	60	65	0	5
								Lun	ch													
1/2cup Green Beans Creole Tomato f/Frz	45	10	3	0	0	3	0	2	1	75	1.25	250	135	37.26	30.74	7.88	0	41.17	26.55	0	0.04	0
8fl. oz Milk 1% 8 flz PC	100	13	0	0	0	13	0	9	2.5	350	0.1	400	110	233.64	142.65	0	3	0.25	12.3	15	0	1.5
1 Each Beef Italian Sndw	270	30	3	0	0	3	0	15	9	100	3.5	250	290	137.12	0.1	0	0	2.42	8.12	45	0	3
1/2cup Potato Wedges Paprika f/Fresh	120	23	2	0	0	2	0	3	3.5	10	0.75	450	150	53.36	27.16	12.78	0	3.52	9.52	0	0.01	0
1/2cup Applesauce Cinnamon JcPk Cnd	50	15	2	0	0	11	0	0	0	20	0.4	100	5	6.63	1.34	1.25	0	0.87	3.71	0	0	0
1 Each Margarine Spread Cup PC	25	0	0	0	0	0	0	0	3	0	0	0	35	0.8	40.95	0.01	0	5.05	0.05	5	0.18	0.5
Lunch TOTAL	610	91	10	0	0	32	0	29	19.0	555	6.0	1450	725	468.81	242.94	21.92	3	53.28	60.25	65	0.23	5.0

Daily Nutrient Analysis: Tuesday, Week 5, Month Menu January 2024 Diet: Regular | Texture: Regular | Choice: No choice

Dakota Be Legendary.



	CAL (KCAL)	CHO (G)	FIBER (G)	SOL FIBR (G)	INSOL FIBR (G)	SUGAR (G)	ADDED SUGAR (G)	PRO (G)	FAT (G)	Ca (MG)	Fe (MG)	K (MG)	Na (MG)	P (MG)	VIT A (RE)	VIT C (MG)	VIT D (MCG)	VIT K (MCG)	FOL (MCG)	CHOL (MG)	FATRN (G)	SAT FAT (G)
DAILY TOTAL	825	106	14	0	0	48	0	46	30	750	6	1625	930	766	812	34	5	77	154	125	1	9
								L	unch													
1/2cup Macaroni & Cheese Side	240	25	1	0	0	3	0	10	11	200	1.25	150	290	172.68	119.54	0.18	1.5	4.98	66.31	25	0.46	4.5
8fl. oz Milk 1% 8 flz PC	100	13	0	0	0	13	0	9	2.5	350	0.1	400	110	233.64	142.65	0	3	0.25	12.3	15	0	1.5
1cup Vegetable Mix Italian f/Indv Frz	100	16	6	0	0	5	0	4	4	100	2	500	85	76.02	416.02	29.08	0.6	47.36	50.74	0	0.26	0.5
1/2cup Pear Halves Poached f/Cnd	100	26	3	0	0	20	0	1	0	30	0.75	150	10	17.95	0.16	2.83	0	0.65	2.33	0	0	0
3oz Chicken French f/Thigh	150	4	1	0	0	3	0	18	7	20	1	300	170	169.3	92.27	1.98	0	18	9.38	80	0.03	1.5
1 Each Roll Wheat f/RTB Dough	110	22	3	0	0	4	0	4	2	50	1.25	125	230	95.2	0	0	0	0.85	12.75	0	0	0
1 Each Margarine Spread Cup PC	25	0	0	0	0	0	0	0	3	0	0	0	35	0.8	40.95	0.01	0	5.05	0.05	5	0.18	0.5
Lunch TOTAL	825	106	14	0	0	48	0	46	29.5	750	6.35	1625	930	765.59	811.59	34.08	5.1	77.14	153.86	125	0.93	8.5

Daily Nutrient Analysis: Wednesday, Week 5, Month Menu January 2024 Diet: Regular | Texture: Regular | Choice: No choice



	CAL (KCAL)	CHO (G)	FIBER (G)	SOL FIBR (G)	INSOL FIBR (G)	SUGAR (G)	ADDED SUGAR (G)	PRO (G)	FAT (G)	Ca (MG)	Fe (MG)	K (MG)	Na (MG)	P (MG)	VIT A (RE)	VIT C (MG)	VIT D (MCG)	VIT K (MCG)	FOL (MCG)	CHOL (MG)	FATRN (G)	SAT FAT (G)
DAILY TOTAL	800	115	8	0	0	50	0	35	27	805	7	1600	805	608	657	34	3	410	296	40	0	8
								Lunc	h													
8fl. oz Milk 1% 8 flz PC	100	13	0	0	0	13	0	9	2.5	350	0.1	400	110	233.64	142.65	0	3	0.25	12.3	15	0	1.5
2 Each Eggplant Breaded f/RTC	210	22	0	0	0	2	0	6	12	50	1.5	0	190	0	0	0	0	0	0	0	0	2.5
1/2cup Pasta Angel Hair in Marinara Sc	160	28	2	0	0	3	0	5	3	40	2	200	140	72.1	33.12	6.3	0.4	5.58	81.3	0	0.16	0.5
1 Each Breadstick Whole Grain 6in	100	16	3	0	0	2	0	5	1.5	40	1	100	140	82.08	0	0.04	0	0.5	27	0	0	0
1/2cup Spinach w/Garlic Butter	45	4	2	0	0	0	0	3	3.5	100	2.25	500	105	41.13	407.85	23.01	0	395.22	158.57	10	0	2
1cup Yogurt Vanilla Spiced & Fruit Cocktail	160	32	1	0	0	30	0	7	1.5	225	0.4	400	85	178.34	32.64	4.26	0	3.33	16.84	10	0	1
1 Each Margarine Spread Cup PC	25	0	0	0	0	0	0	0	3	0	0	0	35	0.8	40.95	0.01	0	5.05	0.05	5	0.18	0.5
Lunch TOTAL	800	115	8	0	0	50	0	35	27.0	805	7.25	1600	805	608.09	657.21	33.62	3.4	409.93	296.06	40	0.34	8.0

Daily Nutrient Analysis: Thursday, Week 5, Month Menu January 2024 Diet: Regular | Texture: Regular | Choice: No choice

Dakota Be Legendary.




	CAL (KCAL)	CHO (G)	FIBER (G)	SOL FIBR (G)	INSOL FIBR (G)	SUGAR (G)	ADDED SUGAR (G)	PRO (G)	FAT (G)	Ca (MG)	Fe (MG)	K (MG)	Na (MG)	P (MG)	VIT A (RE)	VIT C (MG)	VIT D (MCG)	VIT K (MCG)	FOL (MCG)	CHOL (MG)	FATRN (G)	SAT FAT (G)
DAILY TOTAL	745	95	8	0	0	19	0	37	28	545	6	1600	1090	572	335	86	4	143	183	80	1	8
	Lunch																					
8fl. oz Milk 1% 8 flz PC	100	13	0	0	0	13	0	9	2.5	350	0.1	400	110	233.64	142.65	0	3	0.25	12.3	15	0	1.5
1/2cup Potato Mashed f/Pearls	110	23	2	0	0	1	0	3	1.5	10	0.4	350	130	42.53	11.88	22.05	0.2	3.67	12.53	0	0.08	0
3oz Steak Salisbury w/Gravy f/Hmd Patty	240	8	0	0	0	1	0	15	16	50	2	300	510	150.41	8.89	0.51	0.2	1.84	13.48	60	0.91	6
1/2cup Fruit Salad w/Cherry Filling	80	20	1	0	0	0	0	1	0	20	0.4	175	10	19.14	38.51	4.52	0	0	4.19	0	0	0
2 Slice Bread Wheat	140	24	2	0	0	3	0	6	2.5	75	2	75	240	64.5	0	0.1	0	2.45	42.5	0	0.02	0
1/2cup Vegetable Mix Winter Duet Blend	50	7	3	0	0	1	0	3	2	40	0.75	300	55	61.33	91.69	58.88	0.4	130.09	98.07	0	0.13	0
1 Each Margarine Spread Cup PC	25	0	0	0	0	0	0	0	3	0	0	0	35	0.8	40.95	0.01	0	5.05	0.05	5	0.18	0.5
Lunch TOTAL	745	95	8	0	0	19	0	37	27.5	545	5.65	1600	1090	572.35	334.57	86.07	3.8	143.35	183.12	80	1.32	8.0

Daily Nutrient Analysis: Friday, Week 5, Month Menu January 2024 Diet: Regular | Texture: Regular | Choice: No choice

Dakota Be Legendary.



	CAL (KCAL)	CHO (G)	FIBER (G)	SOL FIBR (G)	INSOL FIBR (G)	SUGAR (G)	ADDED SUGAR (G)	PRO (G)	FAT (G)	Ca (MG)	Fe (MG)	K (MG)	Na (MG)	P (MG)	VIT A (RE)	VIT C (MG)	VIT D (MCG)	VIT K (MCG)	FOL (MCG)	CHOL (MG)	FATRN (G)	SAT FAT (G)
DAILY TOTAL	805	104	13	0	0	36	0	43	29	695	7	1725	905	766	389	44	5	48	103	95	1	9
								Lun	ch													
1 Each Pork Wings Ckd	130	0	0	0	0	0	0	15	8	10	0.5	200	50	137.21	2.27	0	0.4	0	0	55	0.05	2.5
1/2cup Potato Au Gratin f/Fresh	220	26	2	0	0	3	0	7	10	150	0.75	450	170	147.3	114.07	11.82	1	5.71	16.85	20	0.46	4
1/2cup Banana Cinnamon	60	15	1	0	0	9	0	1	0	10	0.2	200	5	12.64	1.85	7.34	0	0.41	11.53	0	0	0
8fl. oz Milk 1% 8 flz PC	100	13	0	0	0	13	0	9	2.5	350	0.1	400	110	233.64	142.65	0	3	0.25	12.3	15	0	1.5
1/2cup Peas Snow Ginger & Shallots f/Frz	70	11	4	0	0	5	0	4	2	75	3	250	135	65.39	87.38	24.55	0.2	35.23	39.34	0	0.1	0
1 4x4 Roll Ciabatta Whole Wheat	200	39	6	0	0	6	0	7	3.5	100	2	225	400	169.3	0	0	0	1.51	22.67	0	0	0.5
1 Each Margarine Spread Cup PC	25	0	0	0	0	0	0	0	3	0	0	0	35	0.8	40.95	0.01	0	5.05	0.05	5	0.18	0.5
Lunch TOTAL	805	104	13	0	0	36	0	43	29.0	695	6.55	1725	905	766.28	389.17	43.72	4.6	48.16	102.74	95	0.79	9.0



ALTERNATE MEALS

Alternate meals have been provided for both Fall Winter and Spring Summer menus. These meals are intended to be used to swap out an entire meal from the planned 4-week menu. This may be desired based on participant preference, product availability, operational preference, or to increase menu customer choice.

Each of the alternate meals has been planned to meet the nutritional requirements for the older adults served under the Older Americans Act. Recipes have been provided for the alternate meals.





Lunch Alternate Meals-F/W 2023 - Week 1



MONDAY		TUESDAY		WEDNESDAY		THURSDAY		FRIDAY		
				PROVIDER CHOI	CE	PROVIDER CH	OICE	PROVIDER CHO	DICE	
Garden Salad	1 Cup	BBQ Beef	2 Oz	Grilled Bratwurst	1 each	BBQ Pork Ribs	3 Oz	RS Ham	3 Oz	
Sweet & Sour Pork	1 Cup	Glazed Sweet Potatoes	1/2 Cup	Baked Potato	1 whole	Baked Beans	1/2 Cup	Mashed Sweet Potatoes	1/2 Cup	
Fried Rice	1/2 Cup	Seasoned Green Peas	1/2 Cup	Balsamic Brussels		Au Gratin Potatoes	4 Oz	Stewed Tomatoes	1/2 Cup	
Fresh Whole Pear	1 each	Hot Spiced Apples	1/2 Cup	Sprouts	1/2 Cup	Fresh Cantaloupe	1 Cup	Banana	1 each	
Whole Wheat Bread	1 slices	WW Hamburger Bun	1 each	Winter Fresh Fruit Salad	1 Cup	Whole Wheat Bread	2 slices	Whole Wheat Bread	2 slices	
1.5 oz FF Italian Dressing	1 each	Margarine Cup	1 each	Whole Wheat Bread	2 slices	Margarine Cup	1 each	Margarine Cup	1 each	
Margarine Cup	1 each	1% Milk	8 fl. oz	Margarine Cup	1 each	1% Milk	8 fl. oz	1% Milk	8 fl. oz	
1% Milk	8 fl. oz			Sour Cream 1% Milk	1 each 8 fl. oz					

^{*}Meals labeled as "Provider Choice" are intended to be served on a one time per month basis. Only one labeled meal may be used per month as they vary from the standard nutritional requirements. .

04 May 2023 | 6:11 PM Page 1 of 2

^{*}Meals >/=1400mg Sodium are considered "Provider Choice"



								Solutions	
MONDAY		TUESDAY		WEDNESDAY		THURSDAY		FRIDAY	
PROVIDER CHO	ICE					LUNCH			
Lettuce & Tomato Salad	1 Cup	Swedish Meatballs	3 each	Marinated Beef Kabob	1 each	Ham & Bean Soup	6 fl. oz	Meatloaf	3 Oz
Cheese Ravioli & Sauce	1 Cup	Parslied Noodles	1/2 Cup	Wild Rice Pilaf	1/2 Cup	Collard Greens	1/2 Cup	Mashed Potatoes	1/2 Cup
Spinach with Garlic Butter	1/2 Cup	Seasoned Carrots	1/2 Cup	Broccoli Normandy	1/2 Cup	Pineapple Crisp	1/2 Cup	Brussels Sprouts with	
Spiced Peaches	1/2 Cup	Scalloped Apples	1/2 Cup	Oranges, Pineapples &		Cornbread	1 (2x3)	Bacon	1/2 Cup
Whole Wheat Bread	1 slices	Whole Wheat Bread	1 slices	Bananas	1/2 Cup	Margarine Cup	1 each	Seasonal Fresh Fruit	1 Cup
Margarine Cup	1 each	Margarine Cup	1 each	Whole Wheat Bread	2 slices	1% Milk	8 fl. oz	Whole Wheat Bread	2 slices
LoCal Ranch Dressing	1 each	1% Milk	8 fl. oz	Margarine Cup	1 each			Margarine Cup	1 each
1% Milk	8 fl. oz			1% Milk	8 fl. oz			Brown Gravy	2 fl. oz
								1% Milk	8 fl. oz

^{*}Meals labeled as "Provider Choice" are intended to be served on a one time per month basis. Only one labeled meal may be used per month as they vary from the standard nutritional requirements.

04 May 2023 | 6:11 PM Page 2 of 2

^{*}Meals >/=1400mg Sodium are considered "Provider Choice"

TABLE OF CONTENTS

Lettuce Tossed Salad (Garden Salad)	5
Pork Sweet & Sour f/Loin (Sweet & Sour Pork)	6
Juice Pineapple f/Frz Conc 6 flz (Pineapple Juice)	8
Rice Fried w/Soy Sauce (Fried Rice)	9
Dressing Italian Fat Free PC (FF Italian Dressing)	11
Milk 1% 8 flz PC (1% Milk)	12
Potato Sweet Glazed Orange f/Fresh (Glazed Sweet Potatoes)	13
Juice Orange f/BIB 6 flz (Orange Juice)	15
Peas Green w/Paprika f/Frz (Seasoned Green Peas)	16
Apple Slices Hot Cinnamon f/Frz (Hot Spiced Apples)	17
Milk 1% 8 flz PC (1% Milk)	18
Bratwurst Grilled (Grilled Bratwurst)	19
Potato Baked (Baked Potato)	20
Brussels Sprouts Balsamic f/Frz (Balsamic Brussels Sprouts)	21
Fruit Fresh Winter Salad w/Fresh Orange (Winter Fresh Fruit Salad)	23
Banana Whole Fresh (Banana)	24
Milk 1% 8 flz PC (1% Milk)	26

BBO Pork Ribs (BBO Pork Ribs)	27
Beans Baked f/Cnd (Baked Beans)	28
Potato Au Gratin RTC (Au Gratin Potatoes)	30
Melon Cantaloupe Cubes f/Fresh (Fresh Cantaloupe)	31
Milk 1% 8 flz PC (1% Milk)	32
Ham Ckd Bnls RS (RS Ham)	33
Potato Sweet Mashed f/Cnd (Mashed Sweet Potatoes)	34
Tomato Stewed f/Cnd (Stewed Tomatoes)	36
Banana Whole Fresh (Banana)	38
Milk 1% 8 flz PC (1% Milk)	40
Lettuce Tomato Tossed Salad f/Mix (Lettuce & Tomato Salad)	41
Ravioli Cheese w/Sauce f/RTC (Cheese Ravioli & Sauce)	42
Spinach w/Garlic Butter (Spinach with Garlic Butter)	44
Spread Garlic Butter (Garlic Butter Spread)	46
Peaches Spiced Slices Hot Cold f/Cnd (Spiced Peaches)	47
Milk 1% 8 flz PC (1% Milk)	49
Meatballs Swedish w/Sauce (Swedish Meatballs)	50
Noodles Parslied (Parslied Noodles)	52
Carrot Dilled f/Frz Bias (Seasoned Carrots)	54

Apple Scalloped Hmd f/Frz (Scalloped Apples)	55
Milk 1% 8 flz PC (1% Milk)	57
Beef Kabobs Marinated (Marinated Beef Kabob)	58
Marinade Beef (Beef Marinade)	60
Rice Pilaf Wild f/Rice Blend (Wild Rice Pilaf)	62
Vegetable Mix Broccoli Normandy f/Frz (Broccoli Normandy)	64
Orange Pineapple & Banana (Oranges, Pineapples & Bananas)	65
Banana Whole Fresh (Banana)	66
Milk 1% 8 flz PC (1% Milk)	68
Soup Ham & Bean Hmd f/Cnd Beans (Ham & Bean Soup)	69
Greens Collard f/Frz (Collard Greens)	
Crisp Pineapple Hmd (Pineapple Crisp)	73
Cornbread f/Mix (Cornbread)	75
Milk 1% 8 flz PC (1% Milk)	76
Meatloaf No Sauce (Meatloaf)	
Potato Mashed f/Inst Granules (Mashed Potatoes)	
Brussels Sprouts w/Bacon f/Frz (Brussels Sprouts with Bacon)	80
Fruit Fresh Fall/Winter (Seasonal Fresh Fruit)	81
Banana Whole Fresh (Banana)	82

Gravy Brown f/Mix (Brown Gravy)	84
•	
Milk 1% 8 flz PC (1% Milk)	۶ı

Lettuce Tossed Salad (Garden Salad)



COOK TEMP	COOK METHOD	SERVING SIZE	ALLERGENS
0.0 °F	Chill	1 Cup	□Contains: Carrots

NUTRIENTS PER SERVING											
CALORIES	CARBOHYDRATES	PROTEIN	TOTAL FAT	CALCIUM	SODIUM						
20 kcal	5 g	2 g	0 g	30 mg	25 mg						

	INGREDIENTS	SERVINGS 25	SERVINGS 50	SERVINGS 75	SERVINGS 100	INGREDIENT PREP	PREPARATION STEP
	Lettuce, Iceberg	2 lb 8 Oz	5 lb	7 lb 8 Oz	10 lb		WASH HANDS before beginning preparation & SANITIZE surfaces & equipment.
,	Lettuce, Green Leaf	1 lb 4 Oz	2 lb 8 Oz	3 lb 12 Oz	5 lb		
1	Lettuce, Romaine Fresh	1 lb 4 Oz	2 lb 8 Oz	3 lb 12 Oz	5 lb		
	Carrot, Fresh	12 Oz	1 lb 8 Oz	2 lb 4 Oz	3 lb 0 Oz	Shredded	
2							Preprep: Rinse and drain greens. Pare and shred carrots. Tear or cut lettuce and other greens into bite-size pieces. Add carrots and mix lightly.
3							Just before serving, portion into individual salad bowls, 1 cup per bowl.
4							CCP Maintain <40F/4C; discard unused product.

Pork Sweet & Sour f/Loin (Sweet & Sour Pork)





COOK	COOK-END	COOK	SERVING	ALLERGENS
TIME	TEMP	METHOD	SIZE	
75 Min	145 °F	Saute	1 Cup	□Contains: AllergenSoy, Peppers Bell, Corn, Chicken, AllergenWheat, Pineapple, AllergenSulphites, Pork & Products, Onion, Garlic

	NUTRIENTS PER SERVING									
CALORIES	CARBOHYDRATES	PROTEIN	TOTAL FAT	CALCIUM	SODIUM					
250 kcal	20 g	19 g	11 g	40 mg	520 mg					

	INGREDIENTS	SERVINGS 25	SERVINGS 50	SERVINGS 75	SERVINGS 100	INGREDIENT PREP	PREPARATION STEP	
	Sauce, Soy Bulk LS	3/4 Cup	1 2/3 Cup	2 1/2 Cup	3 1/3 Cup		WASH HANDS before beginning preparation & SANITIZE surfaces & equipment.	
1	Pork, Loin Bnls	6 lb 4 Oz	12 lb 8 Oz	18 lb 12 Oz	25 lb	Cubed		
	Pan Coating, Spray	0.5 Oz	0.5 Oz	0.5 Oz	1 Oz		Pour soy sauce over meat and mix lightly. Let stand at least 1 hr. Refrigerate while	
2	Base, Chicken Paste LS G-F	1 Tbsp 1 tsp	2 Tbsp 2 tsp	1/4 Cup	1/3 Cup		marinating.	
	Water, Tap	2 2/3 Cup	1 1/4 Qt	2 Qt	2 3/4 Qt			
2	Sugar, Brown Light	2/3 Cup	1 1/3 Cup	2 Cup	2 2/3 Cup		Brown meat. Drain fat. Combine base and water and add to meat. Simmer until meat is	
3	Cornstarch	1/3 Cup	2/3 Cup	1 Cup	1 1/3 Cup		tender approximately 1 hr.	

Health & Human Services



Pork Sweet & Sour f/Loin (Sweet & Sour Pork)

	INGREDIENTS	SERVINGS 25	SERVINGS 50	SERVINGS 75	SERVINGS 100	INGREDIENT PREP	PREPARATION STEP
	Vinegar, White	1 Cup	2 Cup	3 Cup	1 Qt		Combine sugar and cornstarch.
4	Juice Pineapple f/Frz Conc 6 flz	2/3 Cup	1 1/3 Cup	2 Cup	2 2/3 Cup		
	Sauce, Soy Bulk LS	1/2 Cup	1.0 Cup	1 1/3 Cup	1 3/4 Cup		
	Pepper, Green Fresh	1 lb 5 Oz	2 lb 11 Oz	4 lb	5 lb 5 Oz	Julienne	Add drained pineapple juice, vinegar and soy sauce to cornstarch mixture. Mix until smooth. Add to meat while stirring. Cook slowly until thickened.
5	Onion, Yellow	10.5 Oz	1 lb 5 Oz	2 lb	2 lb 11 Oz	Sliced	
	Pineapple, Chunks JcPk	1 1/4 Qt	2 3/4 Qt	1 Gal	1 Gal 2 Cup	Drained	
6							Approximately 15 min before serving, add peppers, onion and pineapple; cook gently.
7							For Fresh Pork and Ham Cuts: Cook to internal temp of 145F/63C held for 15 sec.
8							CCP Cool: Product must reach 135F/57C to 70F/21C within 2 hrs and 70F/21C to 40F/4C within 4 hrs.
9							CCP Maintain: Product held at >135F/57C Temperature should be taken every 2 hours during holding. *Maintaining at the proper temperature will present no food safety issue; long hot holding times can affect food quality.

Juice Pineapple f/Frz Conc 6 flz (Pineapple Juice)



COOK METHOD	SERVING SIZE	ALLERGENS
Make	6 fl. oz	□Contains: Pineapple

	NUTRIENTS PER SERVING									
CALORIES	CARBOHYDRATES	PROTEIN	TOTAL FAT	CALCIUM	SODIUM					
80 kcal	20 g	1 g	0 g	30 mg	10 mg					

	INGREDIENTS	SERVINGS 25	SERVINGS 50	SERVINGS 75	SERVINGS 100	PREPARATION STEP
1						WASH HANDS before beginning preparation & SANITIZE surfaces & equipment.
2	Juice, Pineapple Conc Frz	30.63 fl. oz	61.25 fl. oz	91.88 fl. oz	122.5 fl. oz	Dilute in cool water; stirring well. Refrigerate <40F/4C.
	Water, Tap	3 3/4 Qt	1 Gal 5 Cup	2 Gal 5 Cup	3 Gal 5 Cup	
3						CCP Keep chilled at 40F/4C.

Rice Fried w/Soy Sauce (Fried Rice)





COOK METHOD	SERVING SIZE	ALLERGENS
Stir Fry	1/2 Cup	□Contains: Carrots, Onion, AllergenEggs, AllergenWheat, AllergenSoy, Rice, Peas

NUTRIENTS PER SERVING									
CALORIES	CARBOHYDRATES	PROTEIN	TOTAL FAT	CALCIUM	SODIUM				
130 kcal	20 g	4 g	4.5 g	30 mg	360 mg				

	INGREDIENTS	SERVINGS 25	SERVINGS 50	SERVINGS 75	SERVINGS 100	PREPARATION STEP
	Rice, White Parboiled	2 1/2 Cup	1 1/4 Qt	2.0 Qt	2 1/2 Qt	WASH HANDS before beginning preparation. SANITIZE surfaces & equipment. Preprep: Chop fine Onions and Carrots. Cook Rice in Water and Salt.
1	Water, Tap	1 1/2 Qt	3 Qt	1 Gal 1 Cup	1 Gal 3 Cup	COOK RICE III Water and Sait.
	Salt, lodized	1 tsp	2 tsp	1 Tbsp	1 Tbsp 1 tsp	
2	Peas, Green Frz	10.5 Oz	1 lb 5 Oz	2 lb	2 lb 11 Oz	Partially cook Peas and drain. Set aside.
	Egg, Liquid Frz	1/2 Cup	1 Cup	1 1/2 Cup	2 Cup	Add Eggs and mix well. Add Salt. Maintain at <40F until used. Saute to *internal temp 155F for 15 sec in Oil; stirring Egg to break into small pieces. * Maintain >140F.
3	Salt, lodized	1 tsp	2 tsp	1 Tbsp	1 Tbsp 1 tsp	On, stirring Egg to break into sman pieces. Maintain >140r.
	Oil, Vegetable	1 Tbsp	2 Tbsp	3 Tbsp	1/4 Cup	
4	Oil, Vegetable	1/3 Cup	3/4 Cup	1 1/8 Cup	1 1/2 Cup	Saute Onions and Carrots in Oil until tender. Add Soy Sauce to Rice mixture. Add Rice mixture to Onions.

Page 9 of 85 04 May 2023 | 6:12 PM





Rice Fried w/Soy Sauce (Fried Rice)

INGREDIENTS	SERVINGS 25	SERVINGS 50	SERVINGS 75	SERVINGS 100	PREPARATION STEP
Sauce, Soy Bulk LS	1/3 Cup	3/4 Cup	1 1/8 Cup	1 1/2 Cup	
Onion, Yellow	8 Oz	1 lb	1 lb 8 Oz	2 lb	
Carrot, Fresh	4 Oz	8 Oz	12 Oz	1 lb	
5					Stir in cooked Peas and Eggs. Serve immediately.
6					CCP Maintain >140F for only 4 hrs. CCP - Cool: Product must reach 140F to 70F within 2 hrs and 70F to 40F within 4 hrs. CCP - Reheat: To internal temp of 165F held for 15 sec within 1 hr - one time only.

Dressing Italian Fat Free PC (FF Italian Dressing)



SERVING SIZE	ALLERGENS
1 each	□Contains: AllergenSulphites

NUTRIENTS PER SERVING							
CALORIES	CARBOHYDRATES	PROTEIN	TOTAL FAT	CALCIUM	SODIUM		
20 kcal	4 g	0 g	0 g	20 mg	490 mg		

	INGREDIENTS	SERVINGS 25	SERVINGS 50	SERVINGS 75	SERVINGS 100	PREPARATION STEP
1						WASH HANDS before beginning preparation & SANITIZE surfaces & equipment.
2						Portion according to serving size.
3						Discard unused product.

Milk 1% 8 flz PC (1% Milk)



SERVING SIZE	ALLERGENS		
8 fl. oz	□Contains: AllergenMilk		

		NUTRIENTS PER SERVI	ING		
CALORIES	CARBOHYDRATES	PROTEIN	TOTAL FAT	CALCIUM	SODIUM
100 kcal	13 g	9 g	2.5 g	350 mg	110 mg

	INGREDIENTS	SERVINGS 25	SERVINGS 50	SERVINGS 75	SERVINGS 100	PREPARATION STEP
1						WASH HANDS before beginning preparation & SANITIZE surfaces & equipment.
2						Portion according to serving size.
3						CCP Maintain <40F/4C.
4						Discard unused product.

Potato Sweet Glazed Orange f/Fresh (Glazed Sweet Potatoes)





COOK TEMP	COOK METHOD	SERVING UTENSIL	SERVING SIZE	ALLERGENS
400.0 °F	Bake	#8 scoop	1/2 Cup	□Contains: Potatoes, Sweet, Orange, AllergenSoy, AllergenMilk, Citrus

NUTRIENTS PER SERVING						
CALORIES	CARBOHYDRATES	PROTEIN	TOTAL FAT	CALCIUM	SODIUM	
180 kcal	36 g	2 g	3.5 g	50 mg	85 mg	

	INGREDIENTS	SERVINGS 25	SERVINGS 50	SERVINGS 75	SERVINGS 100	PREPARATION STEP
1	Potato, Sweet Fresh	5 lb	10 lb	15 lb	20 lb	WASH HANDS before beginning preparation & SANITIZE surfaces & equipment. Pre-prep: Zest Oranges. Select small even-sized Sweet Potatoes or Yams. Scrub then arrange on baking sheet. Steam or boil until tender. When cool enough to handle, peel and cut in half lengthwise. Arrange in shallow pan. *Maintain <40F/4C. until ready to complete.
	Sugar, Brown Light	1 3/4 Cup	3 1/2 Cup	1 1/4 Qt	1 3/4 Qt	Mix Sugar, Margarine, Orange Zest and Juice. Heat to boiling point to make a syrup.
	Margarine, Solids	4 Oz	8 Oz	12 Oz	1 lb	
2	Orange Fresh Whole	1 whole	2 whole	3 whole	4 whole	
	Juice Orange f/BIB 6 flz	1 Cup	2 Cup	3 Cup	1 Qt	
3						Pour Syrup over Potatoes and Bake to *internal temp 145F/62C for 15 sec.

Dakota



Potato Sweet Glazed Orange f/Fresh (Glazed Sweet Potatoes)

	INGREDIENTS	SERVINGS 25	SERVINGS 50	SERVINGS 75	SERVINGS 100	PREPARATION STEP
4						CCP Maintain >140F/60C. Temperature should be taken every 2 hours during holding. *Maintaining at the proper temperature will present no food safety issue; long hot holding times can affect food quality. Refer to local or regional public health regulations for specific times. CCP Cool: Product must reach 140F/60C to 70F/21C within 2 hrs and 70F/21C to 40F/4C within 4 hrs. CCP Reheat: To internal temp of 165F/74C held 15 sec within 2 hrs - one time only.
5						Cook Time: 20-30Minutes

Juice Orange f/BIB 6 flz (Orange Juice)



COOK METHOD	SERVING SIZE	ALLERGENS		
Make	6 fl. oz	□Contains: Orange, Citrus		

NUTRIENTS PER SERVING						
CALORIES	CARBOHYDRATES	PROTEIN	TOTAL FAT	CALCIUM	SODIUM	
60 kcal	14 g	1 g	0 g	20 mg	10 mg	

	INGREDIENTS	SERVINGS 25	SERVINGS 50	SERVINGS 75	SERVINGS 100	PREPARATION STEP
1						WASH HANDS before beginning preparation & SANITIZE surfaces & equipment.
2	Water, Tap	3 3/4 Qt	1 Gal 5 Cup	2 Gal 5 Cup	3 Gal 5 Cup	Prepare product as per package instructions.
	Juice, Orange Conc BIB 4:1	3 3/4 Cup	2.0 Qt	2 3/4 Qt	3 3/4 Qt	
3						+CCP - Serve Chilled <40F/4C.

Peas Green w/Paprika f/Frz (Seasoned Green Peas)



COOK TIME	COOK METHOD	SERVING SIZE	ALLERGENS
6 Min	Steam	1/2 Cup	□Contains: AllergenSoy, Peas, AllergenMilk

		NUTRIENTS PER SERV	ING		
CALORIES	CARBOHYDRATES	PROTEIN	TOTAL FAT	CALCIUM	SODIUM
90 kcal	13 g	5 g	2 g	30 mg	115 mg

	INGREDIENTS	SERVINGS 25	SERVINGS 50	SERVINGS 75	SERVINGS 100	PREPARATION STEP
1						WASH HANDS before beginning preparation & SANITIZE surfaces & equipment.
	Peas, Green Frz	5 lb	10 lb	15 lb	20 lb	Steam or boil peas until tender. Add seasonings and mix well.
2	Margarine, Solids	1/4 Cup	1/2 Cup	3/4 Cup	1 Cup	
	Paprika	1 tsp	2 tsp	1 Tbsp	1 Tbsp 1 tsp	
3						CCP Maintain: Product held at >135F/57C Temperature should be taken every 2 hours during holding. *Maintaining at the proper temperature will present no food safety issue; long hot holding times can affect food quality.
4						CCP Cool: Product must reach 135F/57C to 70F/21C within 2 hrs and 70F/21C to 40F/4C within 4 hrs.
5						CCP Reheat: To internal temperature of 165F/74C held for at least 15 seconds.

Apple Slices Hot Cinnamon f/Frz (Hot Spiced Apples)



COOK TIME	COOK TEMP	соок метнор	SERVING SIZE	ALLERGENS
25 Min	0.0 °F	Simmer	1/2 Cup	□Contains: AllergenMilk, Cinnamon, Apples, AllergenSoy

		NUTRIENTS PER SERVI	ING		
CALORIES	CARBOHYDRATES	PROTEIN	TOTAL FAT	CALCIUM	SODIUM
100 kcal	18 g	0 g	4 g	10 mg	80 mg

	INGREDIENTS	SERVINGS 25	SERVINGS 50	SERVINGS 75	SERVINGS 100	PREPARATION STEP
1						WASH HANDS before beginning preparation & SANITIZE surfaces & equipment.
	Cinnamon, Ground	1 tsp	2 tsp	1 Tbsp	1 Tbsp 1 tsp	Combine undrained fruit and seasonings. Heat apples to cook off 1/2 liquid and reach minimum internal temp >135F/57C for 15 sec.
	Salt, lodized	1/2 tsp	1 tsp	1 1/2 tsp	2 tsp	
2	Apple Slices, Frz	5 lb	10 lb	15 lb	20 lb	
	Margarine, Solids	4 Oz	8 Oz	12 Oz	1 lb	
	Sugar, Granulated Bulk	3/4 Cup	1 2/3 Cup	2 1/2 Cup	3 1/3 Cup	
3						CCP Maintain: Product held at >135F/57C Temperature should be taken every 2 hours during holding. *Maintaining at the proper temperature will present no food safety issue; long hot holding times can affect food quality.

04 May 2023 | 6:12 PM

Milk 1% 8 flz PC (1% Milk)



SERVING SIZE	ALLERGENS
8 fl. oz	□Contains: AllergenMilk

		NUTRIENTS PER SERVI	ING		
CALORIES	CARBOHYDRATES	PROTEIN	TOTAL FAT	CALCIUM	SODIUM
100 kcal	13 g	9 g	2.5 g	350 mg	110 mg

	INGREDIENTS	SERVINGS 25	SERVINGS 50	SERVINGS 75	SERVINGS 100	PREPARATION STEP
1						WASH HANDS before beginning preparation & SANITIZE surfaces & equipment.
2						Portion according to serving size.
3						CCP Maintain <40F/4C.
4						Discard unused product.

Bratwurst Grilled (Grilled Bratwurst)





SERVING UTENSIL	SERVING SIZE	ALLERGENS
Tongs	1 each	□Contains: Pork & Products

NUTRIENTS PER SERVING										
CALORIES	CARBOHYDRATES	PROTEIN	TOTAL FAT	CALCIUM	SODIUM					
380 kcal	4 g	16 g	33 g	40 mg	960 mg					

	INGREDIENTS	SERVINGS 25	SERVINGS 50	SERVINGS 75	SERVINGS 100	PREPARATION STEP
1	Sausage, Bratwurst	25 each	50 each	75 each	100 each	WASH HANDS before beginning preparation. SANITIZE surfaces & equipment. Grill according to package instructions.
2						CCP Maintain >140F/60C for only 4 hrs. CCP Cool: Product must reach 140F/60C to 70F/21C within 2 hrs and 70F/21C to 40F/4C within 4 hrs. CCP Reheat: To internal temp of 165F/74C held 15 sec within 2 hrs - one time only.

Potato Baked (Baked Potato)



COOK TEMP	COOK METHOD	SERVING UTENSIL	SERVING SIZE	ALLERGENS
350.0 °F	Bake	Tongs	1 whole	□Contains: Potatoes

NUTRIENTS PER SERVING										
CALORIES	CARBOHYDRATES	PROTEIN	TOTAL FAT	CALCIUM	SODIUM					
170 kcal	40 g	4 g	0 g	10 mg	10 mg					

	INGREDIENTS	SERVINGS 25	SERVINGS 50	SERVINGS 75	SERVINGS 100	PREPARATION STEP
1	Potato, Russet/Baking Fresh	25 each	50 each	75 each	100 each	WASH HANDS before beginning preparation. SANITIZE surfaces & equipment. Place Potatoes on baking sheet, puncture with fork several times to allow steam to escape. Bake until fork tender. Cut a lengthwise slit in Potatoes prior to serving.
2						CCP Maintain >140F/60C. Temperature should be taken every 2 hours during holding. *Maintaining at the proper temperature will present no food safety issue; long hot holding times can affect food quality. Refer to local or regional public health regulations for specific times. CCP Cool: Product must reach 140F/60C to 70F/21C within 2 hrs and 70F/21C to 40F/4C within 4 hrs. CCP Reheat: To internal temp of 165F/74C held 15 sec within 2 hrs - one time only.
3						Cook Time: 60-90 min

Dakota





COOK TIME	СООК ТЕМР	COOK METHOD	SERVING SIZE	ALLERGENS
20 Min	425.0 °F	Roast	1/2 Cup	□Contains: AllergenSulphites

NUTRIENTS PER SERVING										
CALORIES	CARBOHYDRATES	PROTEIN	TOTAL FAT	CALCIUM	SODIUM					
100 kcal	11 g	5 g	6 g	40 mg	160 mg					

	INGREDIENTS	SERVINGS 25	SERVINGS 50	SERVINGS 75	SERVINGS 100	INGREDIENT PREP	PREPARATION STEP
1							WASH HANDS before beginning preparation & SANITIZE surfaces & equipment.
2	Brussels Sprouts, Frz	6 lb 4 Oz	12 lb 8 Oz	18 lb 12 Oz	25 lb	Halved	Spread frozen brussels sprouts on a large baking sheet in an even layer. Bake for 10 minutes.
	Oil, Olive	1/2 Cup	1 Cup	1 1/2 Cup	2 Cup		Remove sprouts from oven. Carefully toss with oil, salt, and pepper. Return to oven and bake until sprouts are tender, 10-15 minutes.
3	Salt, lodized	1 1/2 tsp	1 Tbsp	1 Tbsp 2 tsp	2 Tbsp		bake until sprouts are tender, 10 13 minutes.
	Pepper, Black Ground	2 tsp	1 Tbsp 1 tsp	2 Tbsp	2 Tbsp 2 tsp		
	Vinegar, Balsamic	1/4 Cup	1/2 Cup	3/4 Cup	1 Cup		In a small bowl whisk together vinegar, brown sugar, and second portion of oil.
4	Sugar, Brown Light	1 Tbsp 1 tsp	2 Tbsp 2 tsp	1/4 Cup	1/3 Cup		
	Oil, Olive	1 Tbsp 1 tsp	2 Tbsp 2 tsp	1/4 Cup	1/3 Cup		

Dakota | Health & Human Services D

Brussels Sprouts Balsamic f/Frz (Balsamic Brussels Sprouts)

	INGREDIENTS	SERVINGS 25	SERVINGS 50	SERVINGS 75	SERVINGS 100	INGREDIENT PREP	PREPARATION STEP
5							Remove brussels sprouts from oven, and toss to coat in vinegar mixture while still warm. Serve immediately.
6							CCP Maintain: Product held at >135F/57C Temperature should be taken every 2 hours during holding. *Maintaining at the proper temperature will present no food safety issue; long hot holding times can affect food quality.
7							Discard unused product.

Fruit Fresh Winter Salad w/Fresh Orange (Winter Fresh Fruit Sala Dakota Be Legendary





COOK TEMP	COOK METHOD	SERVING SIZE	ALLERGENS
0.0 °F	Chill	1 Cup	□Contains: Citrus, AllergenSulphites, Bananas, Orange, Apples

NUTRIENTS PER SERVING										
CALORIES	CARBOHYDRATES	PROTEIN	TOTAL FAT	CALCIUM	SODIUM					
120 kcal	33 g	2 g	0 g	30 mg	5 mg					

	INGREDIENTS	SERVINGS 25	SERVINGS 50	SERVINGS 75	SERVINGS 100	PREPARATION STEP
1	Orange Fresh Whole	10 each	20 each	30 each	40 each	WASH HANDS before beginning preparation & SANITIZE surfaces & equipment.
'	Grapes, Green Seedless	2 lb 8 Oz	5 lb	7 lb 8 Oz	10 lb	
2	Apple, Red Delicious	15 each	30 each	45 each	60 each	Wash and cut fruit, except bananas and apples, into bite-size pieces. Chill until ready to use.
2	Banana Whole Fresh	2 lb 8 Oz	5 lb	7 lb 8 Oz	10 lb	
3						About 30-60 min before service dice apples and slice bananas. Pour small amount of lemon or orange juice over bananas and apple pieces to keep from browning. Drain before using.
4						Combine fruit and chill.
5						CCP Maintain <40F/4C; discard unused product.
6						Note: fruit may vary from foods listed.

Banana Whole Fresh (Banana)



SERVING SIZE	ALLERGENS
1 each	□Contains: Bananas

NUTRIENTS PER SERVING									
CALORIES CARBOHYDRATES		PROTEIN	TOTAL FAT	CALCIUM	SODIUM				
100 kcal	26 g	2 g	0 g	10 mg	5 mg				

	INGREDIENTS	SERVINGS 25	SERVINGS 50	SERVINGS 75	SERVINGS 100	PREPARATION STEP
1						WASH HANDS before beginning preparation & SANITIZE surfaces & equipment.
2						Portion according to serving size.
3						Discard unused product.

Banana	Whole	Fresh	(Banana))
--------	-------	-------	----------	---

Milk 1% 8 flz PC (1% Milk)



SERVING SIZE	ALLERGENS		
8 fl. oz	□Contains: AllergenMilk		

	NUTRIENTS PER SERVING									
CALORIES	CARBOHYDRATES	PROTEIN	TOTAL FAT	CALCIUM	SODIUM					
100 kcal	13 g	9 g	2.5 g	350 mg	110 mg					

	INGREDIENTS	SERVINGS 25	SERVINGS 50	SERVINGS 75	SERVINGS 100	PREPARATION STEP
1						WASH HANDS before beginning preparation & SANITIZE surfaces & equipment.
2						Portion according to serving size.
3						CCP Maintain <40F/4C.
4						Discard unused product.

BBQ Pork Ribs (BBQ Pork Ribs)





COOK TIME	СООК ТЕМР	соок метнор	SERVING SIZE	ALLERGENS		
120 Min	325.0 °F	Bake	3 Oz	□Contains: Tomato, Pork & Products, AllergenWheat, AllergenSulphites		

NUTRIENTS PER SERVING									
CALORIES	CARBOHYDRATES	PROTEIN	TOTAL FAT	CALCIUM	SODIUM				
330 kcal	21 g	21 g	18 g	50 mg	610 mg				

	INGREDIENTS	SERVINGS 25	SERVINGS 50	SERVINGS 75	SERVINGS 100	INGREDIENT PREP	PREPARATION STEP
1	Pork, Ribs	7 lb 3 Oz	14 lb 6	21 lb 9	28 lb 12	Trimmed	WASH HANDS before beginning preparation. SANITIZE surfaces & equipment.
Ė	Raw		Oz	Oz	Oz	Tillillica	Separate ribs into serving size pieces. *Refrigerate at <40F/4C.
2	Sauce, BBQ	1 1/4 Qt	2 1/2 Qt	3 3/4 Qt	1 Gal 2 Cup		Place in roasting pan and brown uncovered in oven at 350F until browned lightly, about 30 min. Pour off fat. *Maintain at >135F57C. Pour Sauce over Ribs.
3							Cover with foil and bake at 350F until Meat is tender and *internal temp 160F/71C for 15 sec is reached, about 1 $1/2$ hrs.
4							Uncover and bake an additional 20-30 min.
5							CCP Maintain >135F/57C for only 4 hrs.
6							CCP Cool: Product must reach 140F to 70F within 2 hrs and 70F to 40F within 4 hrs.
7							CCP Reheat: To internal temp 165F held 15 sec within 1 hr - one time only.

Dakota | Health & Human Services



Beans Baked f/Cnd (Baked Beans)

COOK	COOK	COOK	SERVING	ALLERGENS
TIME	TEMP	METHOD	SIZE	
60 Min	350.0 °F	Bake	1/2 Cup	□Contains: Onion, AllergenSoy, Garlic, AllergenSulphites, Pork & Products, Beans/Legumes, AllergenMilk, Apples, Tomato, Mustard

	NUTRIENTS PER SERVING								
CALORIES	CARBOHYDRATES	PROTEIN	TOTAL FAT	CALCIUM	SODIUM				
200 kcal	36 g	7 g	5 g	100 mg	650 mg				

	INGREDIENTS	SERVINGS 25	SERVINGS 50	SERVINGS 75	SERVINGS 100	INGREDIENT PREP	PREPARATION STEP
	Onion, Yellow	1 lb 5 Oz	2 lb 10 Oz	3 lb 15 Oz	5 lb 3 Oz	Chopped Fine	WASH HANDS before beginning preparation. SANITIZE surfaces & equipment.
	Margarine, Solids	3 Oz	6.5 Oz	9.5 Oz	12.5 Oz		Saute onion in margarine.
	Beans, Baked w/Bacon Cnd	3 1/8 Qt	1 Gal 4 Cup	2 Gal 2 Cup	3 Gal 1 Cup		Add beans, ketchup, vinegar, brown sugar and mustard to onions. Stir to mix well.
	Ketchup, Bulk	1.0 Cup	2 1/8 Cup	3 1/8 Cup	1.0 Qt		
2	Vinegar, Cider Apple	2 Tbsp	1/4 Cup	1/3 Cup	1/2 Cup		
	Sugar, Brown Light	1/2 Cup	1.0 Cup	1 1/2 Cup	2 1/8 Cup		
	Mustard, Powder	3/4 tsp	1 1/2 tsp	2 1/4 tsp	1 Tbsp		

Dakota | Health & Human Services



Beans Baked f/Cnd (Baked Beans)

	INGREDIENTS	SERVINGS 25	SERVINGS 50	SERVINGS 75	SERVINGS 100	INGREDIENT PREP	PREPARATION STEP
3							Scale 3 1/2 qt into steam table pans. Bake, uncovered, in a 350F oven for 1 hour.
4							CCP Maintain >140F/57C for only 4 hrs. CCP Cool: Product must reach 140F to 70F within 2 hrs and 70F to 40F within 4 hrs. CCP Reheat: To internal temp of 165F held 15 sec within 1 hr - one time only.

Potato Au Gratin RTC (Au Gratin Potatoes)



COOK-END TEMP	SERVING SIZE	ALLERGENS
145 °F	4 Oz	None

	NUTRIENTS PER SERVING								
CALORIES	CARBOHYDRATES	PROTEIN	TOTAL FAT	CALCIUM	SODIUM				
110 kcal	15 g	3 g	4.5 g	100 mg	500 mg				

	INGREDIENTS	SERVINGS 25	SERVINGS 50	SERVINGS 75	SERVINGS 100	PREPARATION STEP
1						WASH HANDS before beginning preparation & SANITIZE surfaces & equipment.
2						Prepare product as per package instructions.
3						CPP- Cook to internal temp of 145F/62C held for 15 sec.
4						Portion according to serving size.
5						CCP Maintain: Product held at >135F/57C Temperature should be taken every 2 hours during holding. *Maintaining at the proper temperature will present no food safety issue; long hot holding times can affect food quality.
6			_			Discard unused product.







Melon Cantaloupe Cubes f/Fresh (Fresh Cantaloupe)

COOK METHOD	SERVING SIZE	ALLERGENS
Chill	1 Cup	None

	NUTRIENTS PER SERVING								
CALORIES	CARBOHYDRATES	PROTEIN	TOTAL FAT	CALCIUM	SODIUM				
50 kcal	13 g	2 g	0 g	20 mg	25 mg				

	INGREDIENTS	SERVINGS 25	SERVINGS 50	SERVINGS 75	SERVINGS 100	PREPARATION STEP
1	Melon, Cantaloupe Fresh	8 lb 10 Oz	17 lb 3 Oz	25 lb 13 Oz	34 lb 6 Oz	WASH HANDS before beginning preparation & SANITIZE surfaces & equipment.
2						Remove peel. Remove seeds in center. Cut into 1/2" cubes.
3		_				CCP Maintain <40F/4C; discard unused product.

Milk 1% 8 flz PC (1% Milk)



SERVING SIZE	ALLERGENS		
8 fl. oz	□Contains: AllergenMilk		

NUTRIENTS PER SERVING										
CALORIES	CARBOHYDRATES	PROTEIN	TOTAL FAT	CALCIUM	SODIUM					
100 kcal	13 g	9 g	2.5 g	350 mg	110 mg					

	INGREDIENTS	SERVINGS 25	SERVINGS 50	SERVINGS 75	SERVINGS 100	PREPARATION STEP
1						WASH HANDS before beginning preparation & SANITIZE surfaces & equipment.
2						Portion according to serving size.
3						CCP Maintain <40F/4C.
4						Discard unused product.

Ham Ckd Bnls RS (RS Ham)





COOK TEMP	COOK-END TEMP	COOK METHOD	SERVING SIZE	ALLERGENS
325.0 °F	145 °F	Bake	3 Oz	□Contains: Pork & Products

NUTRIENTS PER SERVING										
CALORIES	CARBOHYDRATES	PROTEIN	TOTAL FAT	CALCIUM	SODIUM					
100 kcal	4 g	13 g	3 g	0 mg	607 mg					

	INGREDIENTS	SERVINGS 25	SERVINGS 50	SERVINGS 75	SERVINGS 100	PREPARATION STEP
1						*WASH HANDS before beginning preparation & SANITIZE surfaces & equipment.
2						Prepare product as per package instructions.
3						Portion according to serving size.
4						CPP-Cook to internal temp of 145F/63C held for 15 sec.
5						CCP Maintain: Product held at >135F/57C Temperature should be taken every 2 hours during holding. *Maintaining at the proper temperature will present no food safety issue; long hot holding times can affect food quality.
6				_		Discard unused product.





Potato Sweet Mashed f/Cnd	(Mashed Sweet Potatoes)
---------------------------	-------------------------

COOK TEMP	COOK METHOD	SERVING SIZE	ALLERGENS
350.0 °F	Bake	1/2 Cup	□Contains: Cinnamon, AllergenSoy, Potatoes, Potatoes, Sweet, AllergenMilk

NUTRIENTS PER SERVING										
CALORIES	CARBOHYDRATES	PROTEIN	TOTAL FAT	CALCIUM	SODIUM					
200 kcal	44 g	2 g	2 g	40 mg	70 mg					

	INGREDIENTS	SERVINGS 25	SERVINGS 50	SERVINGS 75	SERVINGS 100	INGREDIENT PREP	PREPARATION STEP
1	Potato, Sweet Syrup Cnd	1.5 no. 10 can	3 no. 10 can	4.5 no. 10 can	6 no. 10 can	Drained	WASH HANDS before beginning preparation. SANITIZE surfaces & equipment. Drain 1/2 of liquid from Potatoes and place Potatoes in mixer bowl. Add Margarine, Brown Sugar and Cinnamon to potatoes.
	Sugar, Brown Light	1/2 Cup	1 Cup	1 1/2 Cup	2 Cup		Mash using whip attachment at low speed until there are no lumps.
2	Margarine, Solids	1/4 Cup	1/2 Cup	3/4 Cup	1 Cup	Melted	
	Cinnamon, Ground	1/2 tsp	1 tsp	1 1/2 tsp	2 tsp		
3							Arrange mashed Potatoes in 12x20x2 pan(s). Steam to internal temperature of >140F.
4							CCP Cool: Product must reach 140F to 70F within 2 hrs and 70F to 40F within 4 hrs.
5							CCP Reheat: To internal temp of >165F for at least 15 sec within 1 hr - one time only.





Potato Sweet Mashed f/Cnd (Mashed Sweet Potatoes)

	INGREDIENTS	SERVINGS 25	SERVINGS 50	SERVINGS 75	SERVINGS 100	INGREDIENT PREP	PREPARATION STEP
6							NOTES: 8 lbs fresh =1#10 can Sweet Potatoes = 3 qts canned.
7							Cook Time: 50-60 min





Tomato Stewed f/Cnd (Stewed Tomatoes)

COOK TIME	K TIME COOK TEMP COOK METHOD		SERVING SIZE	ALLERGENS	
20 Min	0.0 °F	Saute	1/2 Cup	□Contains: Tomato, Peppers Bell, Onion, Corn, Celery	

NUTRIENTS PER SERVING										
CALORIES	CARBOHYDRATES	PROTEIN	TOTAL FAT	CALCIUM	SODIUM					
45 kcal	11 g	2 g	0 g	50 mg	280 mg					

	INGREDIENTS	SERVINGS 25	SERVINGS 50	SERVINGS 75	SERVINGS 100	INGREDIENT PREP	PREPARATION STEP
	Onion, Yellow	3/4 Cup	1 2/3 Cup	2 1/2 Cup	3 1/3 Cup	Diced	WASH HANDS before beginning preparation & SANITIZE surfaces &
1	Celery, Fresh	3/4 Cup	1 2/3 Cup	2 1/2 Cup	3 1/3 Cup	Diced	equipment.
	Pepper, Green Fresh	3/4 Cup	1 2/3 Cup	2 1/2 Cup	3 1/3 Cup	Diced	
	Cornstarch	1/3 Cup	2/3 Cup	1.0 Cup	1 1/4 Cup		Saute Vegetables until tender.
2	Tomato, Diced Cnd	1 no. 10 can	2 no. 10 can	3 no. 10 can	4 no. 10 can		
2	Sugar, Granulated Bulk	2 Tbsp	1/4 Cup	1/3 Cup	1/2 Cup		
	Pepper, Black Ground	3/4 tsp	1 3/4 tsp	2 1/2 tsp	1 Tbsp		

Dakota | Health & Human Services



Tomato Stewed f/Cnd (Stewed Tomatoes)

	INGREDIENTS	SERVINGS 25	SERVINGS 50	SERVINGS 75	SERVINGS 100	INGREDIENT PREP	PREPARATION STEP
3							Add cornstarch to small amount of juice from tomatoes; make paste. Combine tomatoes with seasonings and heat to boiling. Add cornstarch paste; stirring constantly cook until thick and clear.
4							CCP Maintain: Product held at >135F/57C Temperature should be taken every 2 hours during holding. *Maintaining at the proper temperature will present no food safety issue; long hot holding times can affect food quality.
5							CCP Cool: Product must reach 135F/57C to 70F/21C within 2 hrs and 70F/21C to 40F/4C within 4 hrs.
6							CCP Reheat: To internal temperature of 165F/74C held for at least 15 seconds.

Banana Whole Fresh (Banana)



SERVING SIZE	ALLERGENS		
1 each	□Contains: Bananas		

NUTRIENTS PER SERVING							
CALORIES	CARBOHYDRATES	PROTEIN	TOTAL FAT	CALCIUM	SODIUM		
100 kcal	26 g	2 g	0 g	10 mg	5 mg		

IN	GREDIENTS	SERVINGS 25	SERVINGS 50	SERVINGS 75	SERVINGS 100	PREPARATION STEP
1						WASH HANDS before beginning preparation & SANITIZE surfaces & equipment.
2						Portion according to serving size.
3						Discard unused product.

Banana Whole Fresh (Banana	1)	
----------------------------	----	--

Milk 1% 8 flz PC (1% Milk)



SERVING SIZE	ALLERGENS
8 fl. oz	□Contains: AllergenMilk

	NUTRIENTS PER SERVING								
CALORIES	CARBOHYDRATES	PROTEIN	TOTAL FAT	CALCIUM	SODIUM				
100 kcal	13 g	9 g	2.5 g	350 mg	110 mg				

	INGREDIENTS	SERVINGS 25	SERVINGS 50	SERVINGS 75	SERVINGS 100	PREPARATION STEP
1						WASH HANDS before beginning preparation & SANITIZE surfaces & equipment.
2						Portion according to serving size.
3						CCP Maintain <40F/4C.
4						Discard unused product.





Lettuce Tomato Tossed Salad f/Mix (Lettuce & Tomato Salad)

COOK METHOD	SERVING SIZE	ALLERGENS		
Chill	1 Cup	□Contains: Tomato		

	NUTRIENTS PER SERVING												
CALORIES	CALORIES CARBOHYDRATES PROTEIN TOTAL FAT CALCIUM SODIUM												
15 kcal	4 g	1 g	0 g	20 mg	10 mg								

	INGREDIENTS	SERVINGS 25	SERVINGS 50	SERVINGS 75	SERVINGS 100	INGREDIENT PREP	PREPARATION STEP
1						WASH HANDS before beginning preparation & SANITIZE surfaces & equipment.	
2						WASH ALL PRODUCE under cool, running water. Drain well.	
3	Tomato, Fresh	3.13 each	6.25 each	9.38 each	12.5 each	Diced	Remove stem end of tomato and dice. Chill until ready to serve.
4	Lettuce Mix, Salad	4 lb 11 Oz	9 lb 6 Oz	14 lb 1 Oz	18 lb 12 Oz		Portion 1 cup lettuce into each individual serving bowl. Sprinkle 1 Tablespoon tomatoes over each salad. Serve desired dressing separately.
5					_		CCP Maintain <40F/4C; discard unused product.

Ravioli Cheese w/Sauce f/RTC (Cheese Ravioli & Sauce)



COOK TIME	COOK TEMP	COOK-END TEMP	COOK METHOD	SERVING SIZE	ALLERGENS
20 Min	325.0 °F	145 °F	Cook	1 Cup	□Contains: Onion, Carrots, Tomato, AllergenMilk, AllergenWheat, AllergenSoy, Garlic

NUTRIENTS PER SERVING											
CALORIES	CALORIES CARBOHYDRATES PROTEIN TOTAL FAT CALCIUM SODIUM										
490 kcal	70 g	23 g	14 g	400 mg	1000 mg						

	INGREDIENTS	SERVINGS 25	SERVINGS 50	SERVINGS 75	SERVINGS 100	INGREDIENT PREP	PREPARATION STEP
	Onion, Yellow	1/2 Cup	1.0 Cup	1 1/3 Cup	1 3/4 Cup	Minced	WASH HANDS before beginning preparation & SANITIZE surfaces & equipment.
	Carrot, Fresh	1/3 Cup	3/4 Cup	1 1/8 Cup	1 1/2 Cup	Minced	
	Oil, Vegetable	1 Tbsp	2 Tbsp	3 Tbsp	1/4 Cup		
	Pepper, Black Ground	1/2 tsp	1 tsp	1 1/2 tsp	2 tsp		
Ga	Garlic, Powder	1/4 tsp	1/2 tsp	1/2 tsp	3/4 tsp		
	Tomato, Diced Cnd	1 Qt	2 Qt	3 Qt	1 Gal		
	Sauce, Marinara	1 1/2 Qt	3 Qt	1 Gal 1 Cup	1 Gal 3 Cup		
2 Ravio	Water, Tap	1 Gal 2 Cup	2 Gal 5 Cup	4 Gal 1 Cup	5 Gal 3 Cup		Prepare Sauce: Saute onions and carrots in oil until the onions are soft. Add pepper, garlic tomatoes and marinara sauce; cook uncovered, for 20 min stirring often.
	Ravioli, Cheese No Sauce Frz	7 lb 3 Oz	14 lb 6 Oz	21 lb 9 Oz	28 lb 12 Oz		

Dakota Be Legendary. Health & Human Services

CCP -- Cool: Product must reach 135F/57C to 70F/21C within 2 hrs and 70F/21C to 40F/4C

CCP -- Reheat: To internal temperature of 165F/74C held for at least 15 seconds.

Ravioli Cheese w/Sauce f/RTC (Cheese Ravioli & Sauce)

INGREDIENTS	SERVINGS 25	SERVINGS 50	SERVINGS 75	SERVINGS 100	INGREDIENT PREP	PREPARATION STEP
Cheese, Mozzarella Shredded	14 Oz	1 lb 12 Oz	2 lb 10 Oz	3 lb 8 Oz		Bring water to a boil. Drop in frozen pasta and cook until done, about 8 min. DO NOT OVERCOOK.
						Drain water from cooked ravioli. Put ravioli in shallow baking dish. Pour sauce over pasta. Grate cheese over cauce in baking dish.
						Bake until cheese melts; about 15-20 min.
						For Milk & Cheese or non-hazardous items: Cook to internal temp of 145F/62C held for 15 sec.
						CCP Maintain: Product held at >135F/57C Temperature should be taken every 2 hours during holding. *Maintaining at the proper temperature will present no food safety issue; long hot holding times can affect food quality.

within 4 hrs.

Dakota



Spinach w/Garlic Butter (Spinach with Garlic Butter)

COOK TEMP	COOK METHOD	SERVING UTENSIL	SERVING SIZE	ALLERGENS
350.0 °F	Cook	Slotted Spoon	1/2 Cup	□Contains: AllergenMilk, Garlic, Spinach

	NUTRIENTS PER SERVING											
CALORIES	CALORIES CARBOHYDRATES PROTEIN TOTAL FAT CALCIUM SODIUM											
45 kcal	4 g	3 g	3.5 g	100 mg	125 mg							

	INGREDIENTS	SERVINGS 25	SERVINGS 50	SERVINGS 75	SERVINGS 100	INGREDIENT PREP	PREPARATION STEP
1	Spread Garlic Butter	3 Oz	6 Oz	9 Oz	12 Oz	Prepared	WASH HANDS before beginning preparation & SANITIZE surfaces & equipment.
	Spinach, Fresh	4 lb 8 Oz	9 lb	13 lb 8 Oz	18 lb	Trimmed	
	Salt, Iodized	1/2 tsp	3/4 tsp	1 1/8 tsp	1 1/2 tsp		Prepare Garlic Butter per separate recipe. Blanch Spinach in hot Water for 2 minutes. Drain and place in ice water bath immediately to cool. Drain thoroughly; squeeze out any remaining liquid.
2	Pepper, Black Ground	1/2 tsp	3/4 tsp	1 1/8 tsp	1 1/2 tsp		
3							Place Spinach in pan(s). Sprinkle with Salt and Pepper. Dot with Garlic Butter. Cover and Bake at 350F for 10-15 minutes.
4							CCP Maintain: Product held at >135F/57C Temperature should be taken every 2 hours during holding. *Maintaining at the proper temperature will present no food safety issue; long hot holding times can affect food quality.





Spinach w/Garlic Butter (Spinach with Garlic Butter)

INGREDIEN	TS SERVINGS 25	SERVINGS 50	SERVINGS 75	SERVINGS 100	INGREDIENT PREP	PREPARATION STEP	
5						CCP Cool: Product must reach 135F/57C to 70F/21C within 2 hrs and 70F/21C to 40F/4C within 4 hrs.	
6						CCP Reheat: To internal temperature of 165F/74C held for at least 15 seconds.	

Spread Garlic Butter (Garlic Butter Spread)



COOK METHOD	SERVING SIZE	ALLERGENS
Mix & Chill	1 Oz	□Contains: AllergenMilk, Garlic

NUTRIENTS PER SERVING												
CALORIES	CALORIES CARBOHYDRATES PROTEIN TOTAL FAT CALCIUM SODIUM											
220 kcal	0 g	0 g	25 g	20 mg	200 mg							

	INGREDIENTS	SERVINGS 25	SERVINGS 50	SERVINGS 75	SERVINGS 100	INGREDIENT PREP	PREPARATION STEP
1							WASH HANDS before beginning preparation & SANITIZE surfaces & equipment.
2	Butter, Unsalted Bulk	1 lb 11 Oz	3 lb 5 Oz	5 lb	6 lb 11 Oz		Blend Butter with a mixer 10 minutes until light and fluffy.
	Garlic, Whole Fresh	2 Tbsp 2 tsp	1/3 Cup	1/2 Cup	2/3 Cup	Minced	Add Garlic and blend for 1 minute. Add Thyme and blend for 1 minute. Add Parsley and blend for 5 minutes until mixed thoroughly.
3	Thyme, Ground	1 1/4 tsp	3 tsp	1 Tbsp 1 tsp	1 Tbsp 2 tsp		
	Parsley, Fresh	1 Tbsp 1 tsp	2 Tbsp 2 tsp	1/4 Cup	1/3 Cup	Minced	
4							CCP Maintain <40F/4C; discard unused product.

Dakota



Peaches Spiced Slices Hot Cold f/Cnd (Spiced Peaches)

COOK METHOD	SERVING SIZE 1/2 Cup	ALLERGENS
Boil	1/2 Cup	□Contains: Corn, Cinnamon, AllergenSoy, AllergenMilk, Peach

		NUTRIENTS PER SERVIN	IG		
CALORIES	CARBOHYDRATES	PROTEIN	TOTAL FAT	CALCIUM SODIUM	
130 kcal	31 g	1 g	1 g	10 mg	15 mg

	INGREDIENTS	SERVINGS 25	SERVINGS 50	SERVINGS 75	SERVINGS 100	PREPARATION STEP				
1						WASH HANDS before beginning preparation & SANITIZE surfaces & equipment.				
2	Peaches, Sliced JcPk	3 Qt	1 Gal 3 Cup	2 Gal 2 Cup	3 Gal	Drain fruit and reserve liquid. Measure drained liquid and water to make 2 quarts of liquid per 50 servings. Bring 3/4 of the total liquid to boiling point.				
3	Cornstarch	1.0 Cup	1 3/4 Cup	2 2/3 Cup	3 1/2 Cup	Mix remaining 1/4 of liquid with cornstarch and add gradually to hot liquid, while stirring with a wire whip. Cook until thick and clear.				
	Cinnamon, Ground	1 1/2 tsp	1 Tbsp	1 Tbsp 2 tsp	2 Tbsp	While still hot, add sugar, margarine and spices. Mix thoroughly and bring to boiling point.				
	Cloves, Ground	1/2 tsp	1 tsp	1 1/2 tsp	2 tsp					
4	Sugar, Granulated Bulk	1 1/2 Cup	3 Cup	1 1/8 Qt	1 1/2 Qt					
	Margarine, Solids	1 Oz	2 Oz	3 Oz	4 Oz					
	Nutmeg, Ground	1 tsp	2 tsp	1 Tbsp	1 Tbsp 1 tsp					



Peaches Spiced Slices Hot Cold f/Cnd (Spiced Peaches)

	INGREDIENTS	SERVINGS 25	SERVINGS 50	SERVINGS 75	SERVINGS 100	PREPARATION STEP
5						Carefully add drained fruit and mix carefully to avoid breaking or mashing fruit.
6						Serve warm
7						CCP Maintain: Product held at >135F/57C Temperature should be taken every 2 hours during holding. *Maintaining at the proper temperature will present no food safety issue; long hot holding times can affect food quality.
8						Discard unused product.
9						Note: If serving cold: Quick-chill after Step 5 and chill until served.

Milk 1% 8 flz PC (1% Milk)



SERVING SIZE	ALLERGENS
8 fl. oz	□Contains: AllergenMilk

	NUTRIENTS PER SERVING						
CALORIES	CARBOHYDRATES	PROTEIN	TOTAL FAT	CALCIUM	SODIUM		
100 kcal	13 g	9 g	2.5 g	350 mg	110 mg		

	INGREDIENTS	SERVINGS 25	SERVINGS 50	SERVINGS 75	SERVINGS 100	PREPARATION STEP
1						WASH HANDS before beginning preparation & SANITIZE surfaces & equipment.
2						Portion according to serving size.
3						CCP Maintain <40F/4C.
4	_					Discard unused product.

Meatballs Swedish w/Sauce (Swedish Meatballs)





COOK TIME	COOK TEMP	COOK-END TEMP	COOK METHOD	SERVING SIZE	ALLERGENS
60 Min	325.0 °F	160 °F	Bake	3 each	□Contains: Potatoes, AllergenWheat, Beef, Onion, Garlic, AllergenMilk

		NUTRIENTS PER SERVI	ING		
CALORIES	CARBOHYDRATES	PROTEIN	TOTAL FAT	CALCIUM	SODIUM
290 kcal	17 g	18 g	17 g	125 mg	350 mg

	INGREDIENTS	SERVINGS 25	SERVINGS 50	SERVINGS 75	SERVINGS 100	INGREDIENT PREP	PREPARATION STEP
1							WASH HANDS before beginning preparation & SANITIZE surfaces & equipment.
2	Bread White	1 lb	2 lb	3 lb	4 lb		Soak bread in milk for 1 hr.
2	Milk, 2% Bulk	2 Cup	1 Qt	1 1/2 Qt	2 Qt		
	Beef, Ground 80-85/20-15 Raw	6 lb	12 lb	18 lb	24 lb		Combine meat, potatoes, onion and seasonings in mixer bowl. Refrigerate until ready to cook.
3	Potato, Russet/Baking Fresh	8 Oz	1 lb	1 lb 8 Oz	2 lb	Grated Fine	
	Onion, Yellow	1/4 Cup	1/2 Cup	3/4 Cup	1 Cup	Chopped Fine	
	Garlic, Powder	3/4 tsp	1 1/2 tsp	2 1/4 tsp	1 Tbsp		
4							Make Meatballs: Add bread to meat mixture. Mix to blend, do not overmix. Working 1/4 cup at a time, shape meat-bread mixture into balls. Place on baking pan(s) in a single layer. Bake 400F/204C to brown. Transfer to steamtable pans, reserving drippings.

04 May 2023 | 6:12 PM Page 50 of 85

Dakota | Health & Human Services

Meatballs Swedish w/Sauce (Swedish Meatballs)

	INGREDIENTS	SERVINGS 25	SERVINGS 50	SERVINGS 75	SERVINGS 100	INGREDIENT PREP	PREPARATION STEP
	Salt, Iodized	2.0 tsp	1 Tbsp 1 tsp	1 Tbsp 3 tsp	2 Tbsp 2 tsp		Gravy: Whisk flour into meat drippings and blend. Add salt and pepper. Add milk gradually, stirring constantly. Cook until smooth and thickened.
5	Pepper, Black Ground	1 tsp	2 tsp	1 Tbsp	1 Tbsp 1 tsp		
	Flour, All Purpose	3/4 Cup	1 1/2 Cup	2 1/4 Cup	3 Cup		
	Milk, 2% Bulk	1 Qt	2 Qt	3 Qt	1 Gal		
6							Pour gravy over meatballs. Bake at 325F/162C, approximately 1 hr.
7							For Ground Meat (Beef, Pork, Veal, Lamb) and Meat Mixtures: Cook to internal temp of 160F/71C held for 3 minutes.
8							CCP Maintain: Product held at >135F/57C Temperature should be taken every 2 hours during holding. *Maintaining at the proper temperature will present no food safety issue; long hot holding times can affect food quality.
9							CCP Cool: Product must reach 135F/57C to 70F/21C within 2 hrs and 70F/21C to 40F/4C within 4 hrs.
10							CCP Reheat: To internal temperature of 165F/74C held for at least 15 seconds.

Noodles Parslied (Parslied Noodles)





СООК ТЕМР	COOK METHOD	SERVING SIZE	ALLERGENS
0.0 °F	Boil	1/2 Cup	□Contains: AllergenWheat, AllergenEggs, AllergenSoy, AllergenMilk

NUTRIENTS PER SERVING						
CALORIES	CARBOHYDRATES	PROTEIN	TOTAL FAT	CALCIUM	SODIUM	
120 kcal	20 g	4 g	3 g	20 mg	125 mg	

	INGREDIENTS	SERVINGS 25	SERVINGS 50	SERVINGS 75	SERVINGS 100	INGREDIENT PREP	PREPARATION STEP
	Noodles, Egg Dry	1 lb 8 Oz	3 lb	4 lb 8 Oz	6 lb		WASH HANDS before beginning preparation & SANITIZE surfaces & equipment.
1	Water, Tap	1 Gal 3 Cup	3 Gal	4 Gal 3 Cup	6 Gal	osp 1	
	Salt, Iodized	1 tsp	2 tsp	1 Tbsp	1 Tbsp 1 tsp		
0	Margarine, Solids	1/4 Cup	1/2 Cup	3/4 Cup	3/4 Cup Merted -	Bring water to a boil.	
2	Parsley, Dried	1/4 Cup	1/2 Cup	3/4 Cup			
3							Add pasta gradually while stirring. Reheat to boiling temp. Cook uncovered at a fast boil until tender, about 10 min. Test for doneness. Noodles should still be firm to the bite. Stir occasionally to help prevent sticking. Drain.
4							Stir in margarine and seasonings.

Health & Human Services



	INGREDIENTS	SERVINGS 25	SERVINGS 50	SERVINGS 75	SERVINGS 100	INGREDIENT PREP	PREPARATION STEP
5							CCP Maintain: Product held at >135F/57C Temperature should be taken every 2 hours during holding. *Maintaining at the proper temperature will present no food safety issue; long hot holding times can affect food quality.
6							CCP Cool: Product must reach 135F/57C to 70F/21C within 2 hrs and 70F/21C to 40F/4C within 4 hrs.
7							CCP Reheat: To internal temperature of 165F/74C held for at least 15 seconds.

Noodles Parslied (Parslied Noodles)

Carrot Dilled f/Frz Bias (Seasoned Carrots)



COOK METHOD	SERVING SIZE	ALLERGENS	
Steam	1/2 Cup	□Contains: AllergenMilk, Carrots, AllergenSoy	

		NUTRIENTS PER SERV	/ING		
CALORIES	CARBOHYDRATES	PROTEIN	TOTAL FAT	CALCIUM	SODIUM
50 kcal	8 g	1 g	2.5 g	40 mg	70 mg

	INGREDIENTS	SERVINGS 25	SERVINGS 50	SERVINGS 75	SERVINGS 100	INGREDIENT PREP	PREPARATION STEP
1							WASH HANDS before beginning preparation & SANITIZE surfaces & equipment.
	Carrot, Bias Cut Orange Frz	5 lb	10 lb	15 lb	20 lb		Steam or boil vegetables until tender. Add seasoning and mix well.
2	Margarine, Solids	1/4 Cup	1/2 Cup	3/4 Cup	1 Cup	ıp	
	Dill, Weed Dried	1 tsp	2 tsp	1 Tbsp	1 Tbsp 1 tsp	Crushed	
3							CCP Maintain: Product held at >135F/57C Temperature should be taken every 2 hours during holding. *Maintaining at the proper temperature will present no food safety issue; long hot holding times can affect food quality.
4							CCP Cool: Product must reach 135F/57C to 70F/21C within 2 hrs and 70F/21C to 40F/4C within 4 hrs.
5							CCP Reheat: To internal temperature of 165F/74C held for at least 15 seconds.

Apple Scalloped Hmd f/Frz (Scalloped Apples)



COOK METHOD	SERVING SIZE	ALLERGENS
Cook	1/2 Cup	□Contains: Cinnamon, AllergenMilk, Apples, AllergenSoy

NUTRIENTS PER SERVING										
CALORIES	CARBOHYDRATES	PROTEIN	TOTAL FAT	CALCIUM	SODIUM					
90 kcal	15 g	0 g	4 g	10 mg	60 mg					

	INGREDIENTS	SERVINGS 25	SERVINGS 50	SERVINGS 75	SERVINGS 100	PREPARATION STEP
1						WASH HANDS before beginning preparation & SANITIZE surfaces & equipment.
	Salt, lodized	1/4 tsp	1/2 tsp	3/4 tsp	1 tsp	Combine undrained fruit and seasonings. Cook off 3/4 Liquid and apples until tenser or minimum internal temp of >135F/57C held for 15sec.
	Cinnamon, Ground	1 1/2 tsp	1 Tbsp	1 Tbsp 2 tsp	2 Tbsp	temp of 2 1331/37 c neid for 133cc.
2	Margarine, Solids	1/2 Cup	1 Cup	1 1/2 Cup	2 Cup	
	Apple Slices, Frz	3 1/2 Qt	1 Gal 5 Cup	2 Gal 4 Cup	3 Gal 3 Cup	
	Sugar, Granulated Bulk	3/4 Cup	1 1/2 Cup	2 1/4 Cup	3 Cup	
3						CCP Maintain: Product held at >135F/57C Temperature should be taken every 2 hours during holding. *Maintaining at the proper temperature will present no food safety issue; long hot holding times can affect food quality.





Apple Scalloped Hmd f/Frz (Scalloped Apples)

	INGREDIENTS	SERVINGS 25	SERVINGS 50	SERVINGS 75	SERVINGS 100	PREPARATION STEP
4	1					Optional: To serve cool, maintain <40F/4C.
į	5					NOTES: Can add thin slices of lemon. Peaches/pears may be substituted for apples.

Milk 1% 8 flz PC (1% Milk)



SERVING SIZE	ALLERGENS
8 fl. oz	□Contains: AllergenMilk

	NUTRIENTS PER SERVING									
CALORIES	CARBOHYDRATES	PROTEIN	TOTAL FAT	CALCIUM	SODIUM					
100 kcal	13 g	9 g	2.5 g	350 mg	110 mg					

	INGREDIENTS	SERVINGS 25	SERVINGS 50	SERVINGS 75	SERVINGS 100	PREPARATION STEP
1						WASH HANDS before beginning preparation & SANITIZE surfaces & equipment.
2						Portion according to serving size.
3						CCP Maintain <40F/4C.
4						Discard unused product.

Dakota | Health & Human Services



Beef Kabobs Marinated (Marinated Beef Kabob)

COOK	COOK	SERVING	ALLERGENS
TEMP	METHOD	SIZE	
350.0 °F	Bake	1 each	□Contains: Beef, AllergenWheat, AllergenSoy, Peppers Bell, Tomato, Onion, Citrus, Garlic, Lemon, Mustard, Mushroom, AllergenFish, AllergenSulphites

NUTRIENTS PER SERVING									
CALORIES	CARBOHYDRATES	PROTEIN	TOTAL FAT	CALCIUM	SODIUM				
250 kcal	7 g	21 g	16 g	40 mg	470 mg				

	INGREDIENTS	SERVINGS 25	SERVINGS 50	SERVINGS 75	SERVINGS 100	INGREDIENT PREP	PREPARATION STEP
4	Marinade Beef	1 Qt	2 Qt	3 Qt	1 Gal		WASH HANDS before beginning preparation & SANITIZE surfaces & equipment. Prepare Meat Marinade per separate recipe. Pour 3/4 of the Marinade over Beef Cubes. Refrigerate at <40F/4C overnight. Drain. Soak skewers in Water overnight if wooden skewers
1	Beef, Steak Sirloin 6z	5 lb 12 Oz	11 lb 8 Oz	17 lb 4 Oz	23 lb	Cubed	are used.
	Pepper, Green Fresh	13 Oz	1 lb 10 Oz	2 lb 7 Oz	3 lb 4 Oz	Cut 3/4" Pieces	Wash & trim Vegetables, as appropriate. Place ingredients on each skewer in the following order: Green Pepper, Beef Cube, Onion Wedge, Green Pepper, Beef Cube, Onion Wedge, Mushroom, Beef Cube, and end with a Cherry Tomato.
	Onion, Yellow	1 lb 8 Oz	3 lb	4 lb 8 Oz	6 lb	Cut into Wedges	Mushroom, Beer Cube, and end with a Cherry Tomato.
2	Mushrooms, Fresh	12 Oz	1 lb 8 Oz	2 lb 4 Oz	3 lb		
	Tomato, Cherry Fresh	1 lb	2 lb	3 lb	4 lb		





Beef Kabobs Marinated (Marinated Beef Kabob)

	INGREDIENTS	SERVINGS 25	SERVINGS 50	SERVINGS 75	SERVINGS 100	INGREDIENT PREP	PREPARATION STEP
3							Brush Kabobs with reserved Marinade. Bake to *internal temperature of >145F/63C held for at least 15 seconds.
4							CCP Maintain >140F/60C. Temperature should be taken every 2 hours during holding. *Maintaining at the proper temperature will present no food safety issue; long hot holding times can affect food quality. Refer to local or regional public health regulations for specific times. CCP Cool: Product must reach 140F/60C to 70F/21C within 2 hrs and 70F/21C to 40F/4C within 4 hrs. CCP Reheat: To internal temp of 165F/74C held 15 sec within 2 hrs - one time only.
5							Cook Time: 15-20 min

Marinade Beef (Beef Marinade)





соок метнор	SERVING SIZE	ALLERGENS
Make	1 fl. oz	□Contains: AllergenWheat, AllergenSoy, Citrus, Garlic, Lemon, Mustard, AllergenSulphites, AllergenFish

NUTRIENTS PER SERVING										
CALORIES	CARBOHYDRATES	PROTEIN	TOTAL FAT	CALCIUM	SODIUM					
90 kcal	2 g	1 g	9 g	10 mg	330 mg					

INGREDIENTS	SERVINGS 25	SERVINGS 50	SERVINGS 75	SERVINGS 100	PREPARATION STEP
Sauce, Soy Bulk LS	1/2 Cup	1 Cup	1 1/2 Cup	2 Cup	WASH HANDS before beginning preparat
Oil, Vegetable	1.0 Cup	2 1/8 Cup	3 1/4 Cup	1 1/8 Qt	
Wine, Burgundy	3 Tbsp	1/3 Cup	1/2 Cup	3/4 Cup	
Sauce, Worcestershire	3 Tbsp	1/3 Cup	1/2 Cup	3/4 Cup	
Mustard, Powder	1 1/2 tsp	1 Tbsp	1 Tbsp 2 tsp	2 Tbsp	
Salt, lodized	1 1/8 tsp	2 1/4 tsp	1 Tbsp	1 Tbsp 2 tsp	
Pepper, Black Ground	1/2 tsp	3/4 tsp	1 1/8 tsp	1 1/2 tsp	
Parsley, Dried	1 Tbsp	2 Tbsp	3 Tbsp 1 tsp	1/4 Cup	
Vinegar, Wine White	1/4 Cup	1/2 Cup	3/4 Cup	1 Cup	
Water, Tap	1/4 Cup	1/2 Cup	3/4 Cup	1 Cup	
Garlic, Powder	2 Tbsp	1/4 Cup	1/3 Cup	1/2 Cup	
Juice, Lemon RTS	1/2 Cup	1 Cup	1 1/2 Cup	2 Cup	

Health & Human Services



Marinade Beef (Beef Marinade)

	INGREDIENTS	SERVINGS 25	SERVINGS 50	SERVINGS 75	SERVINGS 100	PREPARATION STEP
2						Combine all Ingredients until well blended. CCP- Refrigerate at <40F/4C. Use within 3 days.
3						CCP Maintain <40F/4C; discard unused product.

Health & Human Services



Rice Pilaf Wild f/Rice Blend (Wild Rice Pilaf)

COOK TIME	COOK METHOD	SERVING SIZE	ALLERGENS
35 Min	Simmer	1/2 Cup	□Contains: Peppers Bell, Carrots, Onion, AllergenSoy, AllergenMilk, Rice, Celery

NUTRIENTS PER SERVING										
CALORIES	CARBOHYDRATES	PROTEIN	TOTAL FAT	CALCIUM	SODIUM					
170 kcal	33 g	4 g	2.5 g	40 mg	25 mg					

	INGREDIENTS	SERVINGS 25	SERVINGS 50	SERVINGS 75	SERVINGS 100	INGREDIENT PREP	PREPARATION STEP
1							WASH HANDS before beginning preparation & SANITIZE surfaces & equipment.
	Margarine, Solids	1/4 Cup	1/2 Cup	3/4 Cup	1 Cup		In a large sauce pan, heat margarine until melted. Stir in rice blend and heat until beginning to toast.
2	Rice, Wild & Long Grain Blend	2 lb 2 Oz	4 lb 4 Oz	6 lb 6 Oz	8 lb 8 Oz		
	Onion, Yellow	4 Oz	7.5 Oz	11.5 Oz	15 Oz	Diced	Add onion, celery, and carrot. Saute over medium-low heat until onion is translucent. Stir frequently to avoid burning rice.
3	Celery, Fresh	4 Oz	7.5 Oz	11.5 Oz	15 Oz	Diced	
	Carrot, Fresh	4 Oz	7.5 Oz	11.5 Oz	15 Oz	Diced	
4	Water, Tap	1 1/2 Qt	2 3/4 Qt	1 Gal	1 Gal 2 Cup		Add enough water to cook rice according to package instructions. Simmer rice for 25-30 min or until rice is tender and liquid is absorbed. CCP Cook to *internal temp of 145F/62C held for 15 sec. Add more water if necessary to cook rice until tender.
5	Pepper, Red Fresh	4 Oz	7.5 Oz	11.5 Oz	15 Oz	Diced	Stir in peppers and parsley.





Rice Pilaf Wild f/Rice Blend (Wild Rice Pilaf)

	INGREDIENTS	SERVINGS 25	SERVINGS 50	SERVINGS 75	SERVINGS 100	INGREDIENT PREP	PREPARATION STEP
	Parsley, Fresh	1.0 Cup	1 3/4 Cup	2 2/3 Cup	3 1/2 Cup	Chopped	
6							CCP - Maintain >135F/57C for only 4 hrs.
7							CCP - Cool: Product must reach 135F to 70F within 2 hrs and 70F to 40F within 4 hrs.
8							CCP - Reheat: To internal temp of 165F held 15 sec within 1 hr - one time only.

Vegetable Mix Broccoli Normandy f/Frz (Broccoli Normandy)





COOK METHOD	SERVING SIZE	ALLERGENS
Steam	1/2 Cup	□Contains: Carrots, AllergenSoy, Broccoli, Cauliflower, AllergenMilk

NUTRIENTS PER SERVING										
CALORIES	CARBOHYDRATES	PROTEIN	TOTAL FAT	CALCIUM	SODIUM					
50 kcal	7 g	3 g	2 g	40 mg	55 mg					

	INGREDIENTS	SERVINGS 25	SERVINGS 50	SERVINGS 75	SERVINGS 100	PREPARATION STEP
	Vegetable Mix, Broc Normandy Frz	5 lb	10 lb	15 lb	20 lb	WASH HANDS before beginning preparation & SANITIZE surfaces & equipment.
1	Margarine, Solids	1/4 Cup	1/2 Cup	3/4 Cup	1 Cup	
	Paprika	1 tsp	2 tsp	1 Tbsp	1 Tbsp 1 tsp	
2						Steam or boil Vegetables until tender. Add Seasoning and mix well.
3						CCP Maintain: Product held at >135F/57C Temperature should be taken every 2 hours during holding. *Maintaining at the proper temperature will present no food safety issue; long hot holding times can affect food quality.
4						CCP Cool: Product must reach 135F/57C to 70F/21C within 2 hrs and 70F/21C to 40F/4C within 4 hrs.
5						CCP Reheat: To internal temperature of 165F/74C held for at least 15 seconds.

Orange Pineapple & Banana (Oranges, Pineapples & Bananas)





COOK METHOD	SERVING SIZE	ALLERGENS
Chill	1/2 Cup	□Contains: Pineapple, Citrus, Bananas, Orange

NUTRIENTS PER SERVING										
CALORIES	CARBOHYDRATES	PROTEIN	TOTAL FAT	CALCIUM	SODIUM					
70 kcal	19 g	1 g	0 g	20 mg	5 mg					

	INGREDIENTS	SERVINGS 25	SERVINGS 50	SERVINGS 75	SERVINGS 100	INGREDIENT PREP	PREPARATION STEP
	Orange, Mandarin JcPk	0.42 no. 10 can	0.83 no. 10 can	1.25 no. 10 can	1.67 no. 10 can		WASH HANDS before beginning preparation. SANITIZE surfaces & equipment.
	Pineapple, Chunks JcPk	1 1/4 Qt	2 1/2 Qt	3 3/4 Qt	1 Gal 2 Cup		Pour undrained Mandarian Oranges into undrained Pineapple. Mix gently. Fold in sliced Bananas. Portion with slotted spoon. Chill <40F.
	Banana Whole Fresh	2 lb 1 Oz	4 lb 3 Oz	6 lb 4 Oz	8 lb 5 Oz	Sliced	Chill NTOL.
2							CCP Keep chilled at 40F.



SERVING SIZE	ALLERGENS
1 each	□Contains: Bananas

NUTRIENTS PER SERVING								
CALORIES	CARBOHYDRATES	PROTEIN	TOTAL FAT	CALCIUM	SODIUM			
100 kcal	26 g	2 g	0 g	10 mg	5 mg			

	INGREDIENTS	SERVINGS 25	SERVINGS 50	SERVINGS 75	SERVINGS 100	PREPARATION STEP
1						WASH HANDS before beginning preparation & SANITIZE surfaces & equipment.
2						Portion according to serving size.
3						Discard unused product.
	•	·				

Milk 1% 8 flz PC (1% Milk)

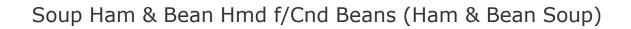


SERVING SIZE	ALLERGENS	
8 fl. oz	□Contains: AllergenMilk	

NUTRIENTS PER SERVING								
CALORIES	CARBOHYDRATES	PROTEIN	TOTAL FAT	CALCIUM	SODIUM			
100 kcal	13 g	9 g	2.5 g	350 mg	110 mg			

	INGREDIENTS	SERVINGS 25	SERVINGS 50	SERVINGS 75	SERVINGS 100	PREPARATION STEP
1						WASH HANDS before beginning preparation & SANITIZE surfaces & equipment.
2						Portion according to serving size.
3						CCP Maintain <40F/4C.
4						Discard unused product.





		rage 09 01
ORTH Oakota Be Legendary.	Health & Human Services	dietary

COOK TEMP	соок метнор	SERVING SIZE	ALLERGENS
0.0 °F	Simmer	6 fl. oz	□Contains: Celery, Pork & Products, Beans/Legumes, Onion

	NUTRIENTS PER SERVING								
CALORIES	CARBOHYDRATES	PROTEIN	TOTAL FAT	CALCIUM	SODIUM				
160 kcal	17 g	15 g	4 g	50 mg	850 mg				

	INGREDIENTS	SERVINGS 25	SERVINGS 50	SERVINGS 75	SERVINGS 100	INGREDIENT PREP	PREPARATION STEP	
1							WASH HANDS before beginning preparation & SANITIZE surfaces & equipment.	
2	Beans, Navy Cnd	0.63 no. 10 can	1.25 no. 10 can	1.88 no. 10 can	2.5 no. 10 can		Preprep: Dice Onions and Celery. Cube Ham in small pieces. Combine all ingredients and simmer 50-80 min to *internal temp >16	
	Water, Tap	2 1/2 Qt	1 Gal 2 Cup	1 Gal 5 Cup	2 Gal 3 Cup		13 Sec.	
3	Ham, Buffet Flat Bnls	2 lb 8 Oz	5 lb	7 lb 8 Oz	10 lb	Cubed	Cube cooked Ham. Add to above.	
	Onion, Yellow	1/4 Cup	1/2 Cup	3/4 Cup	1 Cup	Diced	Add remaining ingredients to above and simmer for 1-1 1/2 hrs or until	
4	Celery, Fresh	1/2 Cup	1 Cup	1 1/2 Cup	2 Cup	Chopped	Beans are tender.	
	Pepper, Black Ground	1 1/2 tsp	1 Tbsp	1 Tbsp 2 tsp	2 Tbsp			





Soup Ham & Bean Hmd f/Cnd Beans (Ham & Bean Soup)

	INGREDIENTS	SERVINGS 25	SERVINGS 50	SERVINGS 75	SERVINGS 100	INGREDIENT PREP	PREPARATION STEP
5							CCP Maintain: Product held at >135F/57C Temperature should be taken every 2 hours during holding. *Maintaining at the proper temperature will present no food safety issue; long hot holding times can affect food quality.
6							CCP Cool: Product must reach 135F/57C to 70F/21C within 2 hrs and 70F/21C to 40F/4C within 4 hrs.
7							CCP Reheat: To internal temperature of 165F/74C held for at least 15 seconds.



Greens Collard f/Frz (Collard Greens)

COOK METHOD	SERVING SIZE	ALLERGENS
Boil	1/2 Cup	□Contains: AllergenSoy, Celery, Garlic, Onion, Tomato, AllergenMilk, Carrots, Corn

	NUTRIENTS PER SERVING								
CALORIES	CARBOHYDRATES	PROTEIN	TOTAL FAT	CALCIUM	SODIUM				
50 kcal	7 g	3 g	3 g	225 mg	75 mg				

	INGREDIENTS	SERVINGS 25	SERVINGS 50	SERVINGS 75	SERVINGS 100	PREPARATION STEP	
1	Water, Tap	3 1/4 Qt	1 Gal 4 Cup	2 Gal 3 Cup	3 Gal 2 Cup	WASH HANDS before beginning preparation & SANITIZE surfaces & equipment.	
	Greens, Collard Chopped Frz	5 lb 7 Oz	10 lb 13 Oz	16 lb 4 Oz	21 lb 11 Oz	Bring Water to a boil in a large pot.	
	Sugar, Granulated Bulk	1 1/4 tsp	2 3/4 tsp	1 Tbsp 1 tsp	1 Tbsp 2 tsp		
2	Pepper, Black Ground	1/4 tsp	1/2 tsp	3/4 tsp	3/4 tsp		
	Base, Vegetable Paste LS G-F	1 tsp	2 tsp	1 Tbsp	1 Tbsp 1 tsp		
	Margarine, Solids	2.5 Oz	5.5 Oz	8 Oz	10.5 Oz		



Greens Collard f/Frz (Collard Greens)

	INGREDIENTS	SERVINGS 25	SERVINGS 50	SERVINGS 75	SERVINGS 100	PREPARATION STEP
3						Add Collard Greens, Sugar, Pepper, Base and Margarine. SImmer uncovered for 50-60 min or until Greens are very tender. Drain remaining liquid. CCP Maintain >140F for only 4 hrs.
4						CCP Maintain: Product held at >135F/57C Temperature should be taken every 2 hours during holding. *Maintaining at the proper temperature will present no food safety issue; long hot holding times can affect food quality.
5						CCP Cool: Product must reach 135F/57C to 70F/21C within 2 hrs and 70F/21C to 40F/4C within 4 hrs.
6						CCP Reheat: To internal temperature of 165F/74C held for at least 15 seconds.

Crisp Pineapple Hmd (Pineapple Crisp)





СООК ТЕМР	COOK METHOD	SERVING SIZE	ALLERGENS
350.0 °F	Bake	1/2 Cup	□Contains: AllergenWheat, AllergenSoy, Lemon, AllergenMilk, Pineapple, Citrus, Cinnamon

	NUTRIENTS PER SERVING								
CALORIES	CARBOHYDRATES	PROTEIN	TOTAL FAT	CALCIUM	SODIUM				
240 kcal	44 g	2 g	8 g	40 mg	65 mg				

	INGREDIENTS	SERVINGS 25	SERVINGS 50	SERVINGS 75	SERVINGS 100	PREPARATION STEP
1						WASH HANDS before beginning preparation & SANITIZE surfaces & equipment.
	Pineapple, Crushed JcPk	2 1/2 Qt	1 Gal 2 Cup	1 Gal 6 Cup	2 Gal 3 Cup	Mix Cinnamon, Sugar and Lemon Juice with Fruit. Arrange in greased baking pan(s). 8 lb per pan.
2	Cinnamon, Ground	1.0 tsp	2.0 tsp	3.0 tsp	1 Tbsp 1 tsp	
	Sugar, Granulated Bulk	2/3 Cup	1 1/3 Cup	2.0 Cup	2 2/3 Cup	
	Juice, Lemon RTS	2 Tbsp	1/4 Cup	1/3 Cup	1/2 Cup	
3	Margarine, Solids	8 Oz	0 lb 16 Oz	1 lb 7 Oz	1 lb 15 Oz	Cut cold Margarine into Flour until small crumbs develop. Combine remaining ingredients and stir mixture until crumbly.
	Flour, All Purpose	1 1/8 Cup	2 1/3 Cup	3 1/2 Cup	1 1/8 Qt	

Health & Human Services



Crisp Pineapple Hmd (Pineapple Crisp)

INGREDIENTS	SERVINGS 25	SERVINGS 50	SERVINGS 75	SERVINGS 100	PREPARATION STEP
Cereal, Oatmeal Quick	1 1/2 Cup	3 1/8 Cup	1 1/8 Qt	1 1/2 Qt	
Sugar, Brown Light	1 1/2 Cup	3 1/8 Cup	1 1/8 Qt	1 1/2 Qt	
					Spread evenly over Fruit. 2 lb 4 oz per pan.
					Cook Time: 45-50 min.
					CCP Maintain: Product held at >135F/57C Temperature should be taken every 2 hours during holding. *Maintaining at the proper temperature will present no food safety issue; long hot holding times can affect food quality.
					CCP Reheat: To internal temperature of 165F/74C held for at least 15 seconds.
					CCP Cool: Product must reach 135F/57C to 70F/21C within 2 hrs and 70F/21C to 40F/4C within 4 hrs.
					NOTES: Fruit Crisp may be served warm or cold. If served cold maintain <40F. If served hot, maintain >140F.

Cornbread f/Mix (Cornbread)





COOK TIME	COOK TEMP	COOK METHOD	SERVING SIZE	ALLERGENS
16 Min	425.0 °F	Bake	1 (2x3)	□Contains: AllergenWheat, Corn, AllergenSoy, AllergenEggs

		NUTRIENTS PER SERVI	NG		
CALORIES	CARBOHYDRATES	PROTEIN	TOTAL FAT	CALCIUM	SODIUM
120 kcal	20 g	3 g	4 g	20 mg	240 mg

	INGREDIENTS	SERVINGS 25	SERVINGS 50	SERVINGS 75	SERVINGS 100	INGREDIENT PREP	PREPARATION STEP
1							WASH HANDS before beginning preparation & SANITIZE surfaces & equipment.
	Egg, Liquid Frz	1/2 Cup	1.0 Cup	1 1/3 Cup	1 3/4 Cup	Thawed	Prepare product as per package instructions.
2	Water, Tap	2 1/4 Cup	1 1/8 Qt	1 3/4 Qt	2 1/4 Qt		
	Baking Mix, Corn Muffin	1 lb 9 Oz	3 lb 2 Oz	4 lb 11 Oz	6 lb 4 Oz		
3							Mix just until smooth. Spread batter into well-greased baking sheet(s). Bake as directed or until golden brown, approximately 12-18 minutes. Cut into 2x3" squares.
4							CCP Maintain: Product held at >135F/57C Temperature should be taken every 2 hours during holding. *Maintaining at the proper temperature will present no food safety issue; long hot holding times can affect food quality.
5							Discard unused product.

Milk 1% 8 flz PC (1% Milk)



SERVING SIZE	ALLERGENS
8 fl. oz	□Contains: AllergenMilk

		NUTRIENTS PER SERVI	NG		
CALORIES	CARBOHYDRATES	PROTEIN	TOTAL FAT	CALCIUM	SODIUM
100 kcal	13 g	9 g	2.5 g	350 mg	110 mg

	INGREDIENTS	SERVINGS 25	SERVINGS 50	SERVINGS 75	SERVINGS 100	PREPARATION STEP
1						WASH HANDS before beginning preparation & SANITIZE surfaces & equipment.
2						Portion according to serving size.
3						CCP Maintain <40F/4C.
4						Discard unused product.

Meatloaf No Sauce (Meatloaf)





COOK TIME	COOK TEMP	COOK-END TEMP	COOK METHOD	SERVING SIZE	ALLERGENS
90 Min	325.0 °F	160 ° F	Bake	3 Oz	□Contains: Beef, Garlic, AllergenEggs, AllergenWheat, AllergenMilk, Onion

		NUTRIENTS PER SERV	ING		
CALORIES	CARBOHYDRATES	PROTEIN	TOTAL FAT	CALCIUM	SODIUM
240 kcal	5 g	16 g	17 g	75 mg	160 mg

	INGREDIENTS	SERVINGS 25	SERVINGS 50	SERVINGS 75	SERVINGS 100	INGREDIENT PREP	PREPARATION STEP			
1							WASH HANDS before beginning preparation & SANITIZE surfaces & equipment.			
	Onion, Yellow	1/4 Cup	1/2 Cup	3/4 Cup	1 Cup	Chopped Fine	Combine ingredients and mix on low speed until blended. Do not over mix.			
	Bread White	6 slice	12 slice	18 slice	24 slice	Day-Old Cubes	HIIA.			
	Beef, Ground 80-85/20-15 Raw	6 lb	12 lb	18 lb	24 lb					
2	Egg, Liquid Frz	1 Cup	2 Cup	3 Cup	1 Qt					
_	Milk, 2% Bulk	2 Cup	1 Qt	1 1/2 Qt	2 Qt					
	Salt, lodized	1/2 tsp	1 tsp	1 1/2 tsp	2 tsp					
	Pepper, Black Ground	1 tsp 2 tsp 1 Tbsp 1 tsp								
	Garlic, Powder	1 tsp	2 tsp	1 Tbsp	1 Tbsp 1 tsp					

Dakota | Health & Human Services



Meatloaf No Sauce (Meatloaf)

INGREDIENTS	SERVINGS 25	SERVINGS 50	SERVINGS 75	SERVINGS 100	INGREDIENT PREP	PREPARATION STEP
Paprika	1 tsp	2 tsp	1 Tbsp	1 Tbsp 1 tsp		
Parsley, Dried	1/2 tsp	1 tsp	1 1/2 tsp	2 tsp		
}						Press mixture into loaf pans, or form loaves on 18x26" baking sheet 22" long and 4" wide. Chill until ready to cook.
						For Ground Meat (Beef, Pork, Veal, Lamb) and Meat Mixtures: Cook to internal temp of 160F/71C held for 3 minutes.
5						Drain fat. Let stand a few minutes before slicing. Portion into 3 oz pieces.
						CCP Maintain: Product held at >135F/57C Temperature should be taken every 2 hours during holding. *Maintaining at the proper temperature will present no food safety issue; long hot holding times can affect food quality.
,						CCP Cool: Product must reach 135F/57C to 70F/21C within 2 hrs and 70F/21C to 40F/4C within 4 hrs.
3						CCP Reheat: To internal temperature of 165F/74C held for at least 15 seconds.
)						Note: 2 cups frozen egg product = 10 shell eggs.

Potato Mashed f/Inst Granules (Mashed Potatoes)



COOK METHOD	SERVING SIZE	ALLERGENS
Make	1/2 Cup	□Contains: Potatoes, AllergenMilk, AllergenSoy

		NUTRIENTS PER SERVI	NG		
CALORIES	CARBOHYDRATES	PROTEIN	TOTAL FAT	CALCIUM	SODIUM
110 kcal	24 g	3 g	1.5 g	20 mg	125 mg

	INGREDIENTS	SERVINGS 25	SERVINGS 50	SERVINGS 75	SERVINGS 100	INGREDIENT PREP	PREPARATION STEP
1	Water, Tap	1 3/4 Qt	3 1/2 Qt	1 Gal 2 Cup	1 Gal 5 Cup	Boiled	WASH HANDS before beginning preparation. SANITIZE surfaces & equipment. Heat Water to boil.
2	Potato, Mashed Granules Milk Free	1 lb 8 Oz	3 lb	4 lb 8 Oz	6 lb		Add Potato Flakes. Stir constantly using wire whip.
	Margarine, Solids	1.5 Oz	2.5 Oz	4 Oz	5 Oz		Add Seasonings.
3	Salt, Iodized	1 tsp	2 tsp	1 Tbsp	1 Tbsp 1 tsp		
4							CCP Maintain >140F for only 4 hrs.
5							.CCP Cool: Product must reach 140F to 70F within 2 hrs and 70F to 40F within 4 hrs.
6							CCP Reheat: To internal temp of 165F held 15 sec within 1 hr - one time only.

Brussels Sprouts w/Bacon f/Frz (Brussels Sprouts with Bacon)





COOK METHOD	SERVING SIZE	ALLERGENS		
Steam	1/2 Cup	□Contains: Pork & Products		

NUTRIENTS PER SERVING							
CALORIES	CARBOHYDRATES	PROTEIN	TOTAL FAT	CALCIUM	SODIUM		
50 kcal	8 g	4 g	1.5 g	30 mg	45 mg		

	INGREDIENTS	SERVINGS 25	SERVINGS 50	SERVINGS 75	SERVINGS 100	PREPARATION STEP
1						WASH HANDS before beginning preparation & SANITIZE surfaces & equipment.
	Brussels Sprouts, Frz	5 lb	10 lb	15 lb	20 lb	Dice bacon. Add to skillet and cook until bacon is browned.
2	Paprika	1 tsp	2 tsp	1 Tbsp	1 Tbsp 1 tsp	
	Bacon, Pork 18-26 ct	8 Oz	1 lb	1 lb 8 Oz	2 lb	
3						Steam or boil Brussels sprouts until tender; drain. Combine bacon and bacon fat, seasoning and vegetables, toss lightly to distribute.
4						CCP Maintain: Product held at >135F/57C Temperature should be taken every 2 hours during holding. *Maintaining at the proper temperature will present no food safety issue; long hot holding times can affect food quality.
5						CCP Cool: Product must reach 135F/57C to 70F/21C within 2 hrs and 70F/21C to 40F/4C within 4 hrs.
6						CCP Reheat: To internal temperature of 165F/74C held for at least 15 seconds.

Fruit Fresh Fall/Winter (Seasonal Fresh Fruit)



COOK METHOD	SERVING SIZE	ALLERGENS
Mix & Chill	1 Cup	□Contains: Apples, Orange, AllergenSulphites, Bananas, Citrus

NUTRIENTS PER SERVING							
CALORIES	CARBOHYDRATES	PROTEIN	TOTAL FAT	CALCIUM	SODIUM		
30 kcal	9 g	0 g	0 g	20 mg	0 mg		

	INGREDIENTS	SERVINGS 25	SERVINGS 50	SERVINGS 75	SERVINGS 100	INGREDIENT PREP	PREPARATION STEP
1							WASH HANDS before beginning preparation & SANITIZE surfaces & equipment. WASH ALL PRODUCE under cool, running water. Drain well.
	Banana Whole Fresh	5 each	10 each	15 each	20 each		Fruit may vary from foods listed. Ask Manager which Fruit to use. The fresh Fruit includes Banana, Apple & Orange. Place
2	Orange Fresh Whole	5 whole	10 whole	15 whole	20 whole	prepared Fruit in serving dish.	prepared Fruit in Serving distri.
	Apple Whole Fresh	5 whole	10 whole	15 whole	20 whole	Sliced	
3							Chill <40F/4C.

Banana Whole Fresh (Banana)



SERVING SIZE ALLERGENS

1 each □Contains: Bananas

NUTRIENTS PER SERVING							
CALORIES	CARBOHYDRATES	PROTEIN	TOTAL FAT	CALCIUM	SODIUM		
100 kcal	26 g	2 g	0 g	10 mg	5 mg		

INGREDIENTS	SERVINGS 25	SERVINGS 50	SERVINGS 75	SERVINGS 100	PREPARATION STEP
1					WASH HANDS before beginning preparation & SANITIZE surfaces & equipment.
2					Portion according to serving size.
3					Discard unused product.

Page 83 of

SII (Dallalla)	Be Legendary.	solutions

Gravy Brown f/Mix (Brown Gravy)





COOK METHOD	SERVING SIZE	ALLERGENS
Boil	2 fl. oz	□Contains: AllergenWheat, AllergenSoy, AllergenMilk

NUTRIENTS PER SERVING							
CALORIES	CARBOHYDRATES	PROTEIN	TOTAL FAT	CALCIUM	SODIUM		
20 kcal	4 g	1 g	0.5 g	10 mg	300 mg		

	INGREDIENTS	SERVINGS 25	SERVINGS 50	SERVINGS 75	SERVINGS 100	PREPARATION STEP
1						WASH HANDS before beginning preparation & SANITIZE surfaces & equipment.
2	Gravy Mix, Brown Dry	5.5 Oz	11 Oz	1 lb 0 Oz	1 lb 6 Oz	Follow package directions for preparation. Heat until product reaches 165F/74C held for 15 sec.
	Water, Tap	1 1/2 Qt	3 1/8 Qt	1 Gal 1 Cup	1 Gal 4 Cup	
3						CCP Maintain: Product held at >135F/57C Temperature should be taken every 2 hours during holding. *Maintaining at the proper temperature will present no food safety issue; long hot holding times can affect food quality.
4						CCP Cool: Product must reach 135F/57C to 70F/21C within 2 hrs and 70F/21C to 40F/4C within 4 hrs.
5						CCP Reheat: To internal temperature of 165F/74C held for at least 15 seconds.

Milk 1% 8 flz PC (1% Milk)



SERVING SIZE	ALLERGENS
8 fl. oz	□Contains: AllergenMilk

NUTRIENTS PER SERVING						
CALORIES	CARBOHYDRATES	PROTEIN	TOTAL FAT	CALCIUM	SODIUM	
100 kcal	13 g	9 g	2.5 g	350 mg	110 mg	

	INGREDIENTS	SERVINGS 25	SERVINGS 50	SERVINGS 75	SERVINGS 100	PREPARATION STEP
1						WASH HANDS before beginning preparation & SANITIZE surfaces & equipment.
2						Portion according to serving size.
3						CCP Maintain <40F/4C.
4						Discard unused product.

Lunch Alternate Meals- S/S 2023 - Week 1



PROVIDER CHO	OICE	TUESDAY		WEDNESDAY PROVIDER C	HOICE	THURSDAY		FRIDAY	
Spinach/Chicken Salad	1 each	BBQ Beef	2 Oz	Grilled Bratwurst	1 each	BBQ Pork Ribs	3 Oz	Grilled Salmon Ckd	4 Oz
Seasonal Fresh Fruit	1 Cup	Glazed Sweet Potatoes	1/2 Cup	French Fries	4 Oz	Rosemary Potatoes	1/2 Cup	Seasoned Roasted Baby	
Whole Wheat Bread	2 slices	Seasoned Green Peas	1/2 Cup	Balsamic Brussels		Broccoli Slaw	1/2 Cup	Potatoes	1/2 Cup
1.5 oz FF Italian Dressing	1 each	Hot Spiced Apples	1/2 Cup	Sprouts	1/2 Cup	Fresh Cantaloupe	1 Cup	Artichoke Salad	1/2 Cup
Margarine Cup	1 each	WW Hamburger Bun	1 each	Seasonal Fresh Fruit	1 Cup	Whole Wheat Bread	2 slices	Banana	1 each
1% Milk	8 fl. oz	Margarine Cup	1 each	WW Hot Dog Bun	1 each	Margarine Cup	1 each	Whole Wheat Bread	2 slices
		1% Milk	8 fl. oz	Margarine Cup	1 each	1% Milk	8 fl. oz	Margarine Cup	1 each
				Mustard Pack	1 each			1% Milk	8 fl. oz
				1% Milk	8 fl. oz				

Page 1 of 2 04 May 2023 | 6:10 PM

^{*}Meals labeled as "Provider Choice" are intended to be served on a one time per month basis. Only one labeled meal may be used per month as they vary from the standard nutritional requirements.
*Meals >/=1400mg Sodium are considered "Provider Choice"

Lunch Alternate Meals- S/S 2023 - Week 2



MONDAY		TUESDAY		WEDNESDAY		THURSDAY		FRIDAY	
						LUNCH			
Broccoli Cheese Soup	6 fl. oz	Artichoke Salad	1/2 Cup	Liver & Onions	3 Oz	Chicken Salad Stuffed		Meatloaf	3 Oz
Coleslaw	1/2 Cup	Swedish Meatballs	3 each	Mashed Potatoes	1/2 Cup	Tomato	12 Oz	Mashed Potatoes	1/2 Cup
Cottage Cheese & Fruit	1 each	Brown Rice Pilaf	1 #8 sc.	Steamed Buttered Greens	1/2 Cup	Fresh Berries w/Whip	1 Cup	Sauteed Greens & Garlic	1/2 Cup
Banana Bran Muffin	1 each	Riviera Blend Vegetables	1/2 Cup	Banana	1 each	Topping Whole Grain Banana	1 Cup	Kiwi & Strawberries	1/2 Cup
LS Crackers	2 pkg	Scalloped Apples	1/2 Cup	Whole Wheat Bread	2 slices	Bread	1 each	Whole Wheat Bread	2 slices
Margarine Cup	1 each	Whole Wheat Bread	1 slices	Margarine Cup	1 each	Margarine Cup	1 each	Margarine Cup	1 each
Choice of Dressing	1 each	Margarine Cup	1 each	1% Milk	8 fl. oz	1% Milk	8 fl. oz	Brown Gravy	2 fl. oz
1% Milk	8 fl. oz	1% Milk	8 fl. oz					1% Milk	8 fl. oz

04 May 2023 | 6:10 PM Page 2 of 2

TABLE OF CONTENTS

Spinach Salad w/Chicken (Spinach/Chicken Salad)	5
Dressing Asian Style (Asian Style Dressing)	7
Juice Pineapple f/Frz Conc 6 flz (Pineapple Juice)	8
Fruit Fresh Spring/Summer (Seasonal Fresh Fruit)	9
Banana Whole Fresh (Banana)	10
Grapes Fresh (Fresh Grapes)	12
Strawberries f/Fresh (Fresh Strawberries)	13
Apple Slices f/Fresh (Chilled Apple Slices)	14
Dressing Italian Fat Free PC (FF Italian Dressing)	15
Milk 1% 8 flz PC (1% Milk)	16
Potato Sweet Glazed Orange f/Fresh (Glazed Sweet Potatoes)	17
Juice Orange f/BIB 6 flz (Orange Juice)	
Peas Green w/Paprika f/Frz (Seasoned Green Peas)	20
Apple Slices Hot Cinnamon f/Frz (Hot Spiced Apples)	21
Milk 1% 8 flz PC (1% Milk)	22
Bratwurst Grilled (Grilled Bratwurst)	23
Potato Fries French f/Prepared (French Fries)	24

Brussels Sprouts Balsamic f/Frz (Balsamic Brussels Sprouts)	25
Fruit Fresh Spring/Summer (Seasonal Fresh Fruit)	27
Banana Whole Fresh (Banana)	28
Grapes Fresh (Fresh Grapes)	30
Strawberries f/Fresh (Fresh Strawberries)	31
Apple Slices f/Fresh (Chilled Apple Slices)	32
Bun Hot Dog Whole Wheat (WW Hot Dog Bun)	33
Milk 1% 8 flz PC (1% Milk)	34
BBO Pork Ribs (BBO Pork Ribs)	35
Potato Wedges Rosemary f/Fresh (Rosemary Potatoes)	36
Broccoli Slaw f/Broc Slaw Mix (Broccoli Slaw)	38
Melon Cantaloupe Cubes f/Fresh (Fresh Cantaloupe)	40
Milk 1% 8 flz PC (1% Milk)	41
Potato Baby Roasted Seasoned RTC (Seasoned Roasted Baby Potatoes)	42
Artichoke Salad w/Vinaigrette (Artichoke Salad)	44
Sauce Vinaigrette (Vinaigrette)	45
Banana Whole Fresh (Banana)	47
Milk 1% 8 flz PC (1% Milk)	49
Soup Broccoli Cheese Hmd (Broccoli Cheese Soup)	50

Coleslaw f/Shredded Mix & Dressing (Coleslaw)	52
Cottage Cheese w/Fruit (Cottage Cheese & Fruit)	53
Muffin Banana Bran f/Bran Mix (Banana Bran Muffin)	54
Banana Whole Fresh (Banana)	55
Dressing Italian LoCal PC (LoCal Italian Dressing)	57
Milk 1% 8 flz PC (1% Milk)	58
Artichoke Salad w/Vinaigrette (Artichoke Salad)	59
Sauce Vinaigrette (Vinaigrette)	60
Meatballs Swedish w/Sauce (Swedish Meatballs)	62
Rice Brown Pilaf (Brown Rice Pilaf)	64
Vegetable Mix Riviera f/Frz (Riviera Blend Vegetables)	66
Apple Scalloped Hmd f/Frz (Scalloped Apples)	67
Milk 1% 8 flz PC (1% Milk)	69
Liver & Onions (Liver & Onions)	70
Potato Mashed f/Inst Granules (Mashed Potatoes)	72
Greens Mixed/Veg Base f/Frz (Steamed Buttered Greens)	73
Banana Whole Fresh (Banana)	74
Milk 1% 8 flz PC (1% Milk)	76
Berries Mixed Fresh w/Whip Topping (Fresh Berries w/Whip Topping)	77

Chicken Salad Stuffed Tomato (Chicken Salad Stuffed Tomato)	78
Chicken Salad w/Egg & Celery (Chicken Salad)	79
Bread Banana Whole Grain PC (Whole Grain Banana Bread)	80
Milk 1% 8 flz PC (1% Milk)	81
Meatloaf No Sauce (Meatloaf)	
Potato Mashed f/Inst Granules (Mashed Potatoes)	84
Spinach & Kale Saute f/Fresh (Sauteed Greens & Garlic)	85
Kiwi & Strawberries f/Fresh (Kiwi & Strawberries)	87
Gravy Brown f/Mix (Brown Gravy)	88
Milk 1% 8 flz PC (1% Milk)	89

Spinach Salad w/Chicken (Spinach/Chicken Salad)





COOK	COOK	COOK	SERVING	ALLERGENS
TIME	TEMP	METHOD	SIZE	
15 Min	375.0 °F	Bake	1 each	□Contains: Chicken, AllergenWheat, Pineapple, AllergenSoy, Peppers Bell, Onion, Orange, Mushroom, AllergenSesame, Spinach, Citrus

NUTRIENTS PER SERVING							
CALORIES	CARBOHYDRATES	PROTEIN	TOTAL FAT	CALCIUM	SODIUM		
500 kcal	28 g	25 g	34 g	100 mg	910 mg		

	INGREDIENTS	SERVINGS 25	SERVINGS 50	SERVINGS 75	SERVINGS 100	INGREDIENT PREP	PREPARATION STEP
	Sauce, Soy Bulk LS	1 1/3 Cup	2 2/3 Cup	1.0 Qt	1 1/4 Qt		WASH HANDS before beginning preparation. SANITIZE surfaces & equipment. Combine Soy Sauce and Pineapple Juice. Pour over Chicken Breasts. Refrigerate <40F
1	Juice Pineapple f/Frz Conc 6 flz	3 2/3 Cup	1 3/4 Qt	2 3/4 Qt	3 1/2 Qt		overnight. Drain and discard excess Marinade. CCP-Maintain <40F.
	Chicken, Breast Bnls Sknls	6 lb 8 Oz	13 lb	19 lb 8 Oz	26 lb		
2	Dressing Asian Style	1 1/4 Qt	2 3/4 Qt	1 Gal	1 Gal 2 Cup		Bake Chicken at 375F for 15 min until *internal temp >165F held for 15 sec. Cool to <40F and cut into 1inch pieces. CCP-Maintain <40F. Prepare Asian Style Dressing per separate recipe.
	Spinach, Fresh	2 lb 11 Oz	5 lb 6 Oz	8 lb 1 Oz	10 lb 12 Oz	Chopped	Wash and trim Vegetables. Chop Spinach. Slice Peppers, Mushrooms and Onions. Peel and slice Oranges.
3	Pepper, Red Fresh	1 lb 2 Oz	2 lb 4 Oz	3 lb 6 Oz	4 lb 7 Oz	Sliced	
3	Mushrooms, Fresh	6.5 Oz	13 Oz	1 lb 3 Oz	1 lb 10 Oz	Sliced	
	Onion, Red/Burmuda	4 Oz	8.5 Oz	12.5 Oz	1 lb 1 Oz	Sliced	

04 May 2023 | 6:12 PM Page 5 of 89

Spinach Salad w/Chicken (Spinach/Chicken Salad)



INGREDIENTS	SERVINGS 25	SERVINGS 50	SERVINGS 75	SERVINGS 100	INGREDIENT PREP	PREPARATION STEP
Orange Fresh Whole	4 lb 15 Oz	9 lb 13 Oz	14 lb 12 Oz	19 lb 10 Oz		
Lettuce, Green Leaf	10.5 Oz	1 lb 5 Oz	2 lb 0 Oz	2 lb 11 Oz		
						To Assemble: Top 1 Lettuce Leaf with 2z Spinach, 3z Chicken, 2 Orange slices, 3/4z Red Peppers, 1/3z Mushrooms and 3 Onion slices.
						CCP - Maintain <40F.

Dressing Asian Style (Asian Style Dressing)



SERVING SIZE	ALLERGENS
2 Tbsp	□Contains: AllergenWheat, AllergenSoy, AllergenSesame

NUTRIENTS PER SERVING							
CALORIES	CARBOHYDRATES	PROTEIN	TOTAL FAT	CALCIUM	SODIUM		
190 kcal	7 g	1 g	18 g	0 mg	200 mg		

	INGREDIENTS	SERVINGS 25	SERVINGS 50	SERVINGS 75	SERVINGS 100	PREPARATION STEP
1						WASH HANDS before beginning preparation & SANITIZE surfaces & equipment.
Oil, Olive 2 1/8 Cup 1.0 Qt 1 1/2 Qt 2 1/8 Qt Combine all Ingredients. Mix thoroug Sauce, Soy Bulk LS 1/2 Cup 1.0 Cup 1 1/2 Cup 2 1/8 Cup	1 1/2 Qt	2 1/8 Qt	Combine all Ingredients. Mix thoroughly.			
2	Honey, Bulk	1/2 Cup	1.0 Cup	1 1/2 Cup	2 1/8 Cup	
	Ginger, Ground	1 Tbsp 1 tsp	2 Tbsp 2 tsp	1/4 Cup	1/3 Cup	
	Oil, Sesame	, Sesame 2 1/8 tsp 1 Tbsp 1 tsp 2 Tbsp 2 Tbsp 2 tsp				
3						CCP Maintain <40F/4C; discard unused product.

Juice Pineapple f/Frz Conc 6 flz (Pineapple Juice)



COOK METHOD	SERVING SIZE	ALLERGENS		
Make	6 fl. oz	□Contains: Pineapple		

NUTRIENTS PER SERVING							
CALORIES	CARBOHYDRATES	PROTEIN	TOTAL FAT	CALCIUM	SODIUM		
80 kcal	20 g	1 g	0 g	30 mg	10 mg		

	INGREDIENTS	SERVINGS 25	SERVINGS 50	SERVINGS 75	SERVINGS 100	PREPARATION STEP
1						WASH HANDS before beginning preparation & SANITIZE surfaces & equipment.
2	Juice, Pineapple Conc Frz	30.63 fl. oz	61.25 fl. oz	91.88 fl. oz	122.5 fl. oz	Dilute in cool water; stirring well. Refrigerate <40F/4C.
	Water, Tap	3 3/4 Qt	1 Gal 5 Cup	2 Gal 5 Cup	3 Gal 5 Cup	
3						CCP Keep chilled at 40F/4C.

Fruit Fresh Spring/Summer (Seasonal Fresh Fruit)



COOK TEMP	COOK METHOD	SERVING SIZE	ALLERGENS
0.0 °F	Chill	1 Cup	□Contains: Orange, AllergenSulphites, Strawberry, Bananas, Citrus, Apples

NUTRIENTS PER SERVING									
CALORIES	CARBOHYDRATES	PROTEIN	TOTAL FAT	CALCIUM	SODIUM				
80 kcal	22 g	2 g	0 g	30 mg	5 mg				

	INGREDIENTS	SERVINGS 25	SERVINGS 50	SERVINGS 75	SERVINGS 100	PREPARATION STEP
	Banana Whole Fresh	5 each	10 each	15 each	20 each	WASH HANDS before beginning preparation. SANITIZE surfaces & equipment.
	Orange Fresh Whole	5 whole	10 whole	15 whole	20 whole	Fruit may vary from foods listed. Ask Manager which Fruit to use. These Fresh fruits include Bananas, Apple Slices, Oranges, Strawberries, & Grapes.
1	Grapes Fresh	1 1/4 Qt	2 1/2 Qt	3 3/4 Qt	1 Gal 2 Cup	
	Strawberries f/Fresh	1 1/4 Qt	2 1/2 Qt	3 3/4 Qt	1 Gal 2 Cup	
	Apple Slices f/Fresh	1 1/4 Qt	2 1/2 Qt	3 3/4 Qt	1 Gal 2 Cup	
						Wash & prepare as appropriate for the Fruit.
2						Place prepared Fruit in serving dish. Chill <40F.

Banana Whole Fresh (Banana)

SERVING SIZE	ALLERGENS
1 each	□Contains: Bananas

NUTRIENTS PER SERVING									
CALORIES	CALORIES CARBOHYDRATES PROTEIN TOTAL FAT CALCIUM SODIUM								
100 kcal	26 g	2 g	0 g	10 mg	5 mg				

INGREDIENTS	SERVINGS 25	SERVINGS 50	SERVINGS 75	SERVINGS 100	PREPARATION STEP
1					WASH HANDS before beginning preparation & SANITIZE surfaces & equipment.
2					Portion according to serving size.
3					Discard unused product.

Banana Whole Fresh (Banana)	Dakota Be Legendary.	Health & Human Services	dietary
			_

Grapes Fresh (Fresh Grapes)



SERVING SIZE	ALLERGENS
1/2 Cup	□Contains: AllergenSulphites

NUTRIENTS PER SERVING									
CALORIES	CARBOHYDRATES	PROTEIN	TOTAL FAT	CALCIUM	SODIUM				
80 kcal	21 g	1 g	0 g	20 mg	5 mg				

	INGREDIENTS	SERVINGS 25	SERVINGS 50	SERVINGS 75	SERVINGS 100	PREPARATION STEP
1						WASH HANDS before beginning preparation & SANITIZE surfaces & equipment.
2	Grapes, Green Seedless	6 lb 4 Oz	12 lb 8 Oz	18 lb 12 Oz	25 lb	Remove stems, portion into 4 oz servings
3			_			CCP Maintain <40F/4C; discard unused product.

Strawberries f/Fresh (Fresh Strawberries)



COOK METHOD	SERVING SIZE	ALLERGENS
Chill	1/2 Cup	□Contains: Strawberry

NUTRIENTS PER SERVING									
CALORIES	CARBOHYDRATES	PROTEIN	TOTAL FAT	CALCIUM	SODIUM				
35 kcal	9 g	1 g	0 g	20 mg	5 mg				

	INGREDIENTS	SERVINGS 25	SERVINGS 50	SERVINGS 75	SERVINGS 100	PREPARATION STEP
1	Strawberries, Fresh	6 lb 4 Oz	12 lb 8 Oz	18 lb 12 Oz	25 lb	WASH HANDS before beginning preparation & SANITIZE surfaces & equipment.
2						WASH ALL PRODUCE under cool, running water. Drain well.
3						Remove stems and cut into quarters.
4						CCP Maintain <40F/4C; discard unused product.

Apple Slices f/Fresh (Chilled Apple Slices)



COOK METHOD	SERVING SIZE	ALLERGENS	
Chill	1/2 Cup	□Contains: Apples	

NUTRIENTS PER SERVING										
CALORIES	CARBOHYDRATES	PROTEIN	TOTAL FAT	CALCIUM	SODIUM					
40 kcal	11 g	0 g	0 g	0 mg	5 mg					

INGRE	EDIENTS	SERVINGS 25	SERVINGS 50	SERVINGS 75	SERVINGS 100	INGREDIENT PREP	PREPARATION STEP
1 Apple	e, Red Delicious	12.5 each	25 each	37.5 each	50 each	Sliced	WASH HANDS before beginning preparation & SANITIZE surfaces & equipment.
2							WASH ALL PRODUCE under cool, running water. Drain well.
3							Core and cut into 1/2 " slices and serve.
4							CCP Maintain <40F/4C; discard unused product.

.....

Dressing Italian Fat Free PC (FF Italian Dressing)



SERVING SIZE	ALLERGENS			
1 each	□Contains: AllergenSulphites			

	NUTRIENTS PER SERVING										
CALORIES	CARBOHYDRATES	PROTEIN	TOTAL FAT	CALCIUM	SODIUM						
20 kcal	4 g	0 g	0 g	20 mg	490 mg						

	INGREDIENTS	SERVINGS 25	SERVINGS 50	SERVINGS 75	SERVINGS 100	PREPARATION STEP
1						WASH HANDS before beginning preparation & SANITIZE surfaces & equipment.
2						Portion according to serving size.
3						Discard unused product.



SERVING SIZE	ALLERGENS			
8 fl. oz	□Contains: AllergenMilk			

	NUTRIENTS PER SERVING										
CALORIES	CARBOHYDRATES	PROTEIN	TOTAL FAT	CALCIUM	SODIUM						
100 kcal	13 g	9 g	2.5 g	350 mg	110 mg						

	INGREDIENTS	SERVINGS 25	SERVINGS 50	SERVINGS 75	SERVINGS 100	PREPARATION STEP
1						WASH HANDS before beginning preparation & SANITIZE surfaces & equipment.
2						Portion according to serving size.
3						CCP Maintain <40F/4C.
4						Discard unused product.

Potato Sweet Glazed Orange f/Fresh (Glazed Sweet Potatoes)





СООК ТЕМР	COOK METHOD	SERVING UTENSIL	SERVING SIZE	ALLERGENS
400.0 °F	Bake	#8 scoop	1/2 Cup	□Contains: Potatoes, Sweet, Orange, AllergenSoy, AllergenMilk, Citrus

NUTRIENTS PER SERVING									
CALORIES	CARBOHYDRATES	PROTEIN	TOTAL FAT	CALCIUM	SODIUM				
180 kcal	36 g	2 g	3.5 g	50 mg	85 mg				

	INGREDIENTS	SERVINGS 25	SERVINGS 50	SERVINGS 75	SERVINGS 100	PREPARATION STEP
1	Potato, Sweet Fresh	5 lb	10 lb	15 lb	20 lb	WASH HANDS before beginning preparation & SANITIZE surfaces & equipment. Pre-prep: Zest Oranges. Select small even-sized Sweet Potatoes or Yams. Scrub then arrange on baking sheet. Steam or boil until tender. When cool enough to handle, peel and cut in half lengthwise. Arrange in shallow pan. *Maintain <40F/4C. until ready to complete.
	Sugar, Brown Light	1 3/4 Cup	3 1/2 Cup	1 1/4 Qt	1 3/4 Qt	Mix Sugar, Margarine, Orange Zest and Juice. Heat to boiling point to make a syrup.
	Margarine, Solids	4 Oz	8 Oz	12 Oz	1 lb	
2	Orange Fresh Whole	1 whole	2 whole	3 whole	4 whole	
	Juice Orange f/BIB 6 flz	1 Cup	2 Cup	3 Cup	1 Qt	
3						Pour Syrup over Potatoes and Bake to *internal temp 145F/62C for 15 sec.

Potato Sweet Glazed Orange f/Fresh (Glazed Sweet Potatoes)





	INGREDIENTS	SERVINGS 25	SERVINGS 50	SERVINGS 75	SERVINGS 100	PREPARATION STEP
4						CCP Maintain >140F/60C. Temperature should be taken every 2 hours during holding. *Maintaining at the proper temperature will present no food safety issue; long hot holding times can affect food quality. Refer to local or regional public health regulations for specific times. CCP Cool: Product must reach 140F/60C to 70F/21C within 2 hrs and 70F/21C to 40F/4C within 4 hrs. CCP Reheat: To internal temp of 165F/74C held 15 sec within 2 hrs - one time only.
5						Cook Time: 20-30Minutes

Juice Orange f/BIB 6 flz (Orange Juice)



COOK METHOD	SERVING SIZE	ALLERGENS	
Make	6 fl. oz	□Contains: Orange, Citrus	

	NUTRIENTS PER SERVING							
CALORIES	CARBOHYDRATES	PROTEIN	TOTAL FAT	CALCIUM	SODIUM			
60 kcal	14 g	1 g	0 g	20 mg	10 mg			

	INGREDIENTS	SERVINGS 25	SERVINGS 50	SERVINGS 75	SERVINGS 100	PREPARATION STEP
1						WASH HANDS before beginning preparation & SANITIZE surfaces & equipment.
2	Water, Tap	3 3/4 Qt	1 Gal 5 Cup	2 Gal 5 Cup	3 Gal 5 Cup	Prepare product as per package instructions.
	Juice, Orange Conc BIB 4:1	3 3/4 Cup	2.0 Qt	2 3/4 Qt	3 3/4 Qt	
3						+CCP - Serve Chilled <40F/4C.

Peas Green w/Paprika f/Frz (Seasoned Green Peas)



COOK TIME	COOK METHOD	SERVING SIZE	ALLERGENS	
6 Min	Steam	1/2 Cup	□Contains: AllergenSoy, Peas, AllergenMilk	

	NUTRIENTS PER SERVING							
CALORIES	CARBOHYDRATES	PROTEIN	TOTAL FAT	CALCIUM	SODIUM			
90 kcal	13 g	5 g	2 g	30 mg	115 mg			

	INGREDIENTS	SERVINGS 25	SERVINGS 50	SERVINGS 75	SERVINGS 100	PREPARATION STEP
1						WASH HANDS before beginning preparation & SANITIZE surfaces & equipment.
	Peas, Green Frz	5 lb	10 lb	15 lb	20 lb	Steam or boil peas until tender. Add seasonings and mix well.
2	Margarine, Solids	1/4 Cup	1/2 Cup	3/4 Cup	1 Cup	
	Paprika	1 tsp	2 tsp	1 Tbsp	1 Tbsp 1 tsp	
3						CCP Maintain: Product held at >135F/57C Temperature should be taken every 2 hours during holding. *Maintaining at the proper temperature will present no food safety issue; long hot holding times can affect food quality.
4						CCP Cool: Product must reach 135F/57C to 70F/21C within 2 hrs and 70F/21C to 40F/4C within 4 hrs.
5						CCP Reheat: To internal temperature of 165F/74C held for at least 15 seconds.

Apple Slices Hot Cinnamon f/Frz (Hot Spiced Apples)



COOK TIME	COOK TEMP	COOK METHOD	SERVING SIZE	ALLERGENS
25 Min	0.0 °F	Simmer	1/2 Cup	□Contains: AllergenMilk, Cinnamon, Apples, AllergenSoy

	NUTRIENTS PER SERVING							
CALORIES	CARBOHYDRATES	PROTEIN	TOTAL FAT	CALCIUM	SODIUM			
100 kcal	18 g	0 g	4 g	10 mg	80 mg			

	INGREDIENTS	SERVINGS 25	SERVINGS 50	SERVINGS 75	SERVINGS 100	PREPARATION STEP
1						WASH HANDS before beginning preparation & SANITIZE surfaces & equipment.
	Cinnamon, Ground	1 tsp	2 tsp	1 Tbsp	1 Tbsp 1 tsp	Combine undrained fruit and seasonings. Heat apples to cook off 1/2 liquid and reach minimum internal temp >135F/57C for 15 sec.
	Salt, lodized	1/2 tsp	1 tsp	1 1/2 tsp	2 tsp	
2	Apple Slices, Frz	5 lb	10 lb	15 lb	20 lb	
	Margarine, Solids	4 Oz	8 Oz	12 Oz	1 lb	
	Sugar, Granulated Bulk	3/4 Cup	1 2/3 Cup	2 1/2 Cup	3 1/3 Cup	
3						CCP Maintain: Product held at >135F/57C Temperature should be taken every 2 hours during holding. *Maintaining at the proper temperature will present no food safety issue; long hot holding times can affect food quality.



SERVING SIZE	ALLERGENS
8 fl. oz	□Contains: AllergenMilk

		NUTRIENTS PER SERV	ING		
CALORIES	CARBOHYDRATES	PROTEIN	TOTAL FAT	CALCIUM	SODIUM
100 kcal	13 g	9 g	2.5 g	350 mg	110 mg

	INGREDIENTS	SERVINGS 25	SERVINGS 50	SERVINGS 75	SERVINGS 100	PREPARATION STEP
1						WASH HANDS before beginning preparation & SANITIZE surfaces & equipment.
2						Portion according to serving size.
3						CCP Maintain <40F/4C.
4						Discard unused product.

Bratwurst Grilled (Grilled Bratwurst)



SERVING UTENSIL	SERVING SIZE	ALLERGENS	
Tongs	1 each	□Contains: Pork & Products	

		NUTRIENTS PER SERV	ING		
CALORIES	CARBOHYDRATES	PROTEIN	TOTAL FAT	CALCIUM	SODIUM
380 kcal	4 g	16 g	33 g	40 mg	960 mg

	INGREDIENTS	SERVINGS 25	SERVINGS 50	SERVINGS 75	SERVINGS 100	PREPARATION STEP
1	Sausage, Bratwurst	25 each	50 each	75 each	100 each	WASH HANDS before beginning preparation. SANITIZE surfaces & equipment. Grill according to package instructions.
2						CCP Maintain >140F/60C for only 4 hrs. CCP Cool: Product must reach 140F/60C to 70F/21C within 2 hrs and 70F/21C to 40F/4C within 4 hrs. CCP Reheat: To internal temp of 165F/74C held 15 sec within 2 hrs - one time only.

Potato Fries French f/Prepared (French Fries)



COOK TIME	COOK TEMP	COOK METHOD	SERVING SIZE	ALLERGENS
20 Min	400.0 °F	Bake	4 Oz	□Contains: Potatoes

		NUTRIENTS PER SERV	ING		
CALORIES	CARBOHYDRATES	PROTEIN	TOTAL FAT	CALCIUM	SODIUM
250 kcal	39 g	4 g	9 g	20 mg	55 mg

	INGREDIENTS	SERVINGS 25	SERVINGS 50	SERVINGS 75	SERVINGS 100	PREPARATION STEP
4	Potato, Fries Krinkle Cut RTC	6 lb 4 Oz	12 lb 8 Oz	18 lb 12 Oz	25 lb	WASH HANDS before beginning preparation. SANITIZE surfaces & equipment.
	Potato, rries Killikie Cut KTC	0 10 4 02	12 10 8 02	18 10 12 02	23 10	Spread fries in single layer on sheet pan(s). Bake until golden brown.
2						CCP Maintain >135F/57C for 4 hrs only.
3						Discard unused product.

Brussels Sprouts Balsamic f/Frz (Balsamic Brussels Sprouts)





COOK TIME	СООК ТЕМР	COOK METHOD	SERVING SIZE	ALLERGENS	
20 Min	425.0 °F	Roast	1/2 Cup	□Contains: AllergenSulphites	

		NUTRIENTS PER SERVI	NG		
CALORIES	CARBOHYDRATES	PROTEIN	TOTAL FAT	CALCIUM	SODIUM
100 kcal	11 g	5 g	6 g	40 mg	160 mg

	INGREDIENTS	SERVINGS 25	SERVINGS 50	SERVINGS 75	SERVINGS 100	INGREDIENT PREP	PREPARATION STEP
1							WASH HANDS before beginning preparation & SANITIZE surfaces & equipment.
2	Brussels Sprouts, Frz	6 lb 4 Oz	12 lb 8 Oz	18 lb 12 Oz	25 lb	Halved	Spread frozen brussels sprouts on a large baking sheet in an even layer. Bake for 10 minutes.
	Oil, Olive	1/2 Cup	1 Cup	1 1/2 Cup	2 Cup		Remove sprouts from oven. Carefully toss with oil, salt, and pepper. Return to oven and bake until sprouts are tender, 10-15 minutes.
3	Salt, lodized	1 1/2 tsp	1 Tbsp	1 Tbsp 2 tsp	2 Tbsp		bake until sprouts are tender, 10 15 minutes.
	Pepper, Black Ground	2 tsp	1 Tbsp 1 tsp	2 Tbsp	2 Tbsp 2 tsp		
	Vinegar, Balsamic	1/4 Cup	1/2 Cup	3/4 Cup	1 Cup		In a small bowl whisk together vinegar, brown sugar, and second portion of oil.
4	Sugar, Brown Light	1 Tbsp 1 tsp	2 Tbsp 2 tsp	1/4 Cup	1/3 Cup		
	Oil, Olive	1 Tbsp 1 tsp	2 Tbsp 2 tsp	1/4 Cup	1/3 Cup		

Brussels Sprouts Balsamic f/Frz (Balsamic Brussels Sprouts)



	INGREDIENTS	SERVINGS 25	SERVINGS 50	SERVINGS 75	SERVINGS 100	INGREDIENT PREP	PREPARATION STEP
5							Remove brussels sprouts from oven, and toss to coat in vinegar mixture while still warm. Serve immediately.
6							CCP Maintain: Product held at >135F/57C Temperature should be taken every 2 hours during holding. *Maintaining at the proper temperature will present no food safety issue; long hot holding times can affect food quality.
7							Discard unused product.

Fruit Fresh Spring/Summer (Seasonal Fresh Fruit)



СООК ТЕМР	COOK METHOD	SERVING SIZE	ALLERGENS
0.0 °F	Chill	1 Cup	□Contains: Orange, AllergenSulphites, Strawberry, Bananas, Citrus, Apples

NUTRIENTS PER SERVING						
CALORIES	CARBOHYDRATES	PROTEIN	TOTAL FAT	CALCIUM	SODIUM	
80 kcal	22 g	2 g	0 g	30 mg	5 mg	

	INGREDIENTS	SERVINGS 25	SERVINGS 50	SERVINGS 75	SERVINGS 100	PREPARATION STEP
	Banana Whole Fresh	5 each	10 each	15 each	20 each	WASH HANDS before beginning preparation. SANITIZE surfaces & equipment.
	Orange Fresh Whole	5 whole	10 whole	15 whole	20 whole	Fruit may vary from foods listed. Ask Manager which Fruit to use. These Fresh fruits include Bananas, Apple Slices, Oranges, Strawberries, & Grapes.
1	Grapes Fresh	1 1/4 Qt	2 1/2 Qt	3 3/4 Qt	1 Gal 2 Cup	
	Strawberries f/Fresh	1 1/4 Qt	2 1/2 Qt	3 3/4 Qt	1 Gal 2 Cup	
	Apple Slices f/Fresh	1 1/4 Qt	2 1/2 Qt	3 3/4 Qt	1 Gal 2 Cup	
						Wash & prepare as appropriate for the Fruit.
2						Place prepared Fruit in serving dish. Chill <40F.

Banana Whole Fresh (Banana)

SERVING SIZE	ALLERGENS
1 each	□Contains: Bananas

NUTRIENTS PER SERVING						
CALORIES	CARBOHYDRATES	PROTEIN	TOTAL FAT	CALCIUM	SODIUM	
100 kcal	26 g	2 g	0 g	10 mg	5 mg	

	INGREDIENTS	SERVINGS 25	SERVINGS 50	SERVINGS 75	SERVINGS 100	PREPARATION STEP
1						WASH HANDS before beginning preparation & SANITIZE surfaces & equipment.
2						Portion according to serving size.
3						Discard unused product.

Banana Whole Fresh (Banana)	Dakota Be Legendary.	Health & Human Services	dietary

Grapes Fresh (Fresh Grapes)



SERVING SIZE	ALLERGENS
1/2 Cup	□Contains: AllergenSulphites

NUTRIENTS PER SERVING						
CALORIES	CARBOHYDRATES	PROTEIN	TOTAL FAT	CALCIUM	SODIUM	
80 kcal	21 g	1 g	0 g	20 mg	5 mg	

	INGREDIENTS	SERVINGS 25	SERVINGS 50	SERVINGS 75	SERVINGS 100	PREPARATION STEP
1						WASH HANDS before beginning preparation & SANITIZE surfaces & equipment.
2	Grapes, Green Seedless	6 lb 4 Oz	12 lb 8 Oz	18 lb 12 Oz	25 lb	Remove stems, portion into 4 oz servings
3						CCP Maintain <40F/4C; discard unused product.

Strawberries f/Fresh (Fresh Strawberries)



COOK METHOD	SERVING SIZE	ALLERGENS	
Chill	1/2 Cup	Cup □Contains: Strawberry	

NUTRIENTS PER SERVING									
CALORIES	CARBOHYDRATES	PROTEIN	TOTAL FAT	CALCIUM	SODIUM				
35 kcal	9 g	1 g	0 g	20 mg	5 mg				

	INGREDIENTS	SERVINGS 25	SERVINGS 50	SERVINGS 75	SERVINGS 100	PREPARATION STEP
1	Strawberries, Fresh	6 lb 4 Oz	12 lb 8 Oz	18 lb 12 Oz	25 lb	WASH HANDS before beginning preparation & SANITIZE surfaces & equipment.
2						WASH ALL PRODUCE under cool, running water. Drain well.
3						Remove stems and cut into quarters.
4						CCP Maintain <40F/4C; discard unused product.

Apple Slices f/Fresh (Chilled Apple Slices)



 COOK METHOD
 SERVING SIZE
 ALLERGENS

 Chill
 1/2 Cup
 □Contains: Apples

NUTRIENTS PER SERVING									
CALORIES	CARBOHYDRATES	PROTEIN	TOTAL FAT	CALCIUM	SODIUM				
40 kcal	11 g	0 g	0 g	0 mg	5 mg				

	INGREDIENTS	SERVINGS 25	SERVINGS 50	SERVINGS 75	SERVINGS 100	INGREDIENT PREP	PREPARATION STEP
1	Apple, Red Delicious	12.5 each	25 each	37.5 each	50 each	Sliced	WASH HANDS before beginning preparation & SANITIZE surfaces & equipment.
2							WASH ALL PRODUCE under cool, running water. Drain well.
3							Core and cut into 1/2 " slices and serve.
4							CCP Maintain <40F/4C; discard unused product.

Bun Hot Dog Whole Wheat (WW Hot Dog Bun)



COOK METHOD	SERVING UTENSIL	SERVING SIZE	ALLERGENS	
Bake	Gloved	1 each	□Contains: AllergenWheat, AllergenSoy, Bran	

NUTRIENTS PER SERVING										
CALORIES	CARBOHYDRATES	PROTEIN	TOTAL FAT	CALCIUM	SODIUM					
120 kcal	21 g	6 g	1.5 g	100 mg	200 mg					

	INGREDIENTS	SERVINGS 25	SERVINGS 50	SERVINGS 75	SERVINGS 100	PREPARATION STEP
1						WASH HANDS before beginning preparation & SANITIZE surfaces & equipment.
2						Portion according to serving size.
3						Discard unused product.

Milk 1% 8 flz PC (1% Milk)



SERVING SIZE	ALLERGENS
8 fl. oz	□Contains: AllergenMilk

NUTRIENTS PER SERVING										
CALORIES	CARBOHYDRATES	PROTEIN	TOTAL FAT	CALCIUM	SODIUM					
100 kcal	13 g	9 g	2.5 g	350 mg	110 mg					

	INGREDIENTS	SERVINGS 25	SERVINGS 50	SERVINGS 75	SERVINGS 100	PREPARATION STEP
1						WASH HANDS before beginning preparation & SANITIZE surfaces & equipment.
2						Portion according to serving size.
3						CCP Maintain <40F/4C.
4						Discard unused product.

BBQ Pork Ribs (BBQ Pork Ribs)





COOK TIME	СООК ТЕМР	соок метнор	SERVING SIZE	ALLERGENS
120 Min	325.0 °F	Bake	3 Oz	□Contains: Tomato, Pork & Products, AllergenWheat, AllergenSulphites

NUTRIENTS PER SERVING									
CALORIES	CARBOHYDRATES	PROTEIN	TOTAL FAT	CALCIUM	SODIUM				
330 kcal	21 g	21 g	18 g	50 mg	610 mg				

	INGREDIENTS	SERVINGS 25	SERVINGS 50	SERVINGS 75	SERVINGS 100	INGREDIENT PREP	PREPARATION STEP
1	Pork, Ribs	7 lb 3 Oz	14 lb 6	21 lb 9	28 lb 12	Trimmed	WASH HANDS before beginning preparation. SANITIZE surfaces & equipment.
Ċ	Raw	7 10 3 02	Oz	Oz	Oz	Tillillica	Separate ribs into serving size pieces. *Refrigerate at <40F/4C.
2	Sauce, BBQ	1 1/4 Qt	2 1/2 Qt	3 3/4 Qt	1 Gal 2 Cup		Place in roasting pan and brown uncovered in oven at 350F until browned lightly, about 30 min. Pour off fat. *Maintain at >135F57C. Pour Sauce over Ribs.
3							Cover with foil and bake at 350F until Meat is tender and *internal temp 160F/71C for 15 sec is reached, about 1 1/2 hrs.
4							Uncover and bake an additional 20-30 min.
5							CCP Maintain >135F/57C for only 4 hrs.
6							CCP Cool: Product must reach 140F to 70F within 2 hrs and 70F to 40F within 4 hrs.
7							CCP Reheat: To internal temp 165F held 15 sec within 1 hr - one time only.

Potato Wedges Rosemary f/Fresh (Rosemary Potatoes)





COOK TIME	COOK TEMP	COOK METHOD	SERVING UTENSIL	SERVING SIZE	ALLERGENS
35 Min	400.0 °F	Roast	4z Spoodle	1/2 Cup	□Contains: Potatoes

NUTRIENTS PER SERVING									
CALORIES	CARBOHYDRATES	PROTEIN	TOTAL FAT	CALCIUM	SODIUM				
170 kcal	30 g	3 g	4.5 g	20 mg	150 mg				

	INGREDIENTS	SERVINGS 25	SERVINGS 50	SERVINGS 75	SERVINGS 100	INGREDIENT PREP	PREPARATION STEP
1	Potato, Russet/Baking Fresh	7 lb 8 Oz	15 lb	22 lb 8 Oz	30 lb	Cut into Wedges	WASH HANDS before beginning preparation & SANITIZE surfaces & equipment.
2	Oil, Vegetable	1/2 Cup	1 Cup	1 1/2 Cup	2 Cup		Wash & peel potatoes. Cut into pieces approximately 2 inches in size. (Pre-peeled and wedged potatoes may also be used.) Place potatoes in bowl.
	Salt, Iodized	1 1/2 tsp	1 Tbsp	1 Tbsp 2 tsp	2 Tbsp		Pour oil over potatoes. Stir to coat. Drain excess oil from potatoes.
3	Pepper, Black Ground	1 1/2 tsp	1 Tbsp	1 Tbsp 2 tsp	2 Tbsp		
	Rosemary, Dried Whole	2 Tbsp	1/4 Cup	1/3 Cup	1/2 Cup		
4							Spread potatoes in a single layer on oiled baking sheets. Combine salt, pepper and rosemary. Sprinkle a light coat of mixture over potatoes. Roast potatoes until tender & golden brown.
5							CCP Maintain: Product held at >135F/57C Temperature should be taken every 2 hours during holding. *Maintaining at the proper temperature will present no food safety issue; long hot holding times can affect food quality.

Potato Wedges Rosemary f/Fresh (Rosemary Potatoes)





	INGREDIENTS	SERVINGS 25	SERVINGS 50	SERVINGS 75	SERVINGS 100	INGREDIENT PREPARATION STEP PREP	
6							CCP Cool: Product must reach 135F/57C to 70F/21C within 2 hrs and 70F/21C to 40F/4C within 4 hrs.
7							CCP Reheat: To internal temperature of 165F/74C held for at least 15 seconds.





Broccoli Slaw f/Broc Slaw Mix (Broccoli Slaw)

COOK TEMP	COOK METHOD	SERVING SIZE	ALLERGENS
0.0 °F	Mix & Chill	1/2 Cup	□Contains: Broccoli, AllergenSulphites, AllergenEggs, Mustard

NUTRIENTS PER SERVING									
CALORIES	CARBOHYDRATES	PROTEIN	TOTAL FAT	CALCIUM	SODIUM				
200 kcal	9 g	4 g	18 g	75 mg	280 mg				

	INGREDIENTS	SERVINGS 25	SERVINGS 50	SERVINGS 75	SERVINGS 100	INGREDIENT PREP	PREPARATION STEP		
1							WASH HANDS before beginning preparation & SANITIZE surfaces & equipment.		
	Broccoli, Slaw Mix	6 lb 2 Oz	12 lb 4 Oz	18 lb 6 Oz	24 lb 8 Oz		Combine all Ingredients. Mix well. *Chill at <40F/4C for at least 2 hrs before		
	Mayonnaise, Bulk	2 1/2 Cup	1 1/4 Qt	2.0 Qt	2 1/2 Qt		service.		
	Vinegar, White	1/3 Cup	2/3 Cup	1.0 Cup	1 1/4 Cup				
	Parsley, Fresh	1/3 Cup	2/3 Cup	1.0 Cup	1 1/4 Cup	Chopped			
2	Sugar, Granulated Bulk	2.5 Oz	5 Oz	7.5 Oz	10 Oz				
	Salt, lodized	1 1/2 tsp	1 Tbsp	1 Tbsp 2 tsp	2 Tbsp				
	Pepper, Black Ground	1.0 tsp	2.0 tsp	2 3/4 tsp	1 Tbsp 1 tsp				
	Dill, Fresh	1 Tbsp 1 tsp	2 Tbsp 2 tsp	1/4 Cup	1/3 Cup				





Broccoli Slaw f/Broc Slaw Mix (Broccoli Slaw)

	INGREDIENTS	SERVINGS 25	SERVINGS 50	SERVINGS 75	SERVINGS 100	INGREDIENT PREP	PREPARATION STEP
	Mustard, Powder	2.0 tsp	1 Tbsp 1 tsp	1 Tbsp 3 tsp	2 Tbsp 2 tsp		
3							CCP Maintain <40F/4C; discard unused product.

Melon Cantaloupe Cubes f/Fresh (Fresh Cantaloupe)



COOK METHOD	SERVING SIZE	ALLERGENS	
Chill	1 Cup	None	

NUTRIENTS PER SERVING									
CALORIES	CARBOHYDRATES	PROTEIN	TOTAL FAT	CALCIUM	SODIUM				
50 kcal	13 g	2 g	0 g	20 mg	25 mg				

	INGREDIENTS	SERVINGS 25	SERVINGS 50	SERVINGS 75	SERVINGS 100	PREPARATION STEP
1	Melon, Cantaloupe Fresh	8 lb 10 Oz	17 lb 3 Oz	25 lb 13 Oz	34 lb 6 Oz	WASH HANDS before beginning preparation & SANITIZE surfaces & equipment.
2						Remove peel. Remove seeds in center. Cut into 1/2" cubes.
3		_				CCP Maintain <40F/4C; discard unused product.



SERVING SIZE	ALLERGENS		
8 fl. oz	□Contains: AllergenMilk		

NUTRIENTS PER SERVING									
CALORIES	CARBOHYDRATES	PROTEIN	TOTAL FAT	CALCIUM	SODIUM				
100 kcal	13 g	9 g	2.5 g	350 mg	110 mg				

	INGREDIENTS	SERVINGS 25	SERVINGS 50	SERVINGS 75	SERVINGS 100	PREPARATION STEP
1						WASH HANDS before beginning preparation & SANITIZE surfaces & equipment.
2						Portion according to serving size.
3						CCP Maintain <40F/4C.
4						Discard unused product.

Potato Baby Roasted Seasoned RTC (Seasoned Roasted Baby Potakota





COOK-END TEMP	SERVING SIZE	ALLERGENS
165 °F	1/2 Cup	□Contains: Potatoes, Garlic, AllergenSulphites, Onion

NUTRIENTS PER SERVING									
CALORIES	CALORIES CARBOHYDRATES PROTEIN TOTAL FAT CALCIUM SODIUM								
60 kcal	15 g	2 g	0 g	10 mg	160 mg				

	INGREDIENTS	SERVINGS 25	SERVINGS 50	SERVINGS 75	SERVINGS 100	PREPARATION STEP
1						WASH HANDS before beginning preparation & SANITIZE surfaces & equipment.
2						Oven: Bake at 375F for 15 minutes in a single layer on a greased sheet pan.
3						Deep Fry: Fry at 345F for 9.5 minutes, shaking basket after 1 minute. Remove from fryer and let stand for 3 minutes.
4						Microwave: Microwave 1/2 bag on high for 10 minutes, covered, stirring halfway through cook time. Let stand for 1 minute.
5						CCP Cook to internal temp of 165F/74C held for 15 sec.
6						Portion according to serving size.
7						CCP Maintain: Product held at >135F/57C Temperature should be taken every 2 hours during holding. *Maintaining at the proper temperature will present no food safety issue; long hot holding times can affect food quality.

Potato Baby Roasted Seasoned RTC (Seasoned Roasted Baby Po Dakota







INGREDIENTS	SERVINGS 25	SERVINGS 50	SERVINGS 75	SERVINGS 100	PREPARATION STEP
8					Discard unused product.

Artichoke Salad w/Vinaigrette (Artichoke Salad)



SERVING SIZE	ALLERGENS
1/2 Cup	□Contains: Onion, Tomato, Garlic, AllergenSulphites, Mushroom

NUTRIENTS PER SERVING									
CALORIES	CARBOHYDRATES	PROTEIN	TOTAL FAT	CALCIUM	SODIUM				
170 kcal	9 g	3 g	15 g	20 mg	210 mg				

	INGREDIENTS	SERVINGS 25	SERVINGS 50	SERVINGS 75	SERVINGS 100	INGREDIENT PREP	PREPARATION STEP
1	Mushrooms, Fresh	2 lb	4 lb	6 lb	8 lb	Quartered	WASH HANDS before beginning preparation. SANITIZE surfaces & equipment. Brush mushrooms free from any dirt. Steam mushrooms. Chill at <40F.
2	Sauce Vinaigrette	2 Cup	1 Qt	1 1/2 Qt	2 Qt		Combine vegetables.
	Tomato, Fresh	2 lb	4 lb	6 lb	8 lb	Cubed	Pour vinaigrette over vegetables. Mix lightly to distribute evenly.
3	Onion, Yellow	1 lb	2 lb	3 lb	4 lb	Diced	
	Artichoke, Hearts Cnd	2 lb	4 lb	6 lb	8 lb		
4							CCP Maintain <40F/4C.

Sauce Vinaigrette (Vinaigrette)





SERVING SIZE	ALLERGENS
1 fl. oz	□Contains: AllergenSulphites, Garlic

NUTRIENTS PER SERVING								
CALORIES	CARBOHYDRATES	PROTEIN	TOTAL FAT	CALCIUM	SODIUM			
210 kcal	0 g	0 g	23 g	0 mg	290 mg			

	INGREDIENTS	SERVINGS 25	SERVINGS 50	SERVINGS 75	SERVINGS 100	INGREDIENT PREP	PREPARATION STEP
1							WASH HANDS before beginning preparation & SANITIZE surfaces & equipment.
	Vinegar, White	1 Cup	2 Cup	3 Cup	1 Qt		Combine Vinegar and Seasoning in mixer bowl.
	Salt, lodized	1 Tbsp	2 Tbsp	3 Tbsp	1/4 Cup		
2	Pepper, White	1 tsp	2 tsp	1 Tbsp	1 Tbsp 1 tsp		
	Pepper, Cayenne	1 tsp	2 tsp	1 Tbsp	1 Tbsp 1 tsp		
3	Oil, Vegetable	1 1/4 Cup	2 1/2 Cup	3 3/4 Cup	1 1/4 Qt		Combine Oils. Slowly add to Vinegar mixture. Mix on low speed until Oil is blended in.
3	Oil, Vegetable	1 1/3 Cup	2 3/4 Cup	1.0 Qt	1 1/2 Qt		Dienaea III.
4	Parsley, Dried	1 Tbsp 1 tsp	2 Tbsp 2 tsp	3 Tbsp 2 tsp	1/3 Cup		Add Herbs to Vinaigrette. *Chill <40F. Stir before using.
4	Garlic, Whole Fresh	1 Tbsp 2 tsp	3 Tbsp	1/4 Cup	1/3 Cup	Minced	

Sauce Vinaigrette (Vinaigrette)



	INGREDIENTS	SERVINGS 25	SERVINGS 50	SERVINGS 75	SERVINGS 100	INGREDIENT PREP	PREPARATION STEP
	Chives, Dry	1 Tbsp 1 tsp	2 Tbsp 2 tsp	3 Tbsp 2 tsp	1/3 Cup		
5							CCP Maintain <40F/4C; discard unused product.
6							NOTES: Fresh Herbs may be substituted for dry. 1 Tbsp fresh = 1 tsp dry.

Banana Whole Fresh (Banana)





SB6	SERVING SIZE ALLERGENS
1 each	□Contains: Bananas

NUTRIENTS PER SERVING									
CALORIES	CARBOHYDRATES	PROTEIN	TOTAL FAT	CALCIUM	SODIUM				
100 kcal	26 g	2 g	0 g	10 mg	5 mg				

INGREDIENTS	SERVINGS 25	SERVINGS 50	SERVINGS 75	SERVINGS 100	PREPARATION STEP
1					WASH HANDS before beginning preparation & SANITIZE surfaces & equipment.
2					Portion according to serving size.
3					Discard unused product.

Dakota Be Legendary. Health & Human Services



Banana Whole Fresh (Banana)

Milk 1% 8 flz PC (1% Milk)



SERVING SIZE	ALLERGENS		
8 fl. oz	□Contains: AllergenMilk		

NUTRIENTS PER SERVING									
CALORIES	CARBOHYDRATES	PROTEIN	TOTAL FAT	CALCIUM	SODIUM				
100 kcal	13 g	9 g	2.5 g	350 mg	110 mg				

	INGREDIENTS	SERVINGS 25	SERVINGS 50	SERVINGS 75	SERVINGS 100	PREPARATION STEP
1						WASH HANDS before beginning preparation & SANITIZE surfaces & equipment.
2						Portion according to serving size.
3						CCP Maintain <40F/4C.
4						Discard unused product.

Soup Broccoli Cheese Hmd (Broccoli Cheese Soup)





COOK TIME	COOK METHOD	SERVING SIZE	ALLERGENS
30 Min	Simmer	6 fl. oz	□Contains: Broccoli, Onion, AllergenSoy, Corn, Garlic, AllergenMilk, AllergenWheat, Chicken

	NUTRIENTS PER SERVING									
CALORIES	CARBOHYDRATES	PROTEIN	TOTAL FAT	CALCIUM	SODIUM					
150 kcal	11 g	8 g	9 g	225 mg	170 mg					

	INGREDIENTS	SERVINGS 25	SERVINGS 50	SERVINGS 75	SERVINGS 100	INGREDIENT PREP	PREPARATION STEP		
1							WASH HANDS before beginning preparation & SANITIZE surfaces & equipment.		
2	Margarine, Solids	3.5 Oz	6.5 Oz	10 Oz	13 Oz		In a stock pot or kettle melt margarine. Add onions and saute until tender.		
	Onion, Yellow	1/2 Cup	1 Cup	1 1/2 Cup	2 Cup	Diced			
	Flour, All Purpose	1 Cup	2 Cup	3 Cup	1 Qt		Add flour and pepper. Stir until blended. Cook 5 min stirring often. Add chicken base. Blend in milk and water stirring constantly. Reduce heat and cook until thickened, stirring often.		
	Pepper, Black Ground	1/2 tsp	1 tsp	1 1/2 tsp	2 tsp				
3	Base, Chicken Paste LS G-F	1 Tbsp 2 tsp	3 Tbsp	1/4 Cup	1/3 Cup				
	Milk, 2% Bulk	2 Qt	1 Gal	1 Gal 3 Cup	2 Gal				
	Water, Tap	1 Qt	2 Qt	3 Qt	1 Gal				

Soup Broccoli Cheese Hmd (Broccoli Cheese Soup)



	INGREDIENTS	SERVINGS 25	SERVINGS 50	SERVINGS 75	SERVINGS 100	INGREDIENT PREP	PREPARATION STEP
4	Cheese, Cheddar Shredded	12 Oz	1 lb 8 Oz	2 lb 4 Oz	3 lb		Blend in cheese to soup mixture.
5	Broccoli, Florets Frz	1 lb 8 Oz	3 lb	4 lb 8 Oz	6 lb		Steam broccoli to tender crisp. Add to soup mixture. Let simmer on low heat for 30 min.
6							CCP Maintain: Product held at >135F/57C Temperature should be taken every 2 hours during holding. *Maintaining at the proper temperature will present no food safety issue; long hot holding times can affect food quality.
7							CCP Cool: Product must reach 135F/57C to 70F/21C within 2 hrs and 70F/21C to 40F/4C within 4 hrs.
8							CCP Reheat: To internal temperature of 165F/74C held for at least 15 seconds.

Coleslaw f/Shredded Mix & Dressing (Coleslaw)



COOK TEMP	COOK METHOD	SERVING SIZE	ALLERGENS
0.0 °F	Chill	1/2 Cup	□Contains: AllergenEggs, AllergenMilk, Cabbage

	NUTRIENTS PER SERVING									
CALORIES	CARBOHYDRATES	PROTEIN	TOTAL FAT	CALCIUM	SODIUM					
100 kcal	8 g	1 g	7 g	30 mg	190 mg					

	INGREDIENTS	SERVINGS 25	SERVINGS 50	SERVINGS 75	SERVINGS 100	PREPARATION STEP
4	Cabbage, Green Shredded Mix	3 lb 2 Oz			12 lb 8 Oz	WASH HANDS before beginning preparation. SANITIZE surfaces & equipment. Pour Coleslaw mix into large mixing bowl. *Maintain <40F.
	Dressing, Coleslaw Bulk	2 Cup	1 Qt	1 1/2 Qt	2 Qt	Pour Colesian filix litto large mixing boni. Maintain <40F.
2						Combine Dressing Mix and mix lightly.
3						CCP Keep chilled at 40F.

Cottage Cheese w/Fruit (Cottage Cheese & Fruit)



СООК ТЕМР	COOK METHOD	SERVING SIZE	ALLERGENS
0.0 °F	Chill	1 each	□Contains: AllergenMilk, Cherry, Strawberry

	NUTRIENTS PER SERVING									
CALORIES	CARBOHYDRATES	PROTEIN	TOTAL FAT	CALCIUM	SODIUM					
170 kcal	25 g	15 g	3 g	175 mg	390 mg					

	INGREDIENTS	SERVINGS 25	SERVINGS 50	SERVINGS 75	SERVINGS 100	INGREDIENT PREP	PREPARATION STEP
	WASH HANDS before beginning preparation. SANITIZE surfaces & equipment. Place 1 Lettuce Leaf on each plate. Top with 1/2 cup of Cheese. Arrange Fruits around						
	Cottage Cheese, 2% Fat	3 1/8 Qt	1 Gal 4 Cup	2 Gal 2 Cup	3 Gal 1 Cup		Cheese. Cover and chill <40F.
1	Melon, Cantaloupe Fresh	6.25 each	12.5 each	18.75 each	25 each	ch Peeled & Sliced	
	Strawberries, Fresh	2 lb 8 Oz	5 lb	7 lb 8 Oz	10 lb	Hulled & Sliced	
	Cherries, Maraschino	1/3 Cup	3/4 Cup	1 1/8 Cup	1 1/2 Cup		
2							CCP - Maintain <40F.

Muffin Banana Bran f/Bran Mix (Banana Bran Muffin)



COOK TIME	COOK TEMP	COOK METHOD	SERVING SIZE	ALLERGENS
20 Min	400.0 °F	Bake	1 each	□Contains: AllergenEggs, AllergenWheat, Bran, Bananas, AllergenSoy

		NUTRIENTS PER SERV	ING		
CALORIES	CARBOHYDRATES	PROTEIN	TOTAL FAT	CALCIUM	SODIUM
100 kcal	19 g	2 g	3 g	20 mg	170 mg

	INGREDIENTS	SERVINGS 25	SERVINGS 50	SERVINGS 75	SERVINGS 100	INGREDIENT PREP	PREPARATION STEP
1							WASH HANDS before beginning preparation & SANITIZE surfaces & equipment.
	Muffin Mix, Bran	1 lb 12 Oz	3 lb 7 Oz	5 lb 3 Oz	6 lb 14 Oz		Prepare muffin mix according to package directions. Fold in sliced bananas.
2	Water, Tap	1 1/3 Cup	2 3/4 Cup	1.0 Qt	1 1/2 Qt		
	Banana Whole Fresh	1 2/3 Cup	3 1/3 Cup	1 1/4 Qt	1 3/4 Qt	Sliced	
3							Place #16 scoop prepared dough in muffin pan(s) to bake. Bake at 400F/204C for 20-25 min, or until golden brown, or bake per manufacturer's instructions.
4							Remove muffins from pan(s) as soon as baked.
5							CCP Cool: Product must reach 135F/57C to 70F/21C within 2 hrs and 70F/21C to 40F/4C within 4 hrs.

Banana Whole Fresh (Banana)

SERVING SIZE	ALLERGENS
1 each	□Contains: Bananas

NUTRIENTS PER SERVING							
CALORIES	CARBOHYDRATES	PROTEIN	TOTAL FAT	CALCIUM	SODIUM		
100 kcal	26 g	2 g	0 g	10 mg	5 mg		

INGREDIENTS	SERVINGS 25	SERVINGS 50	SERVINGS 75	SERVINGS 100	PREPARATION STEP
1					WASH HANDS before beginning preparation & SANITIZE surfaces & equipment.
2					Portion according to serving size.
3					Discard unused product.

Banana Whole Fresh (Banana)	Dakota Be Legendary.	Health & Human Services	dietary

Dressing Italian LoCal PC (LoCal Italian Dressing)



SERVING SIZE	ALLERGENS
1 each	None

NUTRIENTS PER SERVING						
CALORIES	CARBOHYDRATES	PROTEIN	TOTAL FAT	CALCIUM	SODIUM	
15 kcal	2 g	0 g	1 g	0 mg	135 mg	

	INGREDIENTS	SERVINGS 25	SERVINGS 50	SERVINGS 75	SERVINGS 100	PREPARATION STEP
1						WASH HANDS before beginning preparation & SANITIZE surfaces & equipment.
2						Portion according to serving size.
3						Discard unused product.

Milk 1% 8 flz PC (1% Milk)



SERVING SIZE	ALLERGENS		
8 fl. oz	□Contains: AllergenMilk		

		NUTRIENTS PER SERVI	ING		
CALORIES	CARBOHYDRATES	PROTEIN	TOTAL FAT	CALCIUM	SODIUM
100 kcal	13 g	9 g	2.5 g	350 mg	110 mg

	INGREDIENTS	SERVINGS 25	SERVINGS 50	SERVINGS 75	SERVINGS 100	PREPARATION STEP
1						WASH HANDS before beginning preparation & SANITIZE surfaces & equipment.
2						Portion according to serving size.
3						CCP Maintain <40F/4C.
4						Discard unused product.

Artichoke Salad w/Vinaigrette (Artichoke Salad)



SERVING SIZE	ALLERGENS
1/2 Cup	□Contains: Onion, Tomato, Garlic, AllergenSulphites, Mushroom

		NUTRIENTS PER SERV	ING		
CALORIES	CARBOHYDRATES	PROTEIN	TOTAL FAT	CALCIUM	SODIUM
170 kcal	9 g	3 g	15 g	20 mg	210 mg

	INGREDIENTS	SERVINGS 25	SERVINGS 50	SERVINGS 75	SERVINGS 100	INGREDIENT PREP	PREPARATION STEP
1	Mushrooms, Fresh	2 lb	4 lb	6 lb	8 lb	Quartered	WASH HANDS before beginning preparation. SANITIZE surfaces & equipment. Brush mushrooms free from any dirt. Steam mushrooms. Chill at <40F.
2	Sauce Vinaigrette	2 Cup	1 Qt	1 1/2 Qt	2 Qt		Combine vegetables.
	Tomato, Fresh	2 lb	4 lb	6 lb	8 lb	Cubed	Pour vinaigrette over vegetables. Mix lightly to distribute evenly.
3	Onion, Yellow	1 lb	2 lb	3 lb	4 lb	Diced	
	Artichoke, Hearts Cnd	2 lb	4 lb	6 lb	8 lb		
4							CCP Maintain <40F/4C.

Sauce Vinaigrette (Vinaigrette)





SERVING SIZE	ALLERGENS
1 fl. oz	□Contains: AllergenSulphites, Garlic

		NUTRIENTS PER SERVI	NG		
CALORIES	CARBOHYDRATES	PROTEIN	TOTAL FAT	CALCIUM	SODIUM
210 kcal	0 g	0 g	23 g	0 mg	290 mg

	INGREDIENTS	SERVINGS 25	SERVINGS 50	SERVINGS 75	SERVINGS 100	INGREDIENT PREP	PREPARATION STEP
1							WASH HANDS before beginning preparation & SANITIZE surfaces & equipment.
	Vinegar, White	1 Cup	2 Cup	3 Cup	1 Qt		Combine Vinegar and Seasoning in mixer bowl.
	Salt, lodized	1 Tbsp	2 Tbsp	3 Tbsp	1/4 Cup		
2	Pepper, White	1 tsp	2 tsp	1 Tbsp	1 Tbsp 1 tsp		
-	Pepper, Cayenne	1 tsp	2 tsp	1 Tbsp	1 Tbsp 1 tsp		
3	Oil, Vegetable	1 1/4 Cup	2 1/2 Cup	3 3/4 Cup	1 1/4 Qt		Combine Oils. Slowly add to Vinegar mixture. Mix on low speed until Oil is blended in.
3	Oil, Vegetable	1 1/3 Cup	2 3/4 Cup	1.0 Qt	1 1/2 Qt		Dienaea III.
4	Parsley, Dried	1 Tbsp 1 tsp	2 Tbsp 2 tsp	3 Tbsp 2 tsp	1/3 Cup		Add Herbs to Vinaigrette. *Chill <40F. Stir before using.
4	Garlic, Whole Fresh	1 Tbsp 2 tsp	3 Tbsp	1/4 Cup	1/3 Cup	Minced	

Sauce Vinaigrette (Vinaigrette)



	INGREDIENTS	SERVINGS 25	SERVINGS 50	SERVINGS 75	SERVINGS 100	INGREDIENT PREP	PREPARATION STEP
	Chives, Dry	1 Tbsp 1 tsp	2 Tbsp 2 tsp	3 Tbsp 2 tsp	1/3 Cup		
5							CCP Maintain <40F/4C; discard unused product.
6							NOTES: Fresh Herbs may be substituted for dry. 1 Tbsp fresh = 1 tsp dry.





Meatballs Swedish w/Sauce (Swedish Meatballs)

COOK TIME	COOK TEMP	COOK-END TEMP	COOK METHOD	SERVING SIZE	ALLERGENS
60 Min	325.0 °F	160 ° F	Bake	3 each	□Contains: Potatoes, AllergenWheat, Beef, Onion, Garlic, AllergenMilk

		NUTRIENTS PER SERV	NG		
CALORIES	CARBOHYDRATES	PROTEIN	TOTAL FAT	CALCIUM	SODIUM
290 kcal	17 g	18 g	17 g	125 mg	350 mg

	INGREDIENTS	SERVINGS 25	SERVINGS 50	SERVINGS 75	SERVINGS 100	INGREDIENT PREP	PREPARATION STEP
1							WASH HANDS before beginning preparation & SANITIZE surfaces & equipment.
2	Bread White	1 lb	2 lb	3 lb	4 lb		Soak bread in milk for 1 hr.
2	Milk, 2% Bulk	2 Cup	1 Qt	1 1/2 Qt	2 Qt		
	Beef, Ground 80-85/20-15 Raw	6 lb	12 lb	18 lb	24 lb		Combine meat, potatoes, onion and seasonings in mixer bowl. Refrigerate until ready to cook.
3	Potato, Russet/Baking Fresh	8 Oz	1 lb	1 lb 8 Oz	2 lb	Grated Fine	
	Onion, Yellow	1/4 Cup	1/2 Cup	3/4 Cup	1 Cup	Chopped Fine	
	Garlic, Powder	3/4 tsp	1 1/2 tsp	2 1/4 tsp	1 Tbsp		
4							Make Meatballs: Add bread to meat mixture. Mix to blend, do not overmix. Working 1/4 cup at a time, shape meat-bread mixture into balls. Place on baking pan(s) in a single layer. Bake 400F/204C to brown. Transfer to steamtable pans, reserving drippings.

04 May 2023 | 6:12 PM





Meatballs Swedish w/Sauce (Swedish Meatballs)

	INGREDIENTS	SERVINGS 25	SERVINGS 50	SERVINGS 75	SERVINGS 100	INGREDIENT PREP	PREPARATION STEP
	Salt, Iodized	2.0 tsp	1 Tbsp 1 tsp	1 Tbsp 3 tsp	2 Tbsp 2 tsp		Gravy: Whisk flour into meat drippings and blend. Add salt and pepper. Add milk gradually, stirring constantly. Cook until smooth and thickened.
5	Pepper, Black Ground	1 tsp	2 tsp	1 Tbsp	1 Tbsp 1 tsp		
	Flour, All Purpose	3/4 Cup	1 1/2 Cup	2 1/4 Cup	3 Cup	up	
	Milk, 2% Bulk	1 Qt	2 Qt	3 Qt	1 Gal		
6							Pour gravy over meatballs. Bake at 325F/162C, approximately 1 hr.
7							For Ground Meat (Beef, Pork, Veal, Lamb) and Meat Mixtures: Cook to internal temp of 160F/71C held for 3 minutes.
8							CCP Maintain: Product held at >135F/57C Temperature should be taken every 2 hours during holding. *Maintaining at the proper temperature will present no food safety issue; long hot holding times can affect food quality.
9							CCP Cool: Product must reach 135F/57C to 70F/21C within 2 hrs and 70F/21C to 40F/4C within 4 hrs.
10							CCP Reheat: To internal temperature of 165F/74C held for at least 15 seconds.





Rice Brown Pilaf (Brown Rice Pilaf)

COOK TIME	SERVING UTENSIL	SERVING SIZE	ALLERGENS
40 Min	#8 scoop	1 #8 sc.	□Contains: Rice, Onion, Garlic, Chicken, Corn

NUTRIENTS PER SERVING										
CALORIES	CARBOHYDRATES	PROTEIN	TOTAL FAT	CALCIUM	SODIUM					
120 kcal	25 g	3 g	1 g	20 mg	10 mg					

п	INGREDIENTS	SERVINGS 25	SERVINGS 50	SERVINGS 75	SERVINGS 100	INGREDIENT PREP	PREPARATION STEP
R	Rice, Brown Raw	3 1/4 Cup	1 3/4 Qt	2 1/2 Qt	3 1/4 Qt		WASH HANDS before beginning preparation & SANITIZE surfaces &
R	Rice, White Parboiled	3/4 Cup	1 2/3 Cup	2 1/2 Cup	3 1/4 Cup		equipment.
W	Vater, Tap	2 Qt	1 Gal	1 Gal 3 Cup	2 Gal		Place rice in steamtable pans.
	Base, Chicken Paste LS G-F	1 Tbsp 2 tsp	3 Tbsp 1 tsp	1/3 Cup	1/3 Cup		
Р	Pepper, Black Ground	1/8 tsp	1/4 tsp	1/2 tsp	1/2 tsp		
С	Onion, Yellow	2 Tbsp 2 tsp	1/3 Cup	1/2 Cup	2/3 Cup	Chopped	
							Bring chicken base, water, pepper and onions to a boil.





Rice Brown Pilaf (Brown Rice Pilaf)

	INGREDIENTS	SERVINGS 25	SERVINGS 50	SERVINGS 75	SERVINGS 100	INGREDIENT PREP	PREPARATION STEP
4							Add 2.25qt. of hot stock mixture to each pan. Cover with foil or metal lid and bake at 350F/176C for 40 minutes.
5							CCP Maintain: Product held at >135F/57C Temperature should be taken every 2 hours during holding. *Maintaining at the proper temperature will present no food safety issue; long hot holding times can affect food quality.
6							Discard unused product.

Vegetable Mix Riviera f/Frz (Riviera Blend Vegetables)



СООК ТЕМР	COOK METHOD	SERVING SIZE	ALLERGENS	
0.0 °F	Steam	1/2 Cup	□Contains: Carrots, AllergenSoy, AllergenMilk	

NUTRIENTS PER SERVING										
CALORIES	CARBOHYDRATES	PROTEIN	TOTAL FAT	CALCIUM	SODIUM					
50 kcal	5 g	2 g	2 g	30 mg	35 mg					

	INGREDIENTS	SERVINGS 25	SERVINGS 50	SERVINGS 75	SERVINGS 100	PREPARATION STEP
	Vegetable Mix, Riviera Frz	5 lb	10 lb	15 lb	20 lb	WASH HANDS before beginning preparation & SANITIZE surfaces & equipment.
1	Margarine, Solids	1/4 Cup	1/2 Cup	3/4 Cup	1 Cup	
	Parsley, Dried	1 1/2 tsp	1 Tbsp	1 Tbsp 2 tsp	2 Tbsp	
2						Steam or boil Vegetables until tender. Add Seasoning and mix well.
3						CCP Maintain: Product held at >135F/57C Temperature should be taken every 2 hours during holding. *Maintaining at the proper temperature will present no food safety issue; long hot holding times can affect food quality.
4						CCP Cool: Product must reach 135F/57C to 70F/21C within 2 hrs and 70F/21C to 40F/4C within 4 hrs.
5						CCP Reheat: To internal temperature of 165F/74C held for at least 15 seconds.

Apple Scalloped Hmd f/Frz (Scalloped Apples)





COOK METHOD	SERVING SIZE	ALLERGENS				
Cook	1/2 Cup	□Contains: Cinnamon, AllergenMilk, Apples, AllergenSoy				

NUTRIENTS PER SERVING										
CALORIES	CARBOHYDRATES	PROTEIN	TOTAL FAT	CALCIUM	SODIUM					
90 kcal	15 g	0 g	4 g	10 mg	60 mg					

	INGREDIENTS	SERVINGS 25	SERVINGS 50	SERVINGS 75	SERVINGS 100	PREPARATION STEP					
1						WASH HANDS before beginning preparation & SANITIZE surfaces & equipment.					
	Salt, lodized	1/4 tsp	1/2 tsp	3/4 tsp	1 tsp	Combine undrained fruit and seasonings. Cook off 3/4 Liquid and apples until tenser or minimum internal temp of >135F/57C held for 15sec.					
	Cinnamon, Ground	1 1/2 tsp	1 Tbsp	1 Tbsp 2 tsp	2 Tbsp	temp of 21331/37 C field for 13sec.					
2	Margarine, Solids	1/2 Cup	1 Cup	1 1/2 Cup	2 Cup						
	Apple Slices, Frz	3 1/2 Qt	1 Gal 5 Cup	2 Gal 4 Cup	3 Gal 3 Cup						
	Sugar, Granulated Bulk	3/4 Cup	1 1/2 Cup	2 1/4 Cup	3 Cup						
3						CCP Maintain: Product held at >135F/57C Temperature should be taken every 2 hours during holding. *Maintaining at the proper temperature will present no food safety issue; long hot holding times can affect food quality.					

Apple Scalloped Hmd f/Frz (Scalloped Apples)



	INGREDIENTS	SERVINGS 25	SERVINGS 50	SERVINGS 75	SERVINGS 100	PREPARATION STEP
4						Optional: To serve cool, maintain <40F/4C.
5						NOTES: Can add thin slices of lemon. Peaches/pears may be substituted for apples.

Milk 1% 8 flz PC (1% Milk)



SERVING SIZE	ALLERGENS
8 fl. oz	□Contains: AllergenMilk

NUTRIENTS PER SERVING										
CALORIES	CARBOHYDRATES	PROTEIN	TOTAL FAT	CALCIUM	SODIUM					
100 kcal	13 g	9 g	2.5 g	350 mg	110 mg					

	INGREDIENTS	SERVINGS 25	SERVINGS 50	SERVINGS 75	SERVINGS 100	PREPARATION STEP
1						WASH HANDS before beginning preparation & SANITIZE surfaces & equipment.
2						Portion according to serving size.
3						CCP Maintain <40F/4C.
4						Discard unused product.

Liver & Onions (Liver & Onions)





COOK TIME	COOK-END TEMP	COOK-END TEMP COOK METHOD		ALLERGENS			
15 Min	145 °F	Grill	3 Oz	□Contains: Onion, Beef, AllergenWheat, Garlic			

	NUTRIENTS PER SERVING								
CALORIES	CARBOHYDRATES	PROTEIN	TOTAL FAT	CALCIUM	SODIUM				
300 kcal	18 g	27 g	13 g	30 mg	360 mg				

	INGREDIENTS	SERVINGS 25	SERVINGS 50	SERVINGS 75	SERVINGS 100	INGREDIENT PREP	PREPARATION STEP
1							WASH HANDS before beginning preparation & SANITIZE surfaces & equipment.
	Flour, All Purpose	2 Cup	1 Qt	1 1/2 Qt	2 Qt		Mix seasonings with flour.
	Salt, Iodized	1 Tbsp	2 Tbsp	3 Tbsp	1/4 Cup		
2	Pepper, Black Ground	1 Tbsp	2 Tbsp	3 Tbsp	1/4 Cup		
	Garlic, Powder	1 3/4 tsp	1 Tbsp	1 Tbsp 2 tsp	2 Tbsp 1 tsp		
3	Liver, Beef Raw	25 slice	50 slice	75 slice	100 slice		Dredge liver in seasoned flour. Chill until ready to grill.
4	Oil, Vegetable	1 Cup	2 Cup	3 Cup	1 Qt		Oil grill; grill liver slices.
5	Onion, Yellow	3 lb	6 lb	9 lb	12 lb	Sliced Thin	Grill sliced onions until tender. Serve grilled onions over liver.

Liver & Onions (Liver & Onions)



	INGREDIENTS	SERVINGS 25	SERVINGS 50	SERVINGS 75	SERVINGS 100	INGREDIENT PREP	PREPARATION STEP
6							For Fresh Beef, Veal, and Lamb Cuts (Steaks, Roasts, Chops): Cook to internal temp of 145F/63C held for 15 sec.
7							CCP Maintain: Product held at >135F/57C Temperature should be taken every 2 hours during holding. *Maintaining at the proper temperature will present no food safety issue; long hot holding times can affect food quality.
8							Discard unused product.

Potato Mashed f/Inst Granules (Mashed Potatoes)



COOK METHOD	SERVING SIZE	ALLERGENS			
Make	1/2 Cup	□Contains: Potatoes, AllergenMilk, AllergenSoy			

	NUTRIENTS PER SERVING								
CALORIES	CARBOHYDRATES	PROTEIN	TOTAL FAT	CALCIUM	SODIUM				
110 kcal	24 g	3 g	1.5 g	20 mg	125 mg				

	INGREDIENTS	SERVINGS 25	SERVINGS 50	SERVINGS 75	SERVINGS 100	INGREDIENT PREP	PREPARATION STEP
1	Water, Tap	1 3/4 Qt	3 1/2 Qt	1 Gal 2 Cup	1 Gal 5 Cup	Boiled	WASH HANDS before beginning preparation. SANITIZE surfaces & equipment. Heat Water to boil.
2	Potato, Mashed Granules Milk Free	1 lb 8 Oz	3 lb	4 lb 8 Oz	6 lb		Add Potato Flakes. Stir constantly using wire whip.
	Margarine, Solids	1.5 Oz	2.5 Oz	4 Oz	5 Oz		Add Seasonings.
3	Salt, lodized	1 tsp	2 tsp	1 Tbsp	1 Tbsp 1 tsp		
4							CCP Maintain >140F for only 4 hrs.
5							.CCP Cool: Product must reach 140F to 70F within 2 hrs and 70F to 40F within 4 hrs.
6							CCP Reheat: To internal temp of 165F held 15 sec within 1 hr - one time only.

Greens Mixed/Veg Base f/Frz (Steamed Buttered Greens)





COOK METHOD	SERVING SIZE	ALLERGENS
Steam	1/2 Cup	□Contains: AllergenSoy, Celery, Garlic, Onion, Tomato, AllergenMilk, Carrots, Corn

	NUTRIENTS PER SERVING								
CALORIES	CARBOHYDRATES	PROTEIN	TOTAL FAT	CALCIUM	SODIUM				
40 kcal	4 g	3 g	2 g	125 mg	35 mg				

	INGREDIENTS	SERVINGS 25	SERVINGS 50	SERVINGS 75	SERVINGS 100	PREPARATION STEP
1						WASH HANDS before beginning preparation & SANITIZE surfaces & equipment.
2	Greens, Mustard Frz	2 lb 8 Oz	5 lb	7 lb 8 Oz	10 lb	Steam Vegetables until tender.
2	Greens, Turnip Frz	2 lb 8 Oz	5 lb	7 lb 8 Oz	10 lb	
	Margarine, Solids	1/4 Cup	1/2 Cup	3/4 Cup	1 Cup	Add Margarine and Seasonings.
3	Base, Vegetable Paste LS G-F	1 1/2 tsp	1 Tbsp	1 Tbsp 2 tsp	2 Tbsp	
4						CCP Maintain: Product held at >135F/57C Temperature should be taken every 2 hours during holding. *Maintaining at the proper temperature will present no food safety issue; long hot holding times can affect food quality.
5						CCP Cool: Product must reach 135F/57C to 70F/21C within 2 hrs and 70F/21C to 40F/4C within 4 hrs.
6						CCP Reheat: To internal temperature of 165F/74C held for at least 15 seconds.

Banana Whole Fresh (Banana)

SERVING SIZE	ALLERGENS
1 each	□Contains: Bananas

NUTRIENTS PER SERVING						
CALORIES	CARBOHYDRATES	PROTEIN	TOTAL FAT	CALCIUM	SODIUM	
100 kcal	26 g	2 g	0 g	10 mg	5 mg	

INGREDIENTS	SERVINGS 25	SERVINGS 50	SERVINGS 75	SERVINGS 100	PREPARATION STEP
1					WASH HANDS before beginning preparation & SANITIZE surfaces & equipment.
2					Portion according to serving size.
3					Discard unused product.

Banana Whole Fresh (Banana)	Dakota Be Legendary.	Health & Human Services	dietary



SERVING SIZE	ALLERGENS				
8 fl. oz	□Contains: AllergenMilk				

NUTRIENTS PER SERVING									
CALORIES	CARBOHYDRATES	PROTEIN	TOTAL FAT	CALCIUM	SODIUM				
100 kcal	13 g	9 g	2.5 g	350 mg	110 mg				

	INGREDIENTS	SERVINGS 25	SERVINGS 50	SERVINGS 75	SERVINGS 100	PREPARATION STEP
1						WASH HANDS before beginning preparation & SANITIZE surfaces & equipment.
2						Portion according to serving size.
3						CCP Maintain <40F/4C.
4						Discard unused product.

Berries Mixed Fresh w/Whip Topping (Fresh Berries w/Whip Top) Dakota | Health & Human Services







SERVING SIZE	ALLERGENS
1 Cup	□Contains: Strawberry, AllergenSoy, Blueberry, Raspberry

NUTRIENTS PER SERVING									
CALORIES	CARBOHYDRATES	PROTEIN	TOTAL FAT	CALCIUM	SODIUM				
80 kcal	14 g	2 g	3.5 g	20 mg	10 mg				

	INGREDIENTS	SERVINGS 25	SERVINGS 50	SERVINGS 75	SERVINGS 100	PREPARATION STEP
1	Blueberries, Fresh	1 lb 14 Oz	3 lb 12 Oz	5 lb 10 Oz	7 lb 8 Oz	WASH HANDS before beginning preparation & SANITIZE surfaces & equipment.
2	Strawberries, Fresh	1 lb 14 Oz	3 lb 12 Oz	5 lb 10 Oz	7 lb 8 Oz	WASH ALL PRODUCE under cool, running water. Drain well. Wash blueberries the day of service. Do not prep in advance.
3	Raspberries, Red Fresh	1 lb 14 Oz	3 lb 12 Oz	5 lb 10 Oz	7 lb 8 Oz	Remove tops and hulls from strawberries and cut into quarters.
3	Topping, Whip Non-Dairy Bag Frz	12 Oz	1 lb 8 Oz	2 lb 3 Oz	2 lb 15 Oz	
4						Mix all berries together and portion into 4z tulip cups and top with a dollop of whipped cream on top.
5						CCP Maintain <40F/4C; discard unused product.

Chicken Salad Stuffed Tomato (Chicken Salad Stuffed Tomato)





COOK METHOD	SERVING SIZE	ALLERGENS
Chill	12 Oz	□Contains: Tomato, Cucumber, AllergenSulphites, Carrots, Lemon, Chicken, AllergenEggs, Celery, AllergenWheat, AllergenMilk, Citrus, AllergenSoy

NUTRIENTS PER SERVING									
CALORIES	CARBOHYDRATES	PROTEIN	TOTAL FAT	CALCIUM	SODIUM				
290 kcal	11 g	21 g	19 g	75 mg	210 mg				

	INGREDIENTS	SERVINGS 25	SERVINGS 50	SERVINGS 75	SERVINGS 100	INGREDIENT PREP	PREPARATION STEP
1	Tomato, Fresh	25 each	50 each	75 each	100 each		WASH HANDS before beginning preparation & SANITIZE surfaces & equipment. Prepare Chicken Salad per separate recipe.
	Lettuce, Green Leaf	1 lb 8 Oz	3 lb	4 lb 8 Oz	6 lb	Trimmed	Cut tomatoes into 8 wedges 3/4 of the way through from the core end leaving the bottom of the tomato intact. Gently open the wedges of the tomato to allow for the salad to be stuffed inside.
2	Cucumber, Fresh	1 lb 10 Oz	3 lb 4 Oz	4 lb 14 Oz	6 lb 8 Oz	Sliced 1/4" Halved	mside.
	Carrot, Baby Whole Fresh	1 lb 12 Oz	3 lb 8 Oz	5 lb 4 Oz	7 lb		
3	Chicken Salad w/Egg & Celery	6 lb 4 Oz	12 lb 8 Oz	18 lb 12 Oz	25 lb		Arrange 1-2 lettuce leaves on plate as a base. Place a tomato in the center of the plate. Place 1 #8 scoop of Chicken Salad in center of tomato. Garnish with 1.5 oz. of carrots & 1.5 oz. of cucumber.
4							CCP Maintain <40F/4C.

Chicken Salad w/Egg & Celery (Chicken Salad)



COOK TEMP	COOK METHOD	SERVING SIZE	ALLERGENS
0.0 °F	Chill	1/2 Cup	□Contains: AllergenSulphites, Lemon, AllergenEggs, Celery, AllergenSoy, Chicken, Citrus, Tomato

NUTRIENTS PER SERVING										
CALORIES	CARBOHYDRATES	PROTEIN	TOTAL FAT	CALCIUM	SODIUM					
190 kcal	2 g	15 g	14 g	20 mg	135 mg					

	INGREDIENTS	SERVINGS 25	SERVINGS 50	SERVINGS 75	SERVINGS 100	INGREDIENT PREP	PREPARATION STEP
1							WASH HANDS before beginning preparation & SANITIZE surfaces & equipment.
2	Egg Boiled Hard Whole RTS	5.26 each	10.53 each	15.79 each	21.05 each	Diced	Combine all ingredients. Toss well. *Chill in refrigerator. Maintain Eggs <40F.
	Mayonnaise, Bulk	1 1/4 Cup	2 1/2 Cup	3 3/4 Cup	1 1/4 Qt		
	Chicken, Meat Pulled Ckd	2 lb 9 Oz	5 lb 2 Oz	7 lb 11 Oz	10 lb 4 Oz		CCP Maintain <40F/4C; discard unused product.
	Celery, Fresh	14 Oz	1 lb 12 Oz	2 lb 10 Oz	3 lb 8 Oz	Diced	
3	Dressing, French Bulk	1/3 Cup	2/3 Cup	1 Cup	1 1/3 Cup		
	Pepper, White	1/4 tsp	3/4 tsp	1 tsp	1 1/4 tsp		
	Juice, Lemon RTS	3 tsp	1 Tbsp 2 tsp	2 Tbsp 2 tsp	3 Tbsp 2 tsp		

Bread Banana Whole Grain PC (Whole Grain Banana Bread)





SERVING SIZE

ALLERGENS

1 each

Contains: AllergenWheat, Bananas, AllergenEggs, AllergenMilk, AllergenSoy

NUTRIENTS PER SERVING						
CALORIES	CARBOHYDRATES	PROTEIN	TOTAL FAT	CALCIUM	SODIUM	
180 kcal	31 g	3 g	6 g	20 mg	180 mg	

	INGREDIENTS	SERVINGS 25	SERVINGS 50	SERVINGS 75	SERVINGS 100	PREPARATION STEP
1						WASH HANDS before beginning preparation & SANITIZE surfaces & equipment.
2						Prepare product as per package instructions.
3						Portion according to serving size.
4						CCP Maintain <40F/4C.
5						Discard unused product.

04 May 2023 | 6:12 PM



SERVING SIZE	ALLERGENS
8 fl. oz	□Contains: AllergenMilk

	NUTRIENTS PER SERVING						
CALORIES	CARBOHYDRATES	PROTEIN	TOTAL FAT	CALCIUM	SODIUM		
100 kcal	13 g	9 g	2.5 g	350 mg	110 mg		

	INGREDIENTS	SERVINGS 25	SERVINGS 50	SERVINGS 75	SERVINGS 100	PREPARATION STEP
1						WASH HANDS before beginning preparation & SANITIZE surfaces & equipment.
2						Portion according to serving size.
3						CCP Maintain <40F/4C.
4						Discard unused product.

Meatloaf No Sauce (Meatloaf)





COOK TIME	COOK TEMP	COOK-END TEMP	соок метнор	SERVING SIZE	ALLERGENS
90 Min	325.0 °F	160 ° F	Bake	3 Oz	□Contains: Beef, Garlic, AllergenEggs, AllergenWheat, AllergenMilk, Onion

		NUTRIENTS PER SERVI	ING		
CALORIES	CARBOHYDRATES	PROTEIN	TOTAL FAT	CALCIUM	SODIUM
240 kcal	5 g	16 g	17 g	75 mg	160 mg

	INGREDIENTS	SERVINGS 25	SERVINGS 50	SERVINGS 75	SERVINGS 100	INGREDIENT PREP	PREPARATION STEP
1							WASH HANDS before beginning preparation & SANITIZE surfaces & equipment.
	Onion, Yellow	1/4 Cup	1/2 Cup	3/4 Cup	1 Cup	Chopped Fine	Combine ingredients and mix on low speed until blended. Do not over mix.
	Bread White	6 slice	12 slice	18 slice	24 slice	Day-Old Cubes	HIIA.
	Beef, Ground 80-85/20-15 Raw	6 lb	12 lb	18 lb	24 lb		
2	Egg, Liquid Frz	1 Cup	2 Cup	3 Cup	1 Qt		
_	Milk, 2% Bulk	2 Cup	1 Qt	1 1/2 Qt	2 Qt		
	Salt, lodized	1/2 tsp	1 tsp	1 1/2 tsp	2 tsp		
	Pepper, Black Ground	1 tsp	2 tsp	1 Tbsp	1 Tbsp 1 tsp		
	Garlic, Powder	1 tsp	2 tsp	1 Tbsp	1 Tbsp 1 tsp		

Meatloaf No Sauce (Meatloaf)



	INGREDIENTS	SERVINGS 25	SERVINGS 50	SERVINGS 75	SERVINGS 100	INGREDIENT PREP	PREPARATION STEP
ı	Paprika	1 tsp	2 tsp	1 Tbsp	1 Tbsp 1 tsp		
	Parsley, Dried	1/2 tsp	1 tsp	1 1/2 tsp	2 tsp		
3							Press mixture into loaf pans, or form loaves on 18x26" baking sheet 22" long and 4" wide. Chill until ready to cook.
4							For Ground Meat (Beef, Pork, Veal, Lamb) and Meat Mixtures: Cook to internal temp of 160F/71C held for 3 minutes.
5							Drain fat. Let stand a few minutes before slicing. Portion into 3 oz pieces.
6							CCP Maintain: Product held at >135F/57C Temperature should be taken every 2 hours during holding. *Maintaining at the proper temperature will present no food safety issue; long hot holding times can affect food quality.
7							CCP Cool: Product must reach 135F/57C to 70F/21C within 2 hrs and 70F/21C to 40F/4C within 4 hrs.
8							CCP Reheat: To internal temperature of 165F/74C held for at least 15 seconds.
9							Note: 2 cups frozen egg product = 10 shell eggs.

Potato Mashed f/Inst Granules (Mashed Potatoes)



COOK METHOD	SERVING SIZE	ALLERGENS
Make	1/2 Cup	□Contains: Potatoes, AllergenMilk, AllergenSoy

NUTRIENTS PER SERVING						
CALORIES	CARBOHYDRATES	PROTEIN	TOTAL FAT	CALCIUM	SODIUM	
110 kcal	24 g	3 g	1.5 g	20 mg	125 mg	

	INGREDIENTS	SERVINGS 25	SERVINGS 50	SERVINGS 75	SERVINGS 100	INGREDIENT PREP	PREPARATION STEP
1	Water, Tap	1 3/4 Qt	3 1/2 Qt	1 Gal 2 Cup	1 Gal 5 Cup	Boiled	WASH HANDS before beginning preparation. SANITIZE surfaces & equipment. Heat Water to boil.
2	Potato, Mashed Granules Milk Free	1 lb 8 Oz	3 lb	4 lb 8 Oz	6 lb		Add Potato Flakes. Stir constantly using wire whip.
	Margarine, Solids	1.5 Oz	2.5 Oz	4 Oz	5 Oz		Add Seasonings.
3	Salt, Iodized	1 tsp	2 tsp	1 Tbsp	1 Tbsp 1 tsp		
4							CCP Maintain >140F for only 4 hrs.
5							.CCP Cool: Product must reach 140F to 70F within 2 hrs and 70F to 40F within 4 hrs.
6							CCP Reheat: To internal temp of 165F held 15 sec within 1 hr - one time only.

Spinach & Kale Saute f/Fresh (Sauteed Greens & Garlic)





COOK TIME	COOK METHOD	SERVING SIZE	ALLERGENS
15 Min	Saute	1/2 Cup	□Contains: Garlic, Spinach

NUTRIENTS PER SERVING										
CALORIES	CARBOHYDRATES	PROTEIN	TOTAL FAT	CALCIUM	SODIUM					
40 kcal	5 g	4 g	2 g	175 mg	220 mg					

	INGREDIENTS	SERVINGS 25	SERVINGS 50	SERVINGS 75	SERVINGS 100	INGREDIENT PREP	PREPARATION STEP
1							WASH HANDS before beginning preparation & SANITIZE surfaces & equipment.
	Oil, Vegetable	2 Tbsp	1/4 Cup	1/3 Cup	1/2 Cup	1/2 Cup Saute Garlic, in Oil over me	Saute Garlic, in Oil over medium heat. DO NOT brown.
2	Garlic, Whole Fresh	2 tsp	1 Tbsp 2 tsp	2 Tbsp 1 tsp	3 Tbsp	Minced	
	Spinach, Fresh	4 lb	8 lb	12 lb	16 lb	Chopped	Add Spinach & Kale; saute just until tender. Season with Salt & Pepper.
	Kale, Fresh	2 lb	4 lb	6 lb	8 lb	Chopped	
3	Salt, lodized	1 1/2 tsp	1 Tbsp	1 Tbsp 2 tsp	2 Tbsp		
	Pepper, Black Ground	1 tsp	2 tsp	1 Tbsp	1 Tbsp 1 tsp		

Spinach & Kale Saute f/Fresh (Sauteed Greens & Garlic)



	INGREDIENTS	SERVINGS 25	SERVINGS 50	SERVINGS 75	SERVINGS 100	INGREDIENT PREP	PREPARATION STEP
4							CCP Maintain: Product held at >135F/57C Temperature should be taken every 2 hours during holding. *Maintaining at the proper temperature will present no food safety issue; long hot holding times can affect food quality.
5							CCP Cool: Product must reach 135F/57C to 70F/21C within 2 hrs and 70F/21C to 40F/4C within 4 hrs.
6							CCP Reheat: To internal temperature of 165F/74C held for at least 15 seconds.

Kiwi & Strawberries f/Fresh (Kiwi & Strawberries)



COOK METHOD	SERVING SIZE	ALLERGENS	
Chill	1/2 Cup	□Contains: Strawberry	

NUTRIENTS PER SERVING									
CALORIES	CARBOHYDRATES	PROTEIN	TOTAL FAT	CALCIUM	SODIUM				
40 kcal	10 g	1 g	0 g	30 mg	5 mg				

	INGREDIENTS	SERVINGS 25	SERVINGS 50	SERVINGS 75	SERVINGS 100	PREPARATION STEP
	Kiwi, Medium Fresh	15.63 each	31.25 each	46.88 each	62.5 each	WASH HANDS before beginning preparation. SANITIZE surfaces & equipment. Wash Strawberries and drain. Remove stem. Slice Strawberries. Peel and slice Kiwi. Combine fruit to
1	Strawberries, Fresh	1 1/2 Qt	3 1/8 Qt	1 Gal 1 Cup	1 Gal 4 Cup	serve.
2						CCP - Maintain <40F.

Gravy Brown f/Mix (Brown Gravy)



COOK METHOD	SERVING SIZE	ALLERGENS	
Boil	2 fl. oz	□Contains: AllergenWheat, AllergenSoy, AllergenMilk	

NUTRIENTS PER SERVING									
CALORIES	RIES CARBOHYDRATES PROTEIN TOTAL FAT CALCIUM								
20 kcal	4 g	1 g	0.5 g	10 mg	300 mg				


	INGREDIENTS	SERVINGS 25	SERVINGS 50	SERVINGS 75	SERVINGS 100	PREPARATION STEP
1						WASH HANDS before beginning preparation & SANITIZE surfaces & equipment.
2	Gravy Mix, Brown Dry	5.5 Oz	11 Oz	1 lb 0 Oz	1 lb 6 Oz	Follow package directions for preparation. Heat until product reaches 165F/74C held for 15 sec.
2	Water, Tap	1 1/2 Qt	3 1/8 Qt	1 Gal 1 Cup	1 Gal 4 Cup	
3						CCP Maintain: Product held at >135F/57C Temperature should be taken every 2 hours during holding. *Maintaining at the proper temperature will present no food safety issue; long hot holding times can affect food quality.
4						CCP Cool: Product must reach 135F/57C to 70F/21C within 2 hrs and 70F/21C to 40F/4C within 4 hrs.
5						CCP Reheat: To internal temperature of 165F/74C held for at least 15 seconds.



SERVING SIZE	ALLERGENS			
8 fl. oz	□Contains: AllergenMilk			

NUTRIENTS PER SERVING									
CALORIES	RIES CARBOHYDRATES PROTEIN TOTAL FAT CALCIUM SO								
100 kcal	13 g	9 g	2.5 g	350 mg	110 mg				

	INGREDIENTS	SERVINGS 25	SERVINGS 50	SERVINGS 75	SERVINGS 100	PREPARATION STEP
1						WASH HANDS before beginning preparation & SANITIZE surfaces & equipment.
2						Portion according to serving size.
3						CCP Maintain <40F/4C.
4						Discard unused product.



MEAL PATTERNS

Standard meal patterns have been provided as a guide showing food components, serving sizes and minimum servings per meal needed to meet general nutritional guidelines for Older Americans.

If an adjustment is made to a meal, it is important to make sure all components in the standard meal pattern are served. Appropriate substitutions for food components can be found on the substitution lists.



Standard Breakfast Meal Pattern

Food components	Serving Size	Minimum Servings per meal
Milk, fluid: Low-fat (1%) or fat-free milk, unflavored or flavored	8 fl oz	1 serving
Meat/meat alternates Lean meat, poultry, or fish	1 oz	1 serving
Cheese	1 oz	
Cottage cheese	⅓ cup	
Egg, large	1 each	
Cooked dry beans or peas	1/4 cup	
Peanut butter, soy nut butter, or other nut or seed butters	2 TBSP	
Yogurt or soy yogurt, plain or flavored	4 oz or	
	½ cup	
Fruit (Fresh or packed in juice)	½ c or 1 small piece	1 serving
Grains	1 oz	2 servings
Whole grain rich (WGR) or enriched bread or bread product, e.g., biscuit, roll, or muffin	1 slice bread= 1oz 1 small roll= 1oz	
WGR, enriched or fortified cooked breakfast cereal	½ cup	
WGR, enriched, or fortified ready-to-eat (RTE) breakfast cereal (dry, cold)	1 cup	

Based on USDA Child and Adult Care Food Program 2022





Standard Lunch and Supper Meal Pattern

Food Components	Serving Size	Minimum servings per meal
Milk, fluid: Low-fat (1%) or fat-free milk, unflavored or flavored	8 fl oz	1 serving
Meat/meat alternates Lean meat, poultry, or fish	3 oz	1 serving
Tofu, soy products,	3 oz	
Cheese	2 oz	
Cottage cheese	3/4 cup	
Egg, large	1 each	
Cooked dry beans or peas	3/4 cup	
Peanut butter, soy nut butter, or other nut or seed butters	4 TBSP	
Peanuts, soy nuts, tree nuts, or seeds	1 1/2 oz	
Yogurt or soy yogurt, plain or flavored	8 oz or 1 cup	
Vegetables	½ cup	2 servings
Fruits	½ cup or 1 small piece	1 serving
Grains	1 oz	2 servings
Whole grain rich (WGR) or enriched bread or bread product, e.g., biscuit, roll, or muffin	1 slice bread or 1 small roll	
WGR, pasta or rice	½ cup pasta ½ cup rice	







CARBOHYDRATE CONTENT

An outline of the typical carbohydrate content of meals has been provided as a resource to answer potential participant questions related to the amount of carbohydrate in the meals served. The amount of carbohydrates per serving is based on the typical meal patterns used for menu planning. Participants who are diabetic may ask for this information. The charts provided include food components, serving sizes, and grams of carbohydrate per serving.





Carbohydrate Content Breakfast						
15g= 1 Carbohydrate Exchange						
Food components	Serving Size	Carbohydrates per serving				
Milk: Low-fat (1%) or fat-free milk, unflavored or flavor	8 fl oz	15 g				
Meat/meat alternates						
Lean meat, poultry, or fish	1 oz	None				
Cheese	1 oz					
Cottage cheese	1 oz					
Egg, large	1 each					
Cooked dry beans or peas	N/A					
Peanut butter, soy nut butter, or other nut or seed butters	4 TBSP					
Yogurt or soy yogurt, plain or flavored, unsweetened or sweetened	1 c					
Fruit (Fresh or juice packed)	½ c or 1 small piece	15 g				
Grains	2 oz served each meal	30 g				
Whole grain rich (WGR) or enriched bread or bread product, e.g., biscuit, roll, or muffin	1 slice bread= 1oz 1 small roll= 1oz					
WGR, enriched or fortified cooked breakfast cereal	1/2c cooked cereal = 1oz					
WGR, enriched, or fortified ready-to-eat (RTE) breakfast cereal (dry, cold)	1 c= 1 oz					
Total Per Meal (average)		60 g= 4 Exchanges				






Carbohydrate Content Lunch and Dinner 15g= 1 Carbohydrate Exchange

Food Components	Serving Size	Carbohydrate s per serving	
Milk, fluid: Low-fat (1%) or fat-free milk, unflavored or flavored	8 fl oz	15g	
Meat/meat alternates Lean meat, poultry, or fish	3 oz	None	
Cheese	3 oz		
Cottage cheese	¾ C		
Egg, large	2 each		
Cooked dry beans or peas	½ C		
Peanut butter, soy nut butter, or other nut or seed butters	4 TBSP		
Yogurt or soy yogurt, plain or flavored, unsweetened or sweetened	1 c		
Vegetables	½ C	5g	
Fruits (Fresh or juice packed)	½ c or 1 small piece	15g	
Grains	2 oz served each meal	30g	
WGR or enriched bread or bread product, e.g., biscuit, roll, or muffin	1 slice bread= 1 oz 1 small roll= 1 oz		
WGR, pasta or rice	½ c pasta= 1 oz		
	½ c rice= 1 oz		
Total Per Meal (average)		65g= 4 Exchanges	







MILK ALTERNATIVES

Milk or milk alternatives are required to meet nutritional needs of older adults as outlined in the Dietary Guidelines for Americans 2020-2025 and to meet Dietary Reference Intakes (DRIs). This reference is provided to clarify food items and serving sizes that meet the dairy requirement.





MILK ALTERNATIVES

The daily dairy recommendation for Older Americans is 3 cups of Dairy (or equivalent). Below is a list of 1 cup dairy equivalents. Reduced fat or low-fat choices are recommended.


Fortified soy milk and yogurt with added calcium, vitamin A, and vitamin D are a part of the Dairy Group. This is because their nutritional content is like dairy milk and yogurt.

Other products sold as "milks" but made from plants like almond, rice, coconut, oat, and hemp "milks" may have calcium. But they are not a part of the Dairy Group because their nutrition content is not like dairy milk and fortified soy milk

Amount that Counts as 1 Serving in the Dairy Group MILK Milk, (1%-2%), white and 8oz flavored Milk, (skim), white and flavored 8oz Milk, (whole), white and flavored 80z Buttermilk, low-fat 80z **Evaporated Milk** 40z Soy Milk, Calcium Fortified 8oz Dry Milk, Reconstituted 8oz Lactose Free Milk 80z YOGURT Yogurt, plain, nonfat 8oz Yogurt, plain, low-fat 8oz Yogurt, soy, plain 8oz Yogurt, Greek, plain, low-fat 8oz Yogurt, Greek, plain, nonfat 8oz CHEESE 1 ½ oz Hard cheese (cheddar, mozzarella, swiss, parmesan) Shredded Cheese 1/3 cup Processed Cheese (American) 1 oz Ricotta Cheese ½ cup Cottage Cheese 2 cups OTHER Kefir, plain, low-fat 1 cup







Substitution lists are intended to be used in the case where menu adjustments are needed for specific items based on short term product outages or production changes.





Substitution lists are intended to be used in the case where menu adjustments are needed for specific items based on short term product outages or production changes.

To ensure substitutions are appropriate and meet the nutritional needs of participants served please follow these general guidelines:

- Milk should be low-fat (1%) or fat-free, unflavored is recommended.
- Vegetable servings include fresh, frozen, canned, rehydrated, or pasteurized 100 percent full-strength vegetable juice.
- The sodium content of vegetables can be reduced by serving fresh, frozen or no added salt products.
- A serving of cooked vegetables must be drained.
- Serving a variety of colors of vegetables throughout the week increases the nutritional value of meals served.
- Fruit Juice must be 100% juice to count as a fruit serving.
- Canned fruit is recommended purchased in extra light syrup. Light syrup, water or juice are also acceptable.
- The choice of fruit served should be adjusted based on service delivery style.
 For home delivered meals whole fruits may be preferred over fruits such as apple slices.
- Grain substitutions should be Whole Grain Rich products (whole grains, enriched grains, bran, and germ).
- Low sugar cereals should be used.
- Low sodium, low fat meat choices are recommended.
- Salads should be made with dark green lettuce selections such as romaine, kale, spinach, and spring mix.
- Salad dressing should be reduced calorie.
- Substitutions should be similar cooking methods. For example, substituting chicken for beef in a BBQ recipe is an acceptable substitution. Substituting scalloped potatoes for rosemary potatoes is not an acceptable substitution because the scalloped potatoes are much higher in fat, calories, and sodium.





BREADS AND STARCHES:

1oz serving.

Please note meal pattern requires 2oz per meal to meet requirements.

WG= Whole Grain Rich

Food Item	1oz Serving
Whole Wheat Bread	1 slice
Rye Bread	1 slice
Oatmeal Bread	1 slice
Raisin Bread	1 slice
Pumpernickel Bread	1 slice
WG Bagel	½ each
WG English Muffin	½ each
WG Hot Dog Bun	½ each
WG Hamburger Bun	½ each
WG Pita 6 inch	1 each
WG Tortilla 6 inch	1 each
WG Roll, small	1 each
WG Breadsticks	1 each
Graham Crackers 2-1/2" square	3 each
Animal Crackers	8 each
WG soda crackers	6 each
WG cooked cereal	½ cup
WG cold cereal	1 cup
WG granola	1/4 cup
WG Biscuit 2 1/2 inch	1 each
WG Muffin, small 1oz	1 each
WG Pancake 4 inch	2 each
WG Waffle, 4 1/2 inch	1 each
Cornbread 2 inch	1 each
Granola Bar	1 each
WG Cooked Pasta	½ cup
WG Cooked Rice	½ cup





MEAT AND MEAT ALTERNATES:

Please note lunch meal pattern requires 3oz per meal.

Breakfast pattern requires 1oz per meal to meet requirements.

Food Item	Serving Size
Round Steak	3oz
Sirloin	3oz
Flank Steak	3oz
Beef Tenderloin	3oz
Ground Beef (90 to 95% recommended)	3oz
Chipped Beef	3oz
Pork (tenderloin, roast, chops, cutlets)	3oz
Ground Turkey	3oz
Ground Chicken	3oz
Fresh or Frozen Fish	3oz
Tuna or Salmon (canned in water)	3oz
Crab, Lobster, Scallops, Shrimp, Clams	3oz
Cottage Cheese (reduced sodium recommended)	½ cup
Reduced sodium turkey or chicken sausage	3oz
Reduced sodium bacon or turkey bacon	3oz
Chicken (baked, broiled, roasted without skin)	3oz
Turkey (baked, broiled, roasted without skin)	3oz
Reduced sodium lunchmeat	3oz
Egg substitute	3oz
Egg	3 each
Mozzarella Cheese	3oz
Liver (serve rarely due to high cholesterol item)	3oz
Tofu	4oz
Peanut Butter	4 TBSP





VEGETABLES

Standard Serving Size: ½ cup cooked ½ cup juice 1 cup raw

Food Item	Good Source Vitamin A	Good Source Vitamin C
Asparagus		
Beans (green, wax, Italian)		
Beats		
Broccoli	X	X
Brussels Sprouts		X
Cooked Cabbage		
Carrots	X	
Cauliflower		X
Egg Plant		
Potatoes		
Yams/Sweet Potatoes	X	
Pumpkin	X	X
Red Peppers	X	X
Collard Greens	X	
Mustard Greens	X	
Turnip Greens	X	X
Cooked Mushrooms		
Okra		
Onions		
Pea Pods		
Green Peppers		X
Rutabaga		
Spinach (1/2c cooked, 1c	X	X
raw)		
Summer Squash	X	X
Tomato (One Large)		X
Reduced Sodium Tomato		X
Juice		
Turnip		
Water Chestnuts		
Zucchini (1/2c cooked, 1c		
raw)		
Raw Cabbage		X
Celery		
Cucumber		
Dark Green Lettuce	X	Χ
(Romaine, field greens)	^	^
(Nornalite, field greens)		



Health & Human Services



FRUITS

Canned fruit is recommended to be purchased in juice, or extra light syrup.

Light syrup and water are also acceptable.

Food Item- Fresh, Frozen or Canned	Serving Size	Good Source Vitamin A	Good Source Vitamin C
Apple, Raw, 2-inch diameter	1 each		
Applesauce	½ cup		
Apricots, Raw, Medium	4 each	X	
Apricots, Canned	½ cup or 4 halves	Х	
Banana, 9 inches long	½ each		
Blackberries, Raw	3/4 cup		X
Blueberries, Raw	¾ cup		
Cantaloupe, Cubes	1 cup	Χ	X
Cherries, Large Raw	12 each		
Cherries, Canned	½ cup		
Fruit Cocktail, Canned	½ cup		
Grapefruit, Medium	½ each		X
Grapefruit, Canned	¾ cup		X
Grapes, Small	15 each		
Honeydew Melon, Cubes	1 cup		X
Kiwi, Large	1 each		
Mandarin Oranges	½ cup		
Mango, Small	½ each	Χ	
Nectarine, 1 ½ inch	1 each		X
Orange, 2 ½ inch	1 each		X
Papaya	1 cup		X
Peaches, Raw	1 each or ¾ cup	Χ	
Peaches, Canned	½ cup or 2 halves	Х	
Pear, Raw, small	1 each		
Pear, Canned	½ cup or 2 halves		
Pineapple, Raw	3/4 cup		Х
Pineapple, Canned	½ cup		Х
Plum, Raw 2 inch	2 each		






FRUITS

Fruit juice must be 100% juice to meet requirements.

Food Item- Fresh, Frozen or Canned	Serving Size	Good Source Vitamin A	Good Source Vitamin C
Raspberries, Raw	1 cup		X
Strawberries, Raw Whole	1 cup		X
Tangerine, 2 1/2 in	2 each		X
Watermelon Cubes	1 cup		
Food Item- Juice	Serving Size	Good Source Vitamin A	Good Source Vitamin C
Apple Juice	½ cup		
Apple Cider	½ cup		
Cranberry Juice Cocktail	1/3 cup		
Grapefruit Juice	½ cup		X
Grape Juice	1/3 cup		
Orange Juice	½ cup		X
Pineapple Juice	½ cup		X
Prune Juice	1/3 cup		
Food Item- Dried Fruit	Serving Size	Good Source Vitamin A	Good Source Vitamin C
Apple Rings	4 each		
Apricot, Halves	7 each		
Dates, Medium	10 each		
Figs	10 each		
Prunes, Medium	3 each		
Raisins	2 TBSP		







PRODUCTION GUIDES

Production guides are intended as a resource to help staff cooking and serving to produce and serve foods in portion sizes to meet the menu requirements.





Production Guides

GUIDE TO BAKING PAN YIELDS

PAN SIZE		YIELD	CUT	USED FOR
Full Sheet 18 x 26 x 1		80 - 2 x 2-1/2" pieces	8 x 10	Cakes, bar cookies, oven baking
or Cake Pan	18 x 26 x 2	(5lb. cake mix)		
Half Sheet	18 x 13 x 1	40 - 2 x 2-1/2" pieces	8 x 5	Cakes, bar cookies, oven baking
Baking Pan	13-1/2 x 23 x 2	50 - 2 x 2-1/2" pieces	10 x 5	Cakes, gelatin
Baking Pan	11 x 16 x 2	32 - 2 x 2-1/2" pieces	4 x 8	Cakes, gelatin
Loaf Pan	4 x 5 x 2-1/2	10 - 1/2-inch pieces	10	Baked pureed items, quick breads
Loaf Pan	16 x 5 x 4	10 - 1/2-inch pieces	16	Angel food cake, meatloaf, quick breads
Prepared Entrées	96 oz	16 - 6 oz portions	4 x 4	Prepared entrée items





Production Guides

GUIDE TO PORTION CONTROL EQUIPMENT

SPOODLE SIZE	LADLE SIZE	SCOOP SIZE	APPROX.NO. SERVINGS PER QUART	PART OF CUP	NO. OF OUNCES	COMMON USE
6 oz.	6 oz.	No. 6	6	3/4	6 oz.	Soups, casseroles, creamed dishes
4 oz.	4 oz.	No. 8	8	1/2	4 oz.	Mashed potatoes, vegetables, fruits, dressings, potatoes, starches, pureed meat with bread
N/A	N/A	No. 10	10	2/5	3-1/2 oz.	Sandwich fillings. Pureed egg and toast
3 oz.	N/A	No. 12	12	1/3	3 oz.	Salads
2 oz.	2 oz.	No. 16	16	1/4	2 oz.	Meat balls, drop biscuits, muffins, cupcakes
N/A	N/A	No. 20	20	1/5	1-3/4 oz.	Sauces, cookies, drop biscuits
N/A	N/A	No. 24	24	1/8	1-1/2 oz.	Toppings, cookies, drop biscuits
N/A	1 oz.	No. 30	30	2 Tbs.	1 oz.	Gravy, salad dressings, sauces, cookies, toppings
N/A	N/A	No. 40	40	1 Tbs.	1/2 oz.	Cookies, toppings, salad dressings, cranberry sauce






Production Guides

GUIDE TO CAN SIZES

Can Size (Industry term)	Approximate net weight or fluid measure	Approximate cups per can	Number of portions	Principal products
No. 10	6lb-7 lb. 5 oz	10 10	25	Institutional size for fruits,
NO. 10	6ID-7 ID. 5 02	12 - 13	25	vegetables Institutional size for canned
No. 5 Squat	4 lb-4-1/4 lb.	8	16 - 20	fish, sweet potatoes
				Fruit and vegetable juices,
No. 3 Cyl	46 Fl oz or 51 oz	5-1/4	10 - 12	condensed soups
No. 2-1/2	26 - 30 oz	3-1/2	5 - 7	Fruits, some vegetables
				Juices, fruits, ready-to-serve
No. 2	18 Fl oz or 20 oz	2-1/2	5	soups
				Fruits, vegetables, ready-to-
No. 303	1 lb.	2	4	serve soups
				Some fruits and meat
No. 300	14 - 16 oz	1-3/4	3 - 4	products
No. 1	10-1/2 - 12 oz	1-1/4	2 - 3	Condensed soups
				Ready-to-serve soups, fruits,
8 oz	8 oz	1	2	vegetables







NOTES





Notes:	





Notes:	





Notes:	



